# Your Baby at 2 Months

Child's Name Child's Age Today's Date



Milestones matter! How your child plays, learns, speaks, acts, and moves offers important clues about his or her development. Check the milestones your child has reached by 2 months. Take this with you and talk with your child's doctor at every well-child visit about the milestones your child has reached and what to expect next.

# What Most Babies Do by this Age:

#### Social/Emotional

- □ Begins to smile at people
- Can briefly calm himself (may bring hands to mouth and suck on hand)
- □ Tries to look at parent

#### Language/Communication

- □ Coos, makes gurgling sounds
- □ Turns head toward sounds

### Cognitive (learning, thinking, problem-solving)

- Pays attention to faces
- Begins to follow things with eyes and recognize people at a distance
- ☐ Begins to act bored (cries, fussy) if activity doesn't change

### Movement/Physical Development

- ☐ Can hold head up and begins to push up when lying on tummy
- Makes smoother movements with arms and legs

# You Know Your Child Best.

Act early if you have concerns about the way your child plays, learns, speaks, acts, or moves, or if your child:

- □ Is missing milestones
- Doesn't respond to loud sounds
- Doesn't watch things as they move
- Doesn't smile at people
- Doesn't bring hands to mouth
- ☐ Can't hold head up when pushing up when on tummy

Tell your child's doctor or nurse if you notice any of these signs of possible developmental delay and ask for a developmental screening.

If you or the doctor is still concerned

- 1. Ask for a referral to a specialist and,
- 2. Call your state or territory's early intervention program to find out if your child can get services to help. Learn more and find the number at cdc.gov/FindEl.

For more information, go to cdc.gov/Concerned.

DON'T WAIT.
Acting early can make a real difference!















# Help Your Baby Learn and Grow

You can help your baby learn and grow. Talk, read, sing, and play together every day.

Below are some activities to enjoy with your 2-month-old baby today.



# What You Can Do for Your 2-Month-Old:

<ul> <li>□ Cuddle, talk, and play with your baby during feeding, dressing, and bathing.</li> <li>□ Help your baby learn to calm herself. It's okay for her to suck on her fingers.</li> <li>□ Begin to help your baby get into a routine, such as sleeping at night more than in the day, and have regular schedules.</li> <li>□ Getting in tune with your baby's likes and dislikes can help you feel more comfortable and confident.</li> <li>□ Act excited and smile when your baby makes sounds.</li> <li>□ Copy your baby's sounds sometimes, but also use clear language.</li> <li>□ Pay attention to your baby's different cries so that you learn to know what he wants.</li> <li>□ Talk, read, and sing to your baby play peek-a-boo, too.</li> </ul>		
	dressing, and bathing.  Help your baby learn to calm herself. It's okay for her to suck on her fingers.  Begin to help your baby get into a routine, such as sleeping at night more than in the day, and have regular schedules.  Getting in tune with your baby's likes and dislikes can help you feel more comfortable and confident.  Act excited and smile when your baby makes sounds.  Copy your baby's sounds sometimes, but also use clear language.  Pay attention to your baby's different cries so that you learn to know what he wants.  Talk, read, and sing to your baby play	she can look at herself.  Look at pictures with your baby and talk about them.  Lay your baby on his tummy when he is awake and put toys near him.  Encourage your baby to lift his head by holding toys at eye level in front of him.  Hold a toy or rattle above your baby's head and encourage her to reach for it.  Hold your baby upright with his feet on the floor.

Milestones adapted from CARING FOR YOUR BABY AND YOUNG CHILD: BIRTH TO AGE 5, Fifth Edition, edited by Steven Shelov and Tanya Remer Altmann © 1991, 1993, 1998, 2004, 2009 by the American Academy of Pediatrics and BRIGHT FUTURES: GUIDELINES FOR HEALTH SUPERVISION OF INFANTS, CHILDREN, AND ADOLESCENTS, Third Edition, edited by Joseph Hagan, Jr., Judith S. Shaw, and Paula M. Duncan, 2008, Elk Grove Village, IL: American Academy of Pediatrics.





# Your Baby at 4 Months

Child's Name Child's Age Today's Date



Milestones matter! How your child plays, learns, speaks, acts, and moves offers important clues about his or her development. Check the milestones your child has reached by 4 months. Take this with you and talk with your child's doctor at every well-child visit about the milestones your child has reached and what to expect next.

# What Most Babies Do by this Age:

#### Social/Emotional

- ☐ Smiles spontaneously, especially at people
- ☐ Likes to play with people and might cry when playing stops
- Copies some movements and facial expressions, like smiling or frowning

#### Language/Communication

- Begins to babble
- ☐ Babbles with expression and copies sounds he hears
- ☐ Cries in different ways to show hunger, pain, or being tired

### Cognitive (learning, thinking, problem-solving)

- ☐ Lets you know if she is happy or sad
- Responds to affection
- Reaches for toy with one hand
- Uses hands and eyes together, such as seeing a toy and reaching for it
- ☐ Follows moving things with eyes from side to side
- Watches faces closely
- ☐ Recognizes familiar people and things at a distance

### Movement/Physical Development

- ☐ Holds head steady, unsupported
- Pushes down on legs when feet are on a hard surface
- ☐ May be able to roll over from tummy to back
- ☐ Can hold a toy and shake it and swing at dangling toys
- □ Brings hands to mouth
- ☐ When lying on stomach, pushes up to elbows

# You Know Your Child Best.

Act early if you have concerns about the way your child plays, learns, speaks, acts, or moves, or if your child:

- □ Is missing milestones
- Doesn't watch things as they move
- □ Doesn't smile at people
- Can't hold head steady
- Doesn't coo or make sounds
- Doesn't bring things to mouth
- Doesn't push down with legs when feet are placed on a hard surface
- ☐ Has trouble moving one or both eyes in all directions

Tell your child's doctor or nurse if you notice any of these signs of possible developmental delay and ask for a developmental screening.

If you or the doctor is still concerned

- 1. Ask for a referral to a specialist and,
- Call your state or territory's early intervention program to find out if your child can get services to help. Learn more and find the number at cdc.gov/FindEI.

For more information, go to cdc.gov/Concerned.

DON'T WAIT.
Acting early can make a real difference!





www.cdc.gov/ActEarly 1-800-CDC-INFO (1-800-232-4636)







# Help Your Baby Learn and Grow

every day.



You can help your baby learn and grow. Talk, read, sing, and play together every day. Below are some activities to enjoy with your 4-month-old baby today.

What You Can Do for Your 4-Month-Old:			
<ul> <li>☐ Hold and talk to your baby; smile and be cheerful while you do.</li> <li>☐ Set steady routines for sleeping and feeding.</li> <li>☐ Pay close attention to what your baby likes and doesn't like; you will know how best to meet his needs and what you can do to make your baby happy.</li> <li>☐ Copy your baby's sounds.</li> <li>☐ Act excited and smile when your baby makes sounds.</li> <li>☐ Have quiet play times when you read or sing to your baby.</li> <li>☐ Give age-appropriate toys to play with, such as rattles or colorful pictures.</li> <li>☐ Play games such as peek-a-boo.</li> <li>☐ Provide safe opportunities for your baby to reach for toys and explore his surroundings.</li> </ul>	<ul> <li>Put toys near your baby so that she can reach for them or kick her feet.</li> <li>Put toys or rattles in your baby's hand and help him to hold them.</li> <li>Hold your baby upright with feet on the floor, and sing or talk to your baby as she "stands" with support.</li> </ul>		

Milestones adapted from CARING FOR YOUR BABY AND YOUNG CHILD: BIRTH TO AGE 5, Fifth Edition, edited by Steven Shelov and Tanya Remer Altmann © 1991, 1993, 1998, 2004, 2009 by the American Academy of Pediatrics and BRIGHT FUTURES: GUIDELINES FOR HEALTH SUPERVISION OF INFANTS, CHILDREN, AND ADOLESCENTS, Third Edition, edited by Joseph Hagan, Jr., Judith S. Shaw, and Paula M. Duncan, 2008, Elk Grove Village, IL: American Academy of Pediatrics.





# Your Baby at 6 Months

Child's Name Child's Age Today's Date



Milestones matter! How your child plays, learns, speaks, acts, and moves offers important clues about his or her development. Check the milestones your child has reached by 6 months. Take this with you and talk with your child's doctor at every well-child visit about the milestones your child has reached and what to expect next.

# What Most Babies Do by this Age:

#### Social/Emotional

- Knows familiar faces and begins to know if someone is a stranger
- ☐ Likes to play with others, especially parents
- ☐ Responds to other people's emotions and often seems happy
- □ Likes to look at self in a mirror

#### Language/Communication

- Responds to sounds by making sounds
- ☐ Strings vowels together when babbling ("ah," "eh," "oh") and likes taking turns with parent while making sounds
- Responds to own name
- ☐ Makes sounds to show joy and displeasure
- ☐ Begins to say consonant sounds (jabbering with "m," "b")

### Cognitive (learning, thinking, problem-solving)

- Looks around at things nearby
- Brings things to mouth
- Shows curiosity about things and tries to get things that are out of reach
- Begins to pass things from one hand to the other

### Movement/Physical Development

- Rolls over in both directions (front to back, back to front)
- □ Begins to sit without support
- ☐ When standing, supports weight on legs and might bounce
- Rocks back and forth, sometimes crawling backward before moving forward

# You Know Your Child Best.

Act early if you have concerns about the way your child plays, learns, speaks, acts, or moves, or if your child:

- □ Is missing milestones
- Doesn't try to get things that are in reach
- Shows no affection for caregivers
- Doesn't respond to sounds around him
- ☐ Has difficulty getting things to mouth
- ☐ Doesn't make vowel sounds ("ah", "eh", "oh")
- Doesn't roll over in either direction
- Doesn't laugh or make squealing sounds
- Seems very stiff, with tight muscles
- Seems very floppy, like a rag doll

Tell your child's doctor or nurse if you notice any of these signs of possible developmental delay and ask for a developmental screening.

If you or the doctor is still concerned

- 1. Ask for a referral to a specialist and,
- Call your state or territory's early intervention program to find out if your child can get services to help. Learn more and find the number at cdc.gov/FindEI.

For more information, go to cdc.gov/Concerned.

DON'T WAIT.
Acting early can make a real difference!





www.cdc.gov/ActEarly 1-800-CDC-INFO (1-800-232-4636)







# Help Your Baby Learn and Grow

You can help your baby learn and grow. Talk, read, sing, and play together every day. Below are some activities to enjoy with your 6-month-old baby today.

What You Can Do for Your 6-Month-Old:			
<ul> <li>□ Play on the floor with your baby every day.</li> <li>□ Learn to read your baby's moods. If he's happy, keep doing what you are doing. If he's upset, take a break and comfort your baby.</li> <li>□ Show your baby how to comfort herself when she's upset. She may suck on her fingers to self soothe.</li> <li>□ Use "reciprocal" play—when he smiles, you smile; when he makes sounds, you copy them.</li> <li>□ Repeat your child's sounds and say simple words with those sounds. For example, if your child says "bah," say "bottle" or "book."</li> <li>□ Read books to your child every day. Praise her when she babbles and "reads" too.</li> <li>□ When your baby looks at something, point to it and talk about it.</li> <li>□ When he drops a toy on the floor, pick it up and give it back. This game helps him learn cause and effect.</li> <li>□ Read colorful picture books to your baby.</li> </ul>	<ul> <li>Point out new things to your baby and name them.</li> <li>Show your baby bright pictures in a magazine and name them.</li> <li>Hold your baby up while she sits or support her with pillows. Let her look around and give her toys to look at while she balances.</li> <li>Put your baby on his tummy or back and put toys just out of reach. Encourage him to roll over to reach the toys.</li> </ul>		

Milestones adapted from CARING FOR YOUR BABY AND YOUNG CHILD: BIRTH TO AGE 5, Fifth Edition, edited by Steven Shelov and Tanya Remer Altmann © 1991, 1993, 1998, 2004, 2009 by the American Academy of Pediatrics and BRIGHT FUTURES: GUIDELINES FOR HEALTH SUPERVISION OF INFANTS, CHILDREN, AND ADOLESCENTS, Third Edition, edited by Joseph Hagan, Jr., Judith S. Shaw, and Paula M. Duncan, 2008, Elk Grove Village, IL: American Academy of Pediatrics.





# Your Baby at 9 Months\*

Child's Name Child's Age Today's Date



Milestones matter! How your child plays, learns, speaks, acts, and moves offers important clues about his or her development. Check the milestones your child has reached by 9 months. Take this with you and talk with your child's doctor at every well-child visit about the milestones your child has reached and what to expect next.

# What Most Babies Do by this Age:

#### Social/Emotional

- May be afraid of strangers
- May be clingy with familiar adults
- Has favorite toys

#### Language/Communication

- Understands "no"
- Makes a lot of different sounds like "mamamama" and "bababababa"
- Copies sounds and gestures of others
- Uses fingers to point at things

### Cognitive (learning, thinking, problem-solving)

- Watches the path of something as it falls
- Looks for things he sees you hide
- □ Plays peek-a-boo
- Puts things in her mouth
- Moves things smoothly from one hand to the other
- ☐ Picks up things like cereal o's between thumb and index finger

### Movement/Physical Development

- Stands, holding on
- Can get into sitting position
- ☐ Sits without support
- Pulls to stand
- □ Crawls

# You Know Your Child Best.

Act early if you have concerns about the way your child plays, learns, speaks, acts, or moves, or if your child:

- □ Is missing milestones
- ☐ Doesn't bear weight on legs with support
- Doesn't sit with help
- ☐ Doesn't babble ("mama", "baba", "dada")
- □ Doesn't play any games involving back-and-forth play
- Doesn't respond to own name
- ☐ Doesn't seem to recognize familiar people
- □ Doesn't look where you point
- Doesn't transfer toys from one hand to the other

Tell your child's doctor or nurse if you notice any of these signs of possible developmental delay and ask for a developmental screening.

If you or the doctor is still concerned

- 1. Ask for a referral to a specialist and,
- 2. Call your state or territory's early intervention program to find out if your child can get services to help. Learn more and find the number at cdc.qov/FindEl.

For more information, go to cdc.gov/Concerned.

### **DON'T WAIT.** Acting early can make a real d<u>ifference!</u>



#### It's time for developmental screening!

At 9 months, your child is due for general developmental screening, as recommended for all children by the American Academy of Pediatrics. Ask the doctor about your child's developmental screening.





www.cdc.gov/ActEarly 1-800-CDC-INFO (1-800-232-4636)







# Help Your Baby Learn and Grow



You can help your baby learn and grow. Talk, read, sing, and play together every day. Below are some activities to enjoy with your 9-month-old baby today.

What You Can Do for Your 9-Month-Old:		
<ul> <li>Pay attention to the way he reacts to new situations and people; try to continue to do things that make your baby happy and comfortable.</li> <li>As she moves around more, stay close so she knows that you are near.</li> <li>Continue with routines; they are especially important now.</li> <li>Play games with "my turn, your turn."</li> <li>Say what you think your baby is feeling. For example, say, "You are so sad, let's see if we can make you feel better."</li> <li>Describe what your baby is looking at; for example, "red, round ball."</li> <li>Talk about what your baby wants when he points at something.</li> <li>Copy your baby's sounds and words.</li> <li>Ask for behaviors that you want. For example, instead of saying "don't stand," say "time to sit."</li> </ul>	<ul> <li>Teach cause-and-effect by rolling balls back and forth, pushing toy cars and trucks, and putting blocks in and out of a container.</li> <li>Play peek-a-boo and hide-and-seek.</li> <li>Read and talk to your baby.</li> <li>Provide lots of room for your baby to move and explore in a safe area.</li> <li>Put your baby close to things that she can pull up on safely.</li> </ul>	

Milestones adapted from CARING FOR YOUR BABY AND YOUNG CHILD: BIRTH TO AGE 5, Fifth Edition, edited by Steven Shelov and Tanya Remer Altmann © 1991, 1993, 1998, 2004, 2009 by the American Academy of Pediatrics and BRIGHT FUTURES: GUIDELINES FOR HEALTH SUPERVISION OF INFANTS, CHILDREN, AND ADOLESCENTS, Third Edition, edited by Joseph Hagan, Jr., Judith S. Shaw, and Paula M. Duncan, 2008, Elk Grove Village, IL: American Academy of Pediatrics.





# Your Child at 1 Year

Child's Name Child's Age Today's Date



Milestones matter! How your child plays, learns, speaks, acts, and moves offers important clues about his or her development. Check the milestones your child has reached by age 1. Take this with you and talk with your child's doctor at every well-child visit about the milestones your child has reached and what to expect next.

# What Most Children Do by this Age:

### Social/Emotional

- ☐ Is shy or nervous with strangers
- ☐ Cries when mom or dad leaves
- ☐ Has favorite things and people
- Shows fear in some situations
- Hands you a book when he wants to hear a story
- □ Repeats sounds or actions to get attention
- Puts out arm or leg to help with dressing
- ☐ Plays games such as "peek-a-boo" and "pat-a-cake"

### Language/Communication

- Responds to simple spoken requests
- Uses simple gestures, like shaking head "no" or waving "bye-bye"
- ☐ Makes sounds with changes in tone (sounds more like speech)
- ☐ Says "mama" and "dada" and exclamations like "uh-oh!"
- Tries to say words you say

### Cognitive (learning, thinking, problem-solving)

- $\ \square$  Explores things in different ways, like shaking,
  - banging, throwing
- ☐ Finds hidden things easily
- Looks at the right picture or thing when it's named
- Copies gestures
- ☐ Starts to use things correctly; for example, drinks from a cup, brushes hair
- Bangs two things together
- Puts things in a container, takes things out of a container
- Lets things go without help
- □ Pokes with index (pointer) finger
- ☐ Follows simple directions like "pick up the toy"

### Movement/Physical Development

- ☐ Gets to a sitting position without help
- ☐ Pulls up to stand, walks holding on to furniture ("cruising")
- May take a few steps without holding on
- May stand alone

# You Know Your Child Best.

Act early if you have concerns about the way your child plays, learns, speaks, acts, or moves, or if your child:

- Is missing milestones
- Doesn't crawl
- Can't stand when supported
- ☐ Doesn't search for things that she sees you hide.
- ☐ Doesn't say single words like "mama" or "dada"
- Doesn't learn gestures like waving or shaking head
- Doesn't point to things
- Loses skills he once had

Tell your child's doctor or nurse if you notice any of these signs of possible developmental delay and ask for a developmental screening.

If you or the doctor is still concerned

- 1. Ask for a referral to a specialist and,
- Call your state or territory's early intervention program to find out if your child can get services to help. Learn more and find the number at cdc.gov/FindEl.

For more information, go to cdc.gov/Concerned.

DON'T WAIT

Acting early can make a real difference!



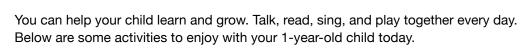


www.cdc.gov/ActEarly 1-800-CDC-INFO (1-800-232-4636)











# What You Can Do for Your 1-Year-Old:

☐ Give your child time to get to know a new caregiver.  Bring a favorite toy, stuffed animal, or blanket to help comfort your child.	when she tries to copy them.  Play with blocks, shape sorters, and other toys that encourage your child to use his hands.
In response to unwanted behaviors, say "no" firmly. Do not yell, spank, or give long explanations. A time out for 30 seconds to 1 minute might help redirect your child.	<ul> <li>Hide small toys and other things and have your child find them.</li> <li>Ask your child to label body parts or things you see</li> </ul>
☐ Give your child lots of hugs, kisses, and praise for good behavior.	while driving in the car.  Sing songs with actions, like "The Itsy Bitsy Spider"
☐ Spend a lot more time encouraging wanted behaviors than punishing unwanted behaviors (4 times as much	and "Wheels on the Bus." Help your child do the actions with you.
encouragement for wanted behaviors as redirection for unwanted behaviors).	Give your child pots and pans or a small musical instrument like a drum or cymbals. Encourage your
☐ Talk to your child about what you're doing. For example, "Mommy is washing your hands with a	<ul><li>child to make noise.</li><li>Provide lots of safe places for your toddler to explore.</li></ul>
washcloth."  Read with your child every day. Have your child turn the pages. Take turns labeling pictures with your child.	(Toddler-proof your home. Lock away products for cleaning, laundry, lawn care, and car care. Use a safety gate and lock doors to the outside and the basement.)
<ul> <li>□ Build on what your child says or tries to say, or what he points to. If he points to a truck and says "t" or "truck," say, "Yes, that's a big, blue truck."</li> </ul>	Give your child push toys like a wagon or "kiddie push car."
☐ Give your child crayons and paper, and let your child draw freely. Show your child how to draw lines up and down and across the page. Praise your child	

Milestones adapted from CARING FOR YOUR BABY AND YOUNG CHILD: BIRTH TO AGE 5, Fifth Edition, edited by Steven Shelov and Tanya Remer Altmann © 1991, 1993, 1998, 2004, 2009 by the American Academy of Pediatrics and BRIGHT FUTURES: GUIDELINES FOR HEALTH SUPERVISION OF INFANTS, CHILDREN, AND ADOLESCENTS, Third Edition, edited by Joseph Hagan, Jr., Judith S. Shaw, and Paula M. Duncan, 2008, Elk Grove Village, IL: American Academy of Pediatrics.





# Your Child at 18 Months (11/2 Yrs)

Child's Name Child's Age **Today's Date** 

Milestones matter! How your child plays, learns, speaks, acts, and moves offers important clues about his or her development. Check the milestones your child has reached by 18 months. Take this with you and talk with your child's doctor at every well-child visit about the milestones your child has reached and what to expect next.

	nat Most Children Do by this Age:
3	Likes to hand things to others as play May have temper tantrums May be afraid of strangers Shows affection to familiar people Plays simple pretend, such as feeding a doll May cling to caregivers in new situations Points to show others something interesting Explores alone but with parent close by
La	nguage/Communication
	Says several single words Says and shakes head "no" Points to show someone what he wants
Co	gnitive (learning, thinking, problem-solving)
	Knows what ordinary things are for; for example, telephone, brush, spoon Points to get the attention of others Shows interest in a doll or stuffed animal by pretending to feed Points to one body part Scribbles on his own Can follow 1-step verbal commands without any gestures; for example, sits when you say "sit down"
Mo	ovement/Physical Development
	Walks alone

### You Know Your Child Best.

Act early if you have concerns about the way your child plays, learns, speaks, acts, or moves, or if your child:

- Is missing milestones
- Doesn't point to show things to others
- Can't walk
- Doesn't know what familiar things are for
- Doesn't copy others
- Doesn't gain new words
- Doesn't have at least 6 words
- Doesn't notice or mind when a caregiver leaves or returns
- Loses skills he once had

Tell your child's doctor or nurse if you notice any of these signs of possible developmental delay and ask for a developmental screening.

If you or the doctor is still concerned

- 1. Ask for a referral to a specialist and,
- 2. Call your state or territory's early intervention program to find out if your child can get services to help. Learn more and find the number at cdc.gov/FindEl.

For more information, go to cdc.gov/Concerned.

# Acting early can make a real difference!



#### It's time for developmental screening!

At 18 months, your child is due for general developmental screening and an autism screening, as recommended for all children by the American Academy of Pediatrics. Ask the doctor about your child's developmental screening.





■ May walk up steps and run

Pulls toys while walking

Can help undress herself

Drinks from a cup Eats with a spoon

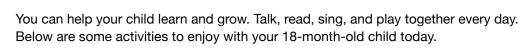
> www.cdc.gov/ActEarly 1-800-CDC-INFO (1-800-232-4636)













# What You Can Do for Your 18-Month-Old:

Provide a safe, loving environment. It's important to be consistent and predictable.	☐ Hide things under blankets and pillows and encourage him to find them.
Praise good behaviors more than you punish bad behaviors (use only very brief time outs).	Play with blocks, balls, puzzles, books, and toys that teach cause and effect and problem solving.
☐ Describe her emotions. For example, say, "You are	☐ Name pictures in books and body parts.
happy when we read this book."	☐ Provide toys that encourage pretend play; for
☐ Encourage pretend play.	example, dolls, play telephones.
☐ Encourage empathy. For example, when he sees a	☐ Provide safe areas for your child to walk and
child who is sad, encourage him to hug or pat the other child.	move around in.
☐ Read books and talk about the pictures using	Provide toys that she can push or pull safely.
simple words.	☐ Provide balls for her to kick, roll, and throw.
Copy your child's words.	☐ Encourage him to drink from his cup and use a
☐ Use words that describe feelings and emotions.	spoon, no matter how messy.
•	□ Blow bubbles and let your child pop them.
☐ Use simple, clear phrases.	
☐ Ask simple questions.	

Milestones adapted from CARING FOR YOUR BABY AND YOUNG CHILD: BIRTH TO AGE 5, Fifth Edition, edited by Steven Shelov and Tanya Remer Altmann © 1991, 1993, 1998, 2004, 2009 by the American Academy of Pediatrics and BRIGHT FUTURES: GUIDELINES FOR HEALTH SUPERVISION OF INFANTS, CHILDREN, AND ADOLESCENTS, Third Edition, edited by Joseph Hagan, Jr., Judith S. Shaw, and Paula M. Duncan, 2008, Elk Grove Village, IL: American Academy of Pediatrics.





# Your Child at 2 Years\*

Child's Name Child's Age **Today's Date** 



acts, and moves offers important clues about his or her ed by age 2. Take this with you and talk with your child's child has reached and what to expect next.

Milestones matter! How your child plays, learns, speaks, a development. Check the milestones your child has reache doctor at every well-child visit about the milestones your child plays, learns, speaks, a development.
What Most Children Do by this Age:
Social/Emotional  ☐ Copies others, especially adults and older children ☐ Gets excited when with other children ☐ Shows more and more independence ☐ Shows defiant behavior (doing what he has been told not to) ☐ Plays mainly beside other children, but is beginning to include other children, such as in chase games
Language/Communication
<ul> <li>□ Points to things or pictures when they are named</li> <li>□ Knows names of familiar people and body parts</li> <li>□ Says sentences with 2 to 4 words</li> <li>□ Follows simple instructions</li> <li>□ Repeats words overheard in conversation</li> <li>□ Points to things in a book</li> </ul>
Cognitive (learning, thinking, problem-solving)
<ul> <li>Finds things even when hidden under two or three covers</li> <li>Begins to sort shapes and colors</li> <li>Completes sentences and rhymes in familiar books</li> <li>Plays simple make-believe games</li> <li>Builds towers of 4 or more blocks</li> <li>Might use one hand more than the other</li> <li>Follows two-step instructions such as "Pick up your shoes and put them in the closet."</li> <li>Names items in a picture book such as a cat, bird, or dog</li> </ul>
Movement/Physical Development
☐ Stands on tiptoe☐ Kicks a ball

|--|

■ Makes or copies straight lines and circles

### You Know Your Chi

Act early if you have concerns about the way your child plays, learns, speaks, acts, or moves, or if your child:

- □ Is missing milestones
- ☐ Doesn't use 2-word phrases (for example, "drink milk")
- □ Doesn't know what to do with common things, like a brush, phone, fork, spoon
- ☐ Doesn't copy actions and words
- Doesn't follow simple instructions
- Doesn't walk steadily
- Loses skills she once had

Tell your child's doctor or nurse if you notice any of these signs of possible developmental delay and ask for a developmental screening.

If you or the doctor is still concerned

- 1. Ask for a referral to a specialist and,
- 2. Call your state or territory's early intervention program to find out if your child can get services to help. Learn more and find the number at cdc.gov/FindEl.

For more information, go to cdc.gov/Concerned.

# Acting early can make a real difference!



#### Tit's time for developmental screening!

At 2 years, your child is due for general developmental screening and an autism screening, as recommended for all children by the American Academy of Pediatrics. Ask the doctor about your child's developmental screening.



Begins to run



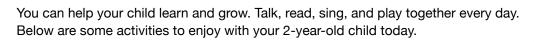
Walks up and down stairs holding on

☐ Climbs onto and down from furniture without help

www.cdc.gov/ActEarly 1-800-CDC-INFO (1-800-232-4636)









### What You Can Do for Your 2-Year-Old:

Encourage your child to help with simple chores at home, like sweeping and making dinner. Praise your child for being a good helper.		Help your child do puzzles with shapes, colors, or farm animals. Name each piece when your child puts it in place.
At this age, children still play next to (not with) each other and don't share well. For play dates, give the children lots of toys to play with. Watch the children closely and step in if they fight or argue.		Encourage your child to play with blocks. Take turns building towers and knocking them down.  Do art projects with your child using crayons, paint, and paper. Describe what your child makes and
Give your child attention and praise when he follows instructions. Limit attention for defiant behavior. Spend a lot more time praising good behaviors than punishing bad ones.		hang it on the wall or refrigerator.  Ask your child to help you open doors and drawers and turn pages in a book or magazine.
Teach your child to identify and say body parts, animals, and other common things.		Once your child walks well, ask her to carry small things for you.
Do not correct your child when he says words incorrectly. Rather, say it correctly. For example, "That is a ball."	child is good at that, encourage him to run a  Take your child to the park to run and climb	Kick a ball back and forth with your child. When your child is good at that, encourage him to run and kick.  Take your child to the park to run and climb on
Encourage your child to say a word instead of pointing. If your child can't say the whole word ("milk"), give her the first sound ("m") to help. Over time, you can prompt your child to say the whole sentence — "I want milk."		equipment or walk on nature trails. Watch your child closely.
Hide your child's toys around the room and let him find them.		

Milestones adapted from CARING FOR YOUR BABY AND YOUNG CHILD: BIRTH TO AGE 5, Fifth Edition, edited by Steven Shelov and Tanya Remer Altmann © 1991, 1993, 1998, 2004, 2009 by the American Academy of Pediatrics and BRIGHT FUTURES: GUIDELINES FOR HEALTH SUPERVISION OF INFANTS, CHILDREN, AND ADOLESCENTS, Third Edition, edited by Joseph Hagan, Jr., Judith S. Shaw, and Paula M. Duncan, 2008, Elk Grove Village, IL: American Academy of Pediatrics.





# Your Child at 3 Years

Child's Name Child's Age Today's Date



Milestones matter! How your child plays, learns, speaks, acts, and moves offers important clues about his or her development. Check the milestones your child has reached by age 3. Take this with you and talk with your child's doctor at every well-child visit about the milestones your child has reached and what to expect next.

What Most Children Do by this A
---------------------------------

#### Social/Emotional

- Copies adults and friends
- □ Shows affection for friends without prompting
- □ Takes turns in games
- Shows concern for a crying friend
- ☐ Understands the idea of "mine" and "his" or "hers"
- ☐ Shows a wide range of emotions
- ☐ Separates easily from mom and dad
- ☐ May get upset with major changes in routine
- Dresses and undresses self

#### Language/Communication

- ☐ Follows instructions with 2 or 3 steps
- □ Can name most familiar things
- ☐ Understands words like "in," "on," and "under"
- □ Says first name, age, and sex
- Names a friend
- ☐ Says words like "I," "me," "we," and "you" and some plurals (cars, dogs, cats)
- ☐ Talks well enough for strangers to understand most of the time
- ☐ Carries on a conversation using 2 to 3 sentences

### Cognitive (learning, thinking, problem-solving)

- ☐ Can work toys with buttons, levers, and moving parts
- ☐ Plays make-believe with dolls, animals, and people
- Does puzzles with 3 or 4 pieces
- Understands what "two" means
- Copies a circle with pencil or crayon
- Turns book pages one at a time
- Builds towers of more than 6 blocks
- Screws and unscrews jar lids or turns door handle

### Movement/Physical Development

- Climbs well
- Runs easily
- ☐ Pedals a tricycle (3-wheel bike)
- ☐ Walks up and down stairs, one foot on each step

# You Know Your Child Best

Act early if you have concerns about the way your child plays, learns, speaks, acts, or moves, or if your child:

- Is missing milestones
- ☐ Falls down a lot or has trouble with stairs
- □ Drools or has very unclear speech
- ☐ Can't work simple toys (such as peg boards, simple puzzles, turning handle)
- Doesn't speak in sentences
- Doesn't understand simple instructions
- ☐ Doesn't play pretend or make-believe
- Doesn't want to play with other children or with toys
- Doesn't make eye contact
- □ Loses skills he once had

Tell your child's doctor or nurse if you notice any of these signs of possible developmental delay and ask for a developmental screening.

If you or the doctor is still concerned

- 1. Ask for a referral to a specialist and,
- 2. Call any local public elementary school for a free evaluation to find out if your child can get services to help.

For more information, go to cdc.gov/Concerned.

DON'T WAIT.

Acting early can make a real difference



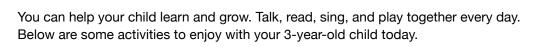


www.cdc.gov/ActEarly 1-800-CDC-INFO (1-800-232-4636)











# What You Can Do for Your 3-Year-Old:

<ul> <li>Go to play groups with your child or other places where there are other children, to encourage getting along with others.</li> <li>Work with your child to solve the problem when he is upset.</li> <li>Talk about your child's emotions. For example, say, "I can tell you feel mad because you threw the puzzle piece." Encourage your child to identify feelings in books.</li> <li>Set rules and limits for your child, and stick to them. If your child breaks a rule, give him a time out for 30 seconds to 1 minute in a chair or in his room. Praise your child for following the rules.</li> <li>Give your child instructions with 2 or 3 steps. For example, "Go to your room and get your shoes and coat."</li> <li>Read to your child every day. Ask your child to point to things in the pictures and repeat words after you.</li> </ul>	<ul> <li>Give your child an "activity box" with paper, crayons, and coloring books. Color and draw lines and shapes with your child.</li> <li>Play matching games. Ask your child to find objects in books or around the house that are the same.</li> <li>Play counting games. Count body parts, stairs, and other things you use or see every day.</li> <li>Hold your child's hand going up and down stairs. When she can go up and down easily, encourage her to use the railing.</li> <li>Play outside with your child. Go to the park or hiking trail. Allow your child to play freely and without structured activities.</li> </ul>

Milestones adapted from CARING FOR YOUR BABY AND YOUNG CHILD: BIRTH TO AGE 5, Fifth Edition, edited by Steven Shelov and Tanya Remer Altmann © 1991, 1993, 1998, 2004, 2009 by the American Academy of Pediatrics and BRIGHT FUTURES: GUIDELINES FOR HEALTH SUPERVISION OF INFANTS, CHILDREN, AND ADOLESCENTS, Third Edition, edited by Joseph Hagan, Jr., Judith S. Shaw, and Paula M. Duncan, 2008, Elk Grove Village, IL: American Academy of Pediatrics.





# Your Child at 4 Years

Child's Name Child's Age **Today's Date** 



Milestones matter! How your child plays, learns, speaks, acts, and moves offers important clues about his or her development. Check the milestones your child has reached by age 4. Take this with you and talk with your child's doctor at every well-child visit about the milestones your child has reached and what to expect next.

What	Most	Children	Do	by	this	Age:
Social	/Emotion	nal				

- Enjoys doing new things
- ☐ Plays "Mom" and "Dad"
- ☐ Is more and more creative with make-believe play
- ☐ Would rather play with other children than by himself
- Cooperates with other children
- ☐ Often can't tell what's real and what's make-believe
- ☐ Talks about what she likes and what she is interested in

### Language/Communication

- ☐ Knows some basic rules of grammar, such as correctly using "he" and "she"
- $\hfill \square$  Sings a song or says a poem from memory such as the "Itsy Bitsy Spider" or the "Wheels on the Bus"
- Tells stories
- Can say first and last name

### Cognitive (learning, thinking, problem-solving)

- Names some colors and some numbers
- Understands the idea of counting
- Starts to understand time
- ☐ Remembers parts of a story
- ☐ Understands the idea of "same" and "different"
- ☐ Draws a person with 2 to 4 body parts
- Uses scissors
- Starts to copy some capital letters
- Plays board or card games
- ☐ Tells you what he thinks is going to happen next in a book

### Movement/Physical Development

☐ Hops and stands on one foot up to 2 seconds

- Catches a bounced ball most of the time
- Pours, cuts with supervision, and mashes own food

### You Know Your Child Best.

Act early if you have concerns about the way your child plays, learns, speaks, acts, or moves, or if your child:

- □ Is missing milestones
- Can't jump in place
- Has trouble scribbling
- ☐ Shows no interest in interactive games or make-believe
- ☐ Ignores other children or doesn't respond to people outside the family
- Resists dressing, sleeping, and using the toilet
- Can't retell a favorite story
- ☐ Doesn't follow 3-part commands
- Doesn't understand "same" and "different"
- Doesn't use "me" and "you" correctly
- Speaks unclearly
- Loses skills he once had

Tell your child's doctor or nurse if you notice any of these signs of possible developmental delay and ask for a developmental screening.

If you or the doctor is still concerned

- 1. Ask for a referral to a specialist and,
- 2. Call any local public elementary school for a free evaluation to find out if your child can get services to help.

For more information, go to cdc.gov/Concerned.

DON'T WAIT.
Acting early can make a real difference!



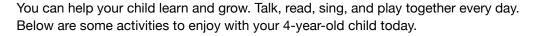


www.cdc.gov/ActEarly 1-800-CDC-INFO (1-800-232-4636)











# What You Can Do for Your 4-Year-Old:

<ul> <li>□ Play make-believe with your child. Let her be the leader and copy what she is doing.</li> <li>□ Suggest your child pretend play an upcoming event that might make him nervous, like going to preschool or staying overnight at a grandparent's house.</li> <li>□ Give your child simple choices whenever you can. Let your child choose what to wear, play, or eat for a snack. Limit choices to 2 or 3.</li> <li>□ During play dates, let your child solve her own problems with friends, but be nearby to help out if needed.</li> <li>□ Encourage your child to use words, share toys, and take turns playing games of one another's choice.</li> <li>□ Give your child toys to build imagination, like dress-up clothes, kitchen sets, and blocks.</li> </ul>	<ul> <li>□ Use words like "first," "second," and "finally" when talking about everyday activities. This will help your child learn about sequence of events.</li> <li>□ Take time to answer your child's "why" questions. If you don't know the answer, say "I don't know," or help your child find the answer in a book, on the Internet, or from another adult.</li> <li>□ When you read with your child, ask him to tell you what happened in the story as you go.</li> <li>□ Say colors in books, pictures, and things at home. Count common items, like the number of snack crackers, stairs, or toy trains.</li> <li>□ Teach your child to play outdoor games like tag, follow the leader, and duck, duck, goose.</li> <li>□ Play your child's favorite music and dance with your</li> </ul>
if needed.  ☐ Encourage your child to use words, share toys, and take turns playing games of one another's choice.  ☐ Give your child toys to build imagination, like	Count common items, like the number of snack crackers, stairs, or toy trains.  Teach your child to play outdoor games like tag, follow the leader, and duck, duck, goose.
☐ Use good grammar when speaking to your child. Instead of "Mommy wants you to come here," say, "I want you to come here."	child. Take turns copying each other's moves.

Milestones adapted from CARING FOR YOUR BABY AND YOUNG CHILD: BIRTH TO AGE 5, Fifth Edition, edited by Steven Shelov and Tanya Remer Altmann © 1991, 1993, 1998, 2004, 2009 by the American Academy of Pediatrics and BRIGHT FUTURES: GUIDELINES FOR HEALTH SUPERVISION OF INFANTS, CHILDREN, AND ADOLESCENTS, Third Edition, edited by Joseph Hagan, Jr., Judith S. Shaw, and Paula M. Duncan, 2008, Elk Grove Village, IL: American Academy of Pediatrics.





# Your Child at 5 Years

Child's Name Child's Age Today's Date



Milestones matter! How your child plays, learns, speaks, acts, and moves offers important clues about his or her development. Check the milestones your child has reached by age 5. Take this with you and talk with your child's doctor at every well-child visit about the milestones your child has reached and what to expect next.

# What Most Children Do by this Age:

#### Social/Emotional

- Wants to please friends
- Wants to be like friends
- More likely to agree with rules
- ☐ Likes to sing, dance, and act
- □ Is aware of gender
- ☐ Can tell what's real and what's make-believe
- □ Shows more independence (for example, may visit a next-door neighbor by himself [adult supervision is still needed])
- ☐ Is sometimes demanding and sometimes very cooperative

#### Language/Communication

- □ Speaks very clearly
- □ Tells a simple story using full sentences
- ☐ Uses future tense; for example, "Grandma will be here."
- Says name and address

### Cognitive (learning, thinking, problem-solving)

- ☐ Counts 10 or more things
- ☐ Can draw a person with at least 6 body parts
- ☐ Can print some letters or numbers
- Copies a triangle and other geometric shapes
- Knows about things used every day, like money and food

### Movement/Physical Development

- ☐ Stands on one foot for 10 seconds or longer
- ☐ Hops; may be able to skip
- Can do a somersault
- ☐ Uses a fork and spoon and sometimes a table knife
- Can use the toilet on her own
- Swings and climbs

# You Know Your Child Best

Act early if you have concerns about the way your child plays, learns, speaks, acts, or moves, or if your child:

- □ Is missing milestones
- Doesn't show a wide range of emotions
- □ Shows extreme behavior (unusually fearful, aggressive, shy or sad)
- Unusually withdrawn and not active
- ☐ Is easily distracted, has trouble focusing on one activity for more than 5 minutes
- ☐ Doesn't respond to people, or responds only superficially
- ☐ Can't tell what's real and what's make-believe
- Doesn't play a variety of games and activities
- □ Can't give first and last name
- Doesn't use plurals or past tense properly
- ☐ Doesn't talk about daily activities or experiences
- Doesn't draw pictures
- ☐ Can't brush teeth, wash and dry hands, or get undressed without help
- □ Loses skills he once had

Tell your child's doctor or nurse if you notice any of these signs of possible developmental delay and ask for a developmental screening.

If you or the doctor is still concerned

- 1. Ask for a referral to a specialist and,
- 2. Call any local public elementary school for a free evaluation to find out if your child can get services to help.

For more information, go to cdc.gov/Concerned.

DON'T WAIT.
Acting early can make a real difference!



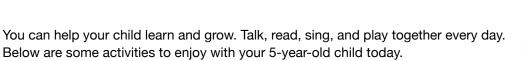


www.cdc.gov/ActEarly 1-800-CDC-INFO (1-800-232-4636)











### What You Can Do for Your 5-Year-Old:

<ul> <li>Continue to arrange play dates, trips to the park, or play groups. Give your child more freedom to choose activities to play with friends, and let your child work out problems on her own.</li> <li>Your child might start to talk back or use profanity (swear words) as a way to feel independent.  Do not give a lot of attention to this talk, other than a brief time out. Instead, praise your child when he asks for things nicely and calmly takes "no" for an answer.</li> <li>This is a good time to talk to your child about safe touch. No one should touch "private parts" except doctors or nurses during an exam or parents when they are trying to keep the child clean.</li> <li>Teach your child her address and phone number.</li> <li>When reading to your child, ask him to predict what will happen next in the story.</li> <li>Encourage your child to "read" by looking at the pictures and telling the story.</li> <li>Teach your child time concepts like morning, afternoon, evening, today, tomorrow, and yesterday. Start teaching the days of the week.</li> </ul>	<ul> <li>Explore your child's interests in your community. For example, if your child loves animals, visit the zoo or petting farm. Go to the library or look on the Internet to learn about these topics.</li> <li>Keep a handy box of crayons, paper, paint, child scissors, and paste. Encourage your child to draw and make art projects with different supplies.</li> <li>Play with toys that encourage your child to put things together.</li> <li>Teach your child how to pump her legs back and forth on a swing.</li> <li>Help your child climb on the monkey bars.</li> <li>Go on walks with your child, do a scavenger hunt in your neighborhood or park, help him ride a bike with training wheels (wearing a helmet).</li> </ul>

Milestones adapted from CARING FOR YOUR BABY AND YOUNG CHILD: BIRTH TO AGE 5, Fifth Edition, edited by Steven Shelov and Tanya Remer Altmann © 1991, 1993, 1998, 2004, 2009 by the American Academy of Pediatrics and BRIGHT FUTURES: GUIDELINES FOR HEALTH SUPERVISION OF INFANTS, CHILDREN, AND ADOLESCENTS, Third Edition, edited by Joseph Hagan, Jr., Judith S. Shaw, and Paula M. Duncan, 2008, Elk Grove Village, IL: American Academy of Pediatrics.







# **Early Learning Guidelines**



Sarah Palin, Governor
Karleen K. Jackson, PhD, Commissioner
Barbara Thompson, Interim Commissioner

State of Alaska

Department of Health and Social Services

Department of Education and Early Development



# **Early Learning Guidelines**

A Resource for Parents and Early Educators Published December 2007







Endorsed by the State Board of Education and Early Development

Developed by both the Department of Education and Early Development
Division of Teaching and Learning Support

Office of Special Education Head Start Collaboration Office

and the Department of Health and Social Services
Division of Public Assistance

Child Care Program Office

#### Acknowledgements

The Departments of Education and Early Development and Health and Social Services would like to thank Washington State for allowing Alaska to utilize the Washington Early Learning and Development Benchmarks as a basis for Alaska's Early Learning Guidelines. We would also like to thank the countless number of people who offered their time and expertise to adapt these guidelines for the children of Alaska. Representatives from the Alaska System for Early Education Development, the University of Alaska, Alaska school districts, Alaska Head Start programs, preschools, child care providers, parent groups and communities contributed to the development, adaptation, review, and public comment stages of the process. Thank you all.

In addition we would like to give a special thanks to those who contributed their knowledge and expertise regarding the multicultural and linguistic diversity of Alaska including: Dr. Virginia Juettner, Victor Marchant, Dr. Edna McLean, Audrey Saganna, Sr., and Dr. Bernice Tetpon.

#### Early Learning Guidelines

#### Committee

#### **Art Arnold**

Department of Education and Early Development, Juneau

#### **Judith Bendersky**

Governor's Council on Disabilities and Special Education, Anchorage

#### **Gara Bridwell**

Play 'N Learn Child Development Center and Head Start, Fairbanks

#### **Kat Cardarelle**

Fairbanks North Star Borough School District

#### **Cheryl Carson**

Matanuska-Susitna Borough School District

#### **Cynthia Curran**

Department of Education and Early Development, Juneau

#### **Dorothy Erickson**

Rural CAP Head Start, Anchorage

#### **Dayna Focht**

Tlingit and Haida Head Start, Juneau

#### **Carol Gackowski**

**Anchorage School District** 

#### **Patrice Griffin**

Fort Richardson's Child and Youth Services Program, Anchorage

#### **Catherine Heddy**

**Anchorage School District** 

#### Sarah Kuenzli

Head Start Technical Assistance, Fairbanks

#### **Mary Lorence**

Department of Health and Social Services, Anchorage

#### **Nita Greenwell-Madsen**

Department of Health and Social Services, Anchorage

#### **Patty Meritt**

University of Alaska, Fairbanks

#### **Maria Offer**

Literacy Connections, Barrow

#### Lynn Osheim

Parents as Teachers, Hoonah

#### Mia Oxley

Oxley Consulting, Anchorage

#### **Shirley Pittz**

Department of Health and Social Services, Anchorage

#### **Carol Prentice**

University of Alaska, Juneau

#### **Kathi Riemer**

Juneau School District

#### **Kerry Reardon**

Anchorage School District

#### Audrey Saganna Sr.,

Tribal Child Care, Native Village of Barrow

#### **Sharon Schumacher**

Department of Education and Early Development, Juneau

#### **Sarah Souders**

Parent, Kenai

#### **Terry Stover**

Anchorage School District

#### **Paul Sugar**

Department of Education and Early Development, Juneau

#### **Donna Swihart**

Parent, Palmer

#### **Jackie Tagaban**

Tlingit and Haida Head Start, Juneau

#### **Kathi Wineman**

Anchorage School District

#### **Cristina Welker**

Yukon Koyukuk School District, Fairbanks

#### Sue Zahnd

Alaska Association for the Education of Young Children – Southeast Alaska, Juneau

#### With Valued Assistance From

#### **Lori Connors-Tadros**

National Child Care Information Center, Washington, DC

#### Stephen Hidalgo

Western Regional Resource Center, Oregon

#### **Beth Rous**

University of Kentucky

#### Anne Taylor

National Early Childhood Technical Assistance Center, North Carolina

#### Joe Varano

National Child Care Information Center, Washington



Acknow	vledgements	2
Early L	earning Guidelines Committee	3
Welcom	ne	10
<b>Domain 1</b> Physical Well-Being, Hea	alth, and Motor Development	28
Motor Developm	nent	
Gross M	otor Skills	
1	Children demonstrate strength and coordination of large motor muscles	32
Fine Mo	tor Skills	
2	Children demonstrate strength and coordination of small motor muscles	34
Sensorir	motor Skills	
\$	Children use their senses: sight, hearing, smell, taste, and touch, to guide and integrate their interactions	36
Physical Develop	oment	
Physical	Fitness	
4	Children demonstrate the stamina and energy to participate in da activities	•
	Children engage in a variety of physical activities	40
Health and Pers	onal Care	
Daily Liv	ing Skills	
	Children demonstrate personal health and hygiene skills	42
7	Children practice basic personal care routines	44
Nutrition	n	
	Children eat a variety of nutritious foods	46
Safety		
Safe Pra	actices	
•	Children make safe choices, avoiding harmful objects and situations.	48
Rules ar	nd Regulations	
10	Children demonstrate awareness and understanding of safety rules	50



### **Domain 2**

Social and Emotional Dev	/elopment	52
Social Developme	ent	
Interactio	ns with Adults	
11	Children trust and interact comfortably with familiar adults	58
12	Children seek assistance from adults when needed	60
Interactio	ns with Peers	
13	Children develop friendships with peers	62
14	Children cooperate with peers	64
15	Children demonstrate positive negotiation skills	66
Adaptive	Social Behavior	
16	Children demonstrate awareness of behavior and its effects	68
17	Children participate positively in group activities	70
18	Children adapt to diverse settings	72
19	Children demonstrate empathy for others and the natural world.	74
Appreciat	ing Diversity	
20	Children recognize, appreciate, and respect similarities and differences in people	76
Emotional Develo	pment	
Self-Cond	ept	
21	Children perceive themselves as unique individuals	78
22	Children demonstrate awareness of their abilities, characteristics, and preferences	80
Self-Effica	acy	
23	Children demonstrate belief in their abilities	82
Self-Cont	rol	
24	Children understand and follow rules and routines	84
25	Children regulate their feelings and impulses	86
Emotiona	I Expression	
26	Children express appropriately a range of emotions	88



### **Domain 3**

Approaches to Learning.		90
Learning Approa	ches	
Curiosity	and Interest	
27	Children are curious about and interested in learning new things and having new experiences	94
Initiative		
28	Children demonstrate initiative	96
Persister	nce and Attentiveness	
29	Children sustain attention to tasks and persist when facing challenges	98
Creativity	y and Inventiveness	
30	Children approach daily activities with creativity and inventiveness	100
Reflectio	n and Interpretation	
31	. Children learn from their experiences	102
Domain 4		
	nowledge	104
Reasoning		
Causatio	n	
32	Children demonstrate awareness of cause and effect	108
Critical a	nd Analytic Thinking	
33	Children compare, contrast, examine, and evaluate experiences, tasks, and events	110
34	Children use past knowledge to build new knowledge	112
Problem-	Solving	
35	Children find multiple solutions to questions, tasks, problems, and challenges	114
Represe	ntational Thought	
36	Children use symbols to represent objects	116
37	Children can distinguish between fantasy and reality	118
Mathematics an	d Numeracy	

Number Sense and Operations



	38	Children demonstrate knowledge of numbers and counting	120
	Measuren	nent	
	39	Children demonstrate knowledge of size, volume, height, weight, and length	122
	Properties	s of Ordering	
	40	Children sort, classify, and organize objects	124
Scienc	е		
	Scientific	Thinking	
	41	Children collect information through observation and manipulation	126
	42	Children engage in exploring the natural world by manipulating objects, asking questions, making predictions, and developing generalizations	128
	Scientific	Knowledge	
	43	Children observe and describe characteristics of living things	130
	44	Children observe and describe characteristics of the earth	132
Social	Studies		
	History		
	45	Children differentiate between events that happen in the past, present, and future	134
	Geograph	у	
	46	Children demonstrate awareness of location and spatial relationships	136
	47	Children demonstrate knowledge of the relationship between people, places, and regions	138
	Economic	s	
	48	Children demonstrate awareness of economic concepts	140
	Ecology		
	49	Children demonstrate awareness of the relationship between humans and the environment	142
	Technolog	gy	
	50	Children use technology appropriately	144
Family,	Communit	ry, and Culture	
	Family		
	51	Children demonstrate awareness of family characteristics and functions	146



Com	nmuni	ty	
	<b>52</b>	Children demonstrate awareness of their community, human interdependence, and social roles	148
	53	Children demonstrate civic responsibility	150
Cult	ure		
	54	Children demonstrate awareness and appreciation of their own and others' cultures	152
Creative Art	S		
Ехрі	ressio	n and Representation	
	55	Children use creative arts to express and represent what they know, think, believe, or feel	154
Und	erstaı	nding and Appreciation	
	<b>56</b>	Children demonstrate understanding and appreciation of creative arts	156
Domain 5			
Communication, La	nguag	ge, and Literacy	158
Communica	tion		
Liste	ening		
	<b>57</b>	Children demonstrate the meaning of language by listening	162
Oral	and \	Written Communication	
	58	Children communicate effectively	164
Con	ventic	ons of Social Communication	
	59	Children comprehend and use the conventions of social communication	166
Language			
Voca	abular	у	
	60	Children use receptive communication skills	168
	<b>61</b>	Children use expressive communication skills	170
Grai	mmar	and Syntax	
	62	Children demonstrate progression in grammar and syntax	172
Com	nprehe	ension	
	63	Children demonstrate comprehension and meaning in language	174



	Expressiv	e/Oral Language	
	64	Children use language for a variety of purposes	176
Literacy	,		
	Reading		
	<b>65</b>	Children demonstrate phonological awareness	178
	66	Children demonstrate awareness of letters and symbols	180
	<b>67</b>	Children demonstrate awareness of print concepts	182
	68	Children demonstrate comprehension of printed material and oral stories	184
	69	Children demonstrate awareness that written materials can be used for a variety of purposes	186
	70	Children demonstrate appreciation and enjoyment of reading	188
	Writing		
	71	Children demonstrate knowledge of letters and symbols (alphabet knowledge)	190
	72	Children use writing skills and demonstrate knowledge of writing conventions	192
	73	Children use writing for a variety of purposes	194
English	Language	Learners	
	Dual Lang	guage Acquisition	
	74	Children demonstrate competency in home language while acquiring beginning proficiency in English	196
Referenc	es		198

#### Welcome to Alaska's Early Learning Guidelines

For all of you who care for and teach young children, the Early Learning Guidelines are a resource that you can use to help guide children's development and learning. The Guidelines were adapted from the Washington State Guidelines and were revised by Alaskans to meet the unique concerns of children in our state. We wish to acknowledge the work of the Washington State Core Interagency Team and Dr. Sharon Lynn Kagan and her team at Columbia University for providing the basis for the Alaska Early Learning Guidelines.

We hope you will find this document useful and will share it with others. The following section outlines the background, principles, and structure of the Guidelines. This information will help you understand why the Guidelines were created and how they can be used.



# I. Background

Without a doubt, the early years, from birth to age five, are the most extraordinary period of growth and development in a child's lifetime. Infants begin life totally dependent on adults, and then develop into young children with abilities to walk, talk, write, express themselves, and communicate with the world around them. Human development is amazingly complex during these years; some have called this period the "magic years." While this rapid change once seemed mystifying, today we know much more about how children grow and develop.

We know that adults contribute greatly to children's growth; adults have the capacity to make a difference in children's development and learning. Clearly, parents are their children's first and most important teachers: however, they are not alone. Parents receive support in their role as nurturers from many family and community members, friends, medical professionals, and teachers. While parents are primarily responsible for nurturing and educating children, there are many people and resources that are available to help support parents during these critical early years. Throughout Alaska, communities provide a variety of programs that serve young children and their parents. In fact, many young children spend at least part of the day in the care of someone other than their parents.

The term "parent" is used here broadly to include birth parents, adoptive parents, and other significant adults who serve as the primary caregiver to young children. In many communities in Alaska, grandparents, aunts and uncles play an integral role in raising children and may also be included under the term "parent."

# Grounded in Multiple Perspectives

There is no single, universally accepted theory of child development. Researchers and educators base their practice on different sets of research-based beliefs, or theories, about how young children grow and develop. The major theories include maturationist, behaviorist, psychoanalytic, cognitive-developmental, constructivist, socio- cultural, structural cognitive modifiability, and ecological systems. There are theories that emphasize genetics, while others stress children's experiences with their environment. Some theories emphasize emotional development and others stress intellectual development. Still other theories support firm and directive parenting and teaching, while other theories endorse parenting and teaching styles that provide indirect guidance and interactive learning to support child development. Beyond these diverse theoretical perspectives, families, communities and cultures hold different beliefs about how young children should experience and interact with the world around them.

Reflective of this, the Guidelines are not grounded in any single theoretical perspective or in any single cultural context; rather they are based on scientific research from various theoretical perspectives. In addition, these Guidelines represent goals for young children's development that reflect the perspectives, values, and recommended practices of a diverse range of people, institutions, and communities throughout Alaska. The Guidelines emphasize that young children's learning is multi-dimensional; that is, because voung children grow physically, socially, emotionally, linguistically, and cognitively at the same time, all dimensions of learning are critical to healthy development and must be valued. While these Guidelines may not encompass all the hopes and expectations of all families, communities. or cultures, they are a comprehensive foundation for addressing the learning and

development of all young children. It is our hope that these guidelines can serve as a tool for discussion, dialogue, and sharing between parents, early childhood professionals, and community members.

# Aligning with the K-12 System

Beyond the field of early childhood care and education, the standards-based reform taking place in K-12 education in the United States impacts how the development and learning of young children is viewed. In Alaska, the standards-based school reform process began in 1991. From 1996-2002 Alaska developed and implemented the Quality Schools Initiative (QSI). Under the QSI each Alaska public school is currently required to:

- Complete a developmental profile for each child entering kindergarten or first grade
- Adopt state-mandated academic standards
- 3. Administer Standards-Based
  Assessments (SBA) in grades 3
  through 10 to assess student
  mastery of the Alaska Performance
  Standards
- 4. Report information on student progress to communities and the State of Alaska
- 5. Administer the Alaska High School Graduation Qualification Examination to all high school students seeking a diploma.



#### **Federal Involvement**

The Federal No Child Left Behind Act of 2002 has added additional assessment and reporting requirements, as well as a system of interventions and consequences to the Alaska K-12 system. Concurrent to the No Child Left Behind Act was President Bush's early childhood initiative, "Good Start, Grow Smart," which called for each state to develop voluntary Early Learning Guidelines. In the spring of 2004 the Alaska System for Early Education Development (SEED) Council formed an Early Learning Guidelines Development Committee. This group began their work by reviewing other state's early learning guidelines in the hope of getting permission to use the selected state's guidelines as a basis for Alaska's guidelines. The group selected Washington State's Early Learning Standards and with permission from the State of Washington, began adapting their standards to serve as Alaska's Guidelines.

In 2005 the U.S. Education Department, Office of Special Education Programs, offered grants to assist states in developing outcomes for all children. Alaska was granted federal funds through the General Supervision Enhancement Grant (GSEG) for the development of outcomes for children from birth to age eight. Later in that year, the SEED Early Learning Guidelines Committee and the GSEG group joined together to develop one core document for the state that would be aligned with the existing K-12 standards. These jointly produced Guidelines can assist all early childhood programs and K-12 schools to align the experiences children have before entering school with what they need to know and be able to do when they begin school.

# II. Purpose and Goals of the Early Learning Guidelines

Many different people play a part in young children's development and learning; therefore, it is not surprising that there are varying expectations for children across the different settings in which they spend their day. Because of the importance of the early years, and because it is beneficial for children to experience consistency from the many adults who play a part in their development, the State of Alaska decided to

create a resource to develop a common understanding about what young children should know and be able to do at different stages in their lives. These expectations, often called Early Learning Guidelines or ELGs, provide essential information for those who love, care for, and educate young children. Increasingly, Early Learning Guidelines are used by families and local communities; by states; and internationally by countries in order to strengthen and coordinate early childhood practices, programs and policies.

# Definition of Early Learning Guidelines

Broadly defined, the Guidelines are a set of statements that reflect expectations for children's knowledge and behavior. They are designed to support the growth and development of young children from birth to kindergarten entry, whether the children are in their own homes, others' homes, licensed child care, early intervention programs, Head Start, or in private, faith-based, or public preschools. The Guidelines serve as a source document, informing parents and caregivers in these settings about expectations for children's development and learning. This document represents our hopes for young children.

Specifically, the Guidelines spell out what young children should know and be able to do by the time they reach the end of each of four critical stages of development: 18 months, 36 months, 60 months, and entry to kindergarten. These age ranges are broad and encompass large spans of time during which children grow and develop dramatically. While defining more precise age ranges may sound ideal, narrower age ranges would actually defy two key factors in early childhood development: [a] young children's development is highly episodic; and [b] narrowly-defined age categories do not reflect the typical grouping of young children in most early childhood settings.

The age ranges used in the Guidelines are therefore flexible, allowing for variation within developmental ranges, while still providing helpful guidelines for parents and caregivers. Parents and caregivers can use the Guidelines as a way to better understand what they can expect to see as their children develop and to better support and enhance their children's development and learning. Educators can use the Guidelines as a framework for a learning continuum that will help ease children's transition from one stage of development to the next.

By specifying skills and competencies for children, the Guidelines have the potential to help reduce inequalities in achievement as children mature. The Guidelines can also be used as the

basis for curriculum development and for the professional development of people who work with young children.

#### In addition, the Guidelines aspire to:

- Serve as a common tool for discussion, dialogue, and sharing between parents, early childhood professionals and community members about reasonable expectations and practical strategies for all adults who care for and teach young children
- Contribute to a unified vision for the early care and education system in Alaska
- Create a continuum of learning that links early care and development to later success in school and in life by aligning the Guidelines with Alaska's K-12 academic standards and grade level expectations

As important as it is to understand what the Guidelines are, it is equally important to state what the Guidelines are NOT.

#### The Guidelines are:

- NOT an exhaustive guide to child development and should not be seen as a developmental checklist that provides the full scope, a fine breakdown, or an exact sequence of developmental indicators
- NOT a curriculum, although they can be adapted by teachers to supplement many different curricula or lay the groundwork for curriculum alignment
- NOT an assessment instrument to determine children's eligibility for various programs or services or to gauge children's functioning or skills for an Individual Family Service Plan (IFSP) or Individual Education Plan (IEP);

 NOT an assessment tool that collects statewide information on the overall status of children in Alaska. If an assessment system is desired, the Guidelines can inform the content of, but not substitute for, a technically developed reliable and valid assessment

Any parent, or caregiver in partnership with the family, who has concerns about a child's behavior or development should seek medical or developmental expertise and not use the Guidelines to assess the child.

# III. Process for Developing the Guidelines

The Guidelines were developed through a comprehensive and collaborative process involving many sources of information, expertise, and guidance. The Early Learning Guidelines core team guided the development process. The team was comprised of representatives from the: Departments of Education & Early Development and Health & Social Services, Head Start-State Collaboration Office, Special Education Office, Governor's Council on Disabilities and Special Education, school districts and the University of Alaska. Approximately 30 additional key stakeholders, including teachers, parents and others, advised the development process. The individuals on the team represented many constituencies who were knowledgeable about early childhood development. Since the beginning of this process, the various groups collaborated to create and endorse a

set of principles to guide in the development of the Early Learning Guidelines. These guiding principles are presented in their entirety in the next section of this introduction.

The Early Learning Guidelines were developed through several processes. The first process involved a thorough review of other state's Early Learning Guidelines and selection of Washington State's to use as a basis for Alaska's Guidelines. The second step was getting permission from Washington to use their standards. Next, Washington's standards were reviewed, revised and adapted for Alaska. State, national and international experts in early childhood development were then asked to review the Guidelines and offer their edits. A final draft was put out for comment and review by stakeholders and for endorsement by the Alaska State Board of Education and Early Development, which occurred in June 2006.



# IV. Guiding Principles

One of the earliest efforts of the Early Learning Guidelines Committee was the development and endorsement of a set of seventeen (17) principles intended to guide the content, development, implementation, and use of the Guidelines. These principles established the foundation for the collaborative work on the Guidelines.

Principles 1-12 were adopted from the National Association for the Education of Young Children (NAEYC): Principles of Child Development and Learning that Inform Developmentally Appropriate Practice. Principles 13 and 14 were used by Illinois, Connecticut, and Louisiana in their Early Learning Guidelines. Principles 15, 16, and 17 were additional ideas expressed by the Early Learning Guidelines Committee in September of 2005. The principles are explained in detail on the following pages.



- Domains of children's development—physical, linguistic, social, emotional, and cognitive are closely related. Development in one domain influences and is influenced by development in other domains
- Development occurs in a relatively orderly sequence, with later abilities, skills, and knowledge building on those already acquired
- Development proceeds at varying rates from child to child as well as unevenly within different areas of each child's functioning
- 4. Early experiences have both cumulative and delayed effects on individual children's development; optimal periods exist for certain types of development and learning
- Development proceeds in predictable directions toward greater complexity, organization, and internalization
- Development and learning occur in and are influenced by multiple social and cultural contexts
- 7. Children are active learners, drawing on direct physical and social experience as well as culturally transmitted knowledge to construct their own understandings of the world around them
- 8. Development and learning result from interaction of biological maturation and the environment, which includes both the physical and social worlds in which children live
- 9. Play is an important vehicle for children's social, emotional, and cognitive development, as well as a reflection of their development
- Development advances when children have opportunities to practice newly acquired skills as

- well as when they experience a challenge just beyond the level of their present mastery
- **11.** Children demonstrate different modes of knowing and learning and different ways of representing what they know
- 12. Children develop and learn best in the context of a community where they are safe and valued, their physical needs are met, and they feel psychologically secure
- Young children are capable and competent
- **14.** Families are the primary caregivers and educators of young children
- 15. Children learn best when communication and support for families is culturally appropriate and respectful
- 16. Children learn best in a safe, healthy, and intellectually challenging environment
- 17. Children learn best when caregivers are knowledgeable, have skills and dispositions to support their learning and the ability to observe development moving the child to the next step in the learning process
- Domains of children's development—physical, linguistic, social, emotional, and cognitive are closely related. Development in one domain influences and is influenced by development in other domains

Development in one domain can limit or facilitate development in others (Sroufe, Cooper, & DeHart 1992; Kostelnik, Soderman, & Whiren 1993). For example, when babies begin to crawl or walk, their ability to explore the world expands,

and their mobility, in turn, affects their cognitive development. Likewise, children's language skill affects their ability to establish social relationships with adults and other children, just as their skill in social interaction can support or inhibit their language development.

Because developmental domains are interrelated, educators should be aware of and use these interrelationships to organize children's learning experiences in ways that help children develop optimally in all areas and that make meaningful connections across domains.

Recognition of the connections across developmental domains is also useful for curriculum planning with the various age groups represented in the early childhood period. Curriculum with infants and toddlers is driven by the need to support their healthy development in all domains. During the primary grades, the goal of curriculum planning is to help children develop conceptual understandings that apply across related subject-matter disciplines.

 Development occurs in a relatively orderly sequence, with later abilities, skills, and knowledge building on those already acquired

Human development research indicates that relatively stable, predictable sequences of growth and change occur in children during the first nine years of life (Piaget 1952; Erikson 1963; Dyson & Genishi 1993; Gallahue 1993; Case & Okamoto 1996). Predictable changes occur in all domains of development physical, emotional, social, language, and cognitive—although the ways that these changes are manifest and the meaning attached to them may vary in different cultural contexts. Knowledge of typical development of children within the age span served by the program provides a general framework to guide how teachers prepare the learning environment and plan realistic curriculum goals and objectives and appropriate experiences.

 Development proceeds at varying rates from child to child as well as unevenly within different areas of each child's functioning

Individual variation has at least two dimensions: the inevitable variability around the average or normative course of development and the uniqueness of each person as an individual (Sroufe, Cooper, & DeHart 1992). Each child is a unique person with an individual pattern and timing of growth, as well as individual personality, temperament, learning style, and experiential and family background. All children have their own strengths. needs, and interests; for some children, special learning and developmental needs or abilities are identified. Given the enormous variation among children of the same chronological age, a child's age must be recognized as only an approximate index of developmental maturity.

Recognition that individual variation is not only to be expected but also valued requires that decisions about curriculum and adults' interactions with children be as individualized as possible. Emphasis on individual appropriateness is not the same as "individualism." Rather, this recognition requires that children be considered not solely as members of an age group, expected to perform to a predetermined norm and without adaptation to individual variation of any kind. It is important to have high expectations for all children, but rigid expectations of group norms do not reflect what we know about real differences in individual development and learning during the early years. Group-norm expectancy can be especially harmful for children with special learning and developmental needs (NEGP 1991; Mallory 1992; Wolery, Strain, & Bailey 1992).

4. Early experiences have both cumulative and delayed effects on individual children's development; optimal periods exist for certain types of development and learning Children's early learning experiences, either positive or negative, are cumulative; their experiences build on earlier experiences. If an experience occurs occasionally, it may have only minimal effects. If positive or negative experiences occur frequently, however, they can have powerful, lasting, even "snowballing," effects (Katz & Chard 1989; Kostelnik, Soderman, & Whiren 1993; Wieder & Greenspan 1993). For example, a child who has positive social experiences with other children in the preschool years will develop social skills and confidence that enable him to make friends in the early school years, and these experiences further enhance the child's social competence. Conversely, children who fail to develop minimal social competence and are neglected or rejected by peers are at significant risk to drop out of school, become delinquent, and experience mental health problems in adulthood (Asher, Hymel, & Renshaw 1984; Parker & Asher 1987).

Similar patterns can be observed in babies whose cries and other attempts at communication are regularly responded to, thus enhancing their own sense of efficacy and increasing communicative competence. In the same way, when children have or do not have early literacy experiences, such as being read to or told stories to regularly, their later success in learning to read is affected accordingly. A growing body of research demonstrates that social and sensorimotor experiences during the first three years directly affect neurological development of the brain, with important and lasting implications for children's capacity to learn (Dana Alliance for Brain Initiatives 1996).

Early experiences can also have delayed effects, either positive or negative, on subsequent development. For instance, some evidence suggests that reliance on extrinsic rewards (such as candy or money) to shape children's behavior, a strategy that can be very effective in the short term, under certain circumstances lessens children's intrinsic motivation to engage in the rewarded behavior in the

long term (Dweck 1986; Kohn 1993). For example, paying children to read books may over time undermine their desire to read for their own enjoyment and edification.

At certain points in the life span, some kinds of learning and development occur most efficiently. For example, the first three years of life appear to be an optimal period for verbal language development (Kuhl 1994). Although delays in language development due to physical or environmental deficits can be corrected later on, such intervention usually requires considerable effort. Similarly, the preschool years appear to be optimum for fundamental motor development (that is, fundamental motor skills are more easily and efficiently acquired at this age) (Gallahue 1995). Children who have many opportunities and adult support to practice large-motor skills, such as running, jumping, hopping, skipping, during this period have the benefit of being better able to acquire more sophisticated, complex motor skills, such as balancing on a beam or riding a two-wheel bike, in subsequent years. On the other hand, children whose early motor experiences are severely limited may struggle to acquire physical competence and may also experience delayed effects when attempting to participate in sports or personal fitness activities later in life.

 Development proceeds in predictable directions toward greater complexity, organization, and internalization

Learning during early childhood proceeds from behavioral knowledge to symbolic or representational knowledge (Bruner 1983). For example, children learn to navigate their homes and other familiar settings long before they can understand the words left and right or read a map of the house. Developmentally appropriate programs provide opportunities for children to broaden and deepen their behavioral knowledge by providing a variety of firsthand experiences and by

helping children acquire symbolic knowledge through representing their experiences in a variety of media, such as drawing, painting, construction of models, dramatic play, verbal and written descriptions (Katz 1995).

Even very young children are able to use various media to represent their understanding of concepts. Furthermore, through representation of their knowledge, the knowledge itself is enhanced (Edwards, Gandini, & Forman 1993; Malaguzzi 1993; Forman 1994). Representational modes and media also vary with the age of the child. For instance, most learning for infants and toddlers is sensory and motoric, but by age 2 children use one object to stand for another in play, for example, using a block for a phone or a spoon for a guitar.

 Development and learning occur in and are influenced by multiple social and cultural contexts

Bronfenbrenner (1979, 1989, 1993) provides an ecological model for understanding human development. He explains that children's development is best understood within the sociocultural context of the family, educational setting, community, and broader society. These various contexts are interrelated, and all have an impact on the developing child. For example, even a child in a loving, supportive family within a strong, healthy community is affected by the biases of the larger society, such as racism or sexism, and may show the effects of negative stereotyping and discrimination.

#### **Definition of Culture**

Culture is defined as the customary beliefs and patterns of and for behavior, both explicit and implicit, which are passed on to future generations by the society they live in and/or by a social, religious, or ethnic group within it. Because culture is often discussed in the context of diversity or multiculturalism, people fail to recognize the powerful role that culture plays in influencing the

development of all children. Every culture structures and interprets children's behavior and development (Edwards & Gandini 1989; Tobin, Wu, & Davidson 1989; Rogoff et al. 1993). As Bowman states, "Rules of development are the same for all children, but social contexts shape children's development into different configurations" (1994, 220). Early childhood teachers need to understand the influence of sociocultural contexts on learning, recognize children's developing competence, and accept a variety of ways for children to express their developmental achievements (Vygotsky 1978; Wertsch 1985; Forman, Minick, & Stone 1993; New 1993, 1994; Bowman & Stott 1994; Mallory & New 1994a; Phillips 1994; Bruner 1996; Wardle 1996).

Teachers should learn about the different cultures of the children they serve, especially those cultures that differ from their own. Recognizing that development and learning are influenced by social and cultural contexts sensitizes teachers to the need to acknowledge how their own cultural experience shapes their perspectives and biases. Multiple perspectives must be considered in decisions about children's development and learning. The more teachers learn about and incorporate the culture of the children into the curriculum. the more academically successful the children can be. In addition, when the children's language and culture is incorporated into the classroom, the children can develop greater self esteem and sense of identity.

Children are capable of learning to function in more than one cultural context simultaneously. However, if teachers set low expectations for children based on their home culture and language, children may not develop and learn optimally. Education should be an additive process and build on students' strengths. For example, children whose primary language is not English should be able to learn English without being forced to give up their home language (NAEYC 1996a). Likewise, children who speak only English benefit from







learning another language. The goal is that all children learn to function well in the society as a whole and move comfortably among groups of people who come from both similar and dissimilar backgrounds. Education should prepare children to be members of their local communities, and also to be global citizens in an increasingly interconnected world.

7. Children are active learners, drawing on direct physical and social experience as well as culturally transmitted knowledge to construct their own understandings of the world around them

Children contribute to their own development and learning as they strive to make meaning out of their daily experiences in the home, in early childhood programs, and in the community. Principles of developmentally appropriate practice are based on several prominent theories that view intellectual development from a constructivist, interactive perspective (Dewey 1916; Piaget 1952; Vygotsky 1978; DeVries & Kohlberg 1990; Rogoff 1990; Gardner 1991; Kamii & Ewing 1996).

From birth, children are actively engaged in constructing their own understandings from their experiences, and these understandings are mediated by and clearly linked to the sociocultural context. Young children actively learn from observing and participating with other children and adults, including parents and teachers. Children need to form their own hypotheses and keep trying them out through social interaction, physical manipulation, and their own thought processes—observing what happens. reflecting on their findings, asking questions, and formulating answers. When objects, events, and other people challenge the working model that the child has mentally constructed, the child is forced to adjust the model or alter the mental structures to account for the new information. Throughout early childhood, the child processes new experiences,

which continually reshapes, expands, and reorganizes their mental structures (Piaget 1952; Vygotsky 1978; Case & Okamoto 1996). When teachers and other adults use various strategies to encourage children to reflect on their experiences by planning beforehand and "revisiting" afterward, the knowledge and understanding gained from the experience is deepened (Copple, Sigel, & Saunders 1984; Edwards, Gandini, & Forman 1993; Stremmel & Fu 1993; Hohmann & Weikart 1995).

In the statement of this principle, the term "physical and social experience" is used in the broadest sense to include children's exposure to physical knowledge, learned through firsthand experience of using objects. For example, a child learns directly from experience when he or she observes that a ball thrown in the air will fall down. Children also learn social knowledge, which includes the vast body of culturally acquired and transmitted knowledge that children need to function in the world. In this way, children progressively construct their own understanding of various symbols, but the symbols they use (such as the alphabet or numerical system) are specific to their culture and transmitted to them by adults.

In recent years, discussions of cognitive development have at times become polarized (see Seifert 1993). Piaget's theory stressed that development of certain cognitive structures was a necessary prerequisite to learning (i.e., development precedes learning), while other research has demonstrated that instruction in specific concepts or strategies can facilitate development of more mature cognitive structures (learning precedes development) (Vygotsky 1978; Gelman & Baillargeon 1983). Current attempts to resolve this apparent dichotomy (Seifert 1993: Sameroff & McDonough 1994; Case & Okamoto 1996) acknowledge that essentially both theoretical perspectives are correct in explaining aspects

of cognitive development during early childhood. Strategic teaching, of course, can enhance children's learning. Yet, direct instruction may be totally ineffective; it fails when it is not attuned to the cognitive capacities and knowledge of the child at that point in development.

8. Development and learning result from interaction of biological maturation and the environment, which includes both the physical and social worlds in which children live

The simplest way to express this principle is that human beings are products of both heredity and environment and these forces are interrelated. Behaviorists focus on the environmental influences that determine learning, while maturationists emphasize the unfolding of predetermined, hereditary characteristics. Each perspective is true to some extent, and yet neither perspective is sufficient to explain learning or development. More often today, development is viewed as the result of an interactive, transactional process between the growing, changing individual and his or her experiences in the social and physical worlds (Scarr & McCartney 1983; Plomin 1994a, b). For example, a child's genetic makeup may predict healthy growth, but inadequate nutrition in the early years of life may keep this potential from being fulfilled. Or a severe disability, whether inherited or environmentally caused, may be ameliorated through systematic, appropriate intervention. Likewise, a child's inherited temperament—whether a predisposition to be wary or outgoingshapes and is shaped by how other children and adults communicate with that child.

 Play is an important vehicle for children's social, emotional, and cognitive development, as well as a reflection of their development Understanding that children are active constructors of knowledge and that development and learning are the result of interactive processes, early childhood teachers recognize that children's play is a highly supportive context for these developing processes (Piaget 1952; Fein 1981: Bergen 1988: Smilansky & Shefatya 1990; Fromberg 1992; Berk & Winsler 1995). Play gives children many opportunities to understand the world, interact with others in social ways, express and control emotions, and develop their symbolic capabilities. Children's play gives adults insights into children's development and opportunities to support the development of new strategies. Vygotsky (1978) believed that play leads development; with written language growing out of oral language through the vehicle of symbolic play that promotes the development of symbolic representation abilities. Play provides a context for children to practice newly acquired skills and also to function on the edge of their developing capacities to take on new social roles, attempt novel or challenging tasks, and solve complex problems that they would not (or could not) otherwise perform (Mallory & New 1994b).

Research demonstrates the importance of sociodramatic play as a tool for learning curriculum content with 3-through 6-year-old children. When teachers provide a thematic organization for play; offer appropriate props, space,

and time; and become involved in the play by extending and elaborating on children's ideas, children's language and literacy skills can be enhanced (Levy, Schaefer, & Phelps 1986; Schrader 1989, 1990; Morrow 1990; Pramling 1991; Levy, Wolfgang, & Koorland 1992).

In addition to supporting cognitive development, play serves important functions in children's physical, emotional, and social development (Herron & Sutton-Smith 1971). Children express and represent their ideas, thoughts, and feelings when engaged in symbolic play. During play a child can learn to deal with emotions, to interact with others, to resolve conflicts, and to gain a sense of competence—all in the safety that only play affords. Through play, children also can develop their imaginations and creativity. Therefore, child-initiated, teacher-supported play is an essential component of developmentally appropriate practice (Fein & Rivkin 1986).

10. Development advances when children have opportunities to practice newly acquired skills as well as when they experence a challenge just beyond the level of their present mastery

Research demonstrates that children need to be successful at learning tasks most of the time if they are to maintain motivation and persistence (Lary 1990; Brophy 1992). Confronted by repeated

failure, most children will simply stop trying. So most of the time, teachers should give young children tasks they can accomplish with effort and present them with content that is accessible at their level of understanding. At the same time, children continually gravitate to situations and stimuli that give them the chance to work at their "growing edge" (Berk & Winsler 1995; Bodrova & Leong 1996). Moreover, in a task just beyond the child's independent reach, the adult and more-competent peers contribute significantly to development by providing the supportive "scaffolding" that allows the child to take the next step.

Development and learning are dynamic processes requiring that adults understand the continuum, observe children closely to match curriculum and teaching to children's emerging competencies, needs, and interests, and then help children move forward by targeting educational experiences to the edge of children's changing capacities so as to challenge but not frustrate them. Human beings, especially children, are highly motivated to understand what they almost, but not quite, comprehend and to master what they can almost, but not quite, do (White 1965; Vygotsky 1978). This principle of learning is called scaffolding and emphasizes that children can do things first in a supportive context and then later independently and in a variety of contexts. Rogoff (1990) describes the process of adult-assisted learning as "guided participation" to emphasize that children actively collaborate with others who are more competent in order to move to more complex levels of understanding and skill.

11. Children demonstrate different modes of knowing and learning and different ways of representing what they know

For some time, learning theorists and developmental psychologists have recognized that human beings come to understand the world in many ways and that individuals tend to have



preferred or stronger modes of learning. Studies of differences in learning modalities have contrasted visual, auditory, or tactile learners. Other work has identified learners as field-dependent or independent (Witkin 1962). Gardner (1983) expanded on this concept by theorizing that human beings possess at least seven "intelligences." In addition to having the ones traditionally emphasized in schools, linguistic and logical-mathematical, individuals are more or less proficient in at least these other areas: musical, spatial, bodily-kinesthetic, intrapersonal, and interpersonal.

Malaguzzi (1993) used the metaphor of "100 languages" to describe the diverse modalities through which children come to understand the world and represent their knowledge. With the assistance of teachers, the processes of representing their understanding can help children deepen, improve, and expand their understanding (Copple, Sigel, & Saunders 1984; Forman 1994; Katz 1995). The principle of diverse modalities implies that teachers should provide opportunities for individual children to use their preferred modes of learning to capitalize on their strengths (Hale-Benson 1986). In addition, they should also provide opportunities to help children develop in the modes or intelligences in which they may not be as strong.

**12.** Children develop and learn best in the context of a community where they are safe and valued, their physical needs are met, and they feel psychologically secure

Maslow (1954) conceptualized a hierarchy of needs in which learning was not considered possible unless physical and psychological needs for safety and security were first met. Because children's physical health and safety are threatened too often today, programs for young children must not only provide adequate health, safety, and nutrition but may also need to ensure more comprehensive services, such as physical, dental, and mental health and social services (NASBE 1991; U.S. Department of Health & Human Services 1996). In addition, children's development in all areas is influenced by their ability to establish and maintain a limited number of positive, consistent primary relationships with adults and other children (Bowlby 1969; Stern 1985; Garbarino et al. 1992). These primary relationships begin in the family and extend over time to include children's teachers and members of the community; therefore, practices that are developmentally appropriate address children's physical, social, and emotional needs as well as their intellectual development.

**13.** Young children are capable and competent

Parents and caregivers should recognize that each child is unique and develops at his or her own rate with his or her own strengths and abilities. Parents should observe children and then follow their children's lead. According to Gardner (1996), children in their early years are very competent individuals. They can skillfully use symbolic forms and have developed theories that serve them well to understand unfamiliar material and processes. Gardner explains that children as young as five are "capable of intensive and extensive involvement in cognitive activities, ranging from experimenting with fluids in the bathtub to building complex block structures, and mastering board games, card games, and sports." In addition children exhibit a great deal of creativity and originality in their early childhood years.

**14.** Families are the primary caregivers and educators of young children

The term family reflects a diverse range of people. A family may range from a single parent and a child or it may include grandparents, aunts and uncles who play integral roles in raising children. No matter who makes up the family, the Early Learning Guidelines recognize that families are at the heart of caring for and teaching the young child. While many agencies are available to support families with young children, the responsibilities of raising a child lie first and foremost with the family. The family has the first and greatest influence on the child and is responsible for making the majority of decisions for the child.

**15.** Children learn best when communication and support for families is culturally appropriate and respectful

Many studies have shown that the more that children's culture is brought into their learning environment, the more success they will have in learning. Learning activities should be based on what children already know. Despite the relationship between prior knowledge and comprehension, educational researchers note the disparity between the experience of children, especially Native and minority children, and the literature often used in the classroom. "Obviously, the commercial reading materials traditionally used in schools do not reflect many students' experience of the world" (McEachern, 1990). Culturally relevant oral literature can form a bridge between prior knowledge and comprehension of the text. "In order for Native students to succeed in their mastery of literacy activities, culturally relevant materials are essential" (Reyner, 1988).

Constantino and St. Charles (2000) note that teachers need to immerse themselves


in the culture of their students in order to learn more about their linguistic and cultural background as well as their strengths in learning styles. Instructional approaches need to be geared to the particular culture of the students. This is especially important when incorporating storytelling into the curriculum. Research conducted by Cleary and Peacock (1998) shows that schools that acknowledge, accept, and teach a child's cultural heritage, have significantly better success in educating students from diverse cultures. Much research has been done regarding Native American students and their preferred learning styles. Yet, even among students from the same Native American community, the range of learning styles varies greatly. Costantino and St. Charles have conducted studies in learning styles that indicate "variations among individual [Native American] students are as great as their commonalities" (p. 25). Therefore, they suggest that teachers of all students, especially Native students, should adapt their instructional methods to include strategies that encompass a broad range of students' learning styles.

**16.** Children learn best in a safe, healthy, and intellectually challenging environment

Caregivers should provide an environment that is both intellectually challenging and physically safe for children. If a child does not feel safe and secure in their environment, he or she may experience delays in learning. It is important for caregivers to establish routines and a stable environment for the child. Early routines help children feel secure in their environment and develop to their greatest potential.

17. Children learn best when caregivers are knowledgeable, have skills and dispositions to support children's learning, and have the ability to observe development moving children to the next step in the learning process

Caregivers should strive for continuous growth and learning about child development, personal growth, and observational and communication skills. It is important that caregivers are able to observe children, react to their cues, interact in developmentally appropriate ways, and serve as guides or coaches to them.



# V. Valuing Diversity

Every child has unique characteristics, developing and learning in the context of their family, culture, and community. In this light, the Early Learning Guidelines acknowledge and embrace the tremendous diversity and variation that exists between young children. In building a resource to develop a common understanding, the Guidelines have used a broad definition of diversity that includes, but is not limited to socioeconomic, cultural, racial, linguistic, ethnic, gender, abilities, and regional variations. The Guidelines attempt to build upon and represent the rich cultural heritage and knowledge of children and families in Alaska. Efforts have been made to include the unique learning needs of children with disabilities. In addition, for children who have a home language other than English, the Guidelines recognize the importance of community decisions to foster the home language while acquiring English as a second language.

To this end, the goal statements are intended for all children, but the indicators and strategies attempt to incorporate modifications to reflect children's diversity. The ages indicated for achieving each of the indicators are broad guidelines; given the nature of children's diversity, we expect and treasure differences in when and how children achieve the indicators. Not all children will achieve all indicators in the time frame specified. Some children may achieve some of the indicators earlier than the age specified while other children may achieve them at a different rate, in a different order, or not at all. In all cases, the timelines offered are guidelines to inform, not to constrain, children's natural course of development.

The role of caring adults and communities is also reflected in the Guidelines. The document provides some simple play ideas, learning strategies, and interactive activities that adults can use to enhance children's development. It is critical to use the Early Learning Guidelines to accommodate different approaches toward learning. The intention is for parents and other caregivers to focus on the function of the goal, as opposed to the specific indica-

tors. For example, while it is important for young children to use their own name as an indicator of self-concept, some children may demonstrate this by speaking their name aloud while other children may use sign language or other gestures to identify themselves.

Although a worthy goal, this document does not and cannot fully account for the multiple ways in which children in Alaska communicate, learn, play, and interact with adults and peers. It is hoped, however, that every adult sees a little bit of his or her own unique life experience in the Early Learning Guidelines and uses this document as a basis for extending dialogue about the many contexts in which children grow and learn. Likewise, it is hoped that each child in Alaska is reflected in some way in these guidelines, and can be nurtured and cared for more effectively and respectfully. With the implementation of these Guidelines, there should be ongoing collective discussions among parents, caregivers, early learning professionals, teachers, and others. This will ensure that the Guidelines are used in ways that represent the values, aspirations, and effective practices of all cultures and communities in Alaska.

## VI. Structure and Content of the Early Learning Guidelines

Because children learn and develop by experiencing the world as a whole, the Alaska Early Learning Guidelines cover five major domains - or areas - of development. These five domains represent a commonly held and research-based organization of the dimensions of children's overall development.

Though presented separately, the five domains of children's development are inextricably interrelated. Children developholistically. Their growth and development in one area often influences and/or depends upon development in other areas. It is imperative to recognize the

interconnectedness of children's early development and learning and to realize that no single domain is more important than another.

### The domains used to organize the Alaska Early Learning Guidelines are:

- Physical Well-Being, Health, and Motor Development. This domain encompasses children's physical health and ability to engage in daily activities
- Social and Emotional
   Development. This domain
   addresses the emotional competence
   and ability to form positive
   relationships that give meaning to
   children's experiences in the home,
   school and larger community
- Approaches to Learning. This domain refers to a child's disposition, rather than skill, for becoming involved in learning and acquiring knowledge
- Cognition and General Knowledge. This domain includes children's ability to understand and think about the physical and social worlds. In particular, this domain focuses on children's knowledge of objects in the world around them; their mathematical knowledge; their knowledge of agreed-upon social conventions such as numbers and colors; and their understanding and appreciation of the arts in their lives
- Communication, Language, and Literacy. This domain encompasses children's understanding and use of language, emerging reading and writing skills, and ability to communicate effectively

Each of the five domain sections includes an introduction that presents the rationale and definitions for the domain. Each introduction also addresses considerations for how individual differences and diversity can be supported as children learn and develop knowledge and skills. The domain introductions conclude with global strategies that all caregivers can use to help ensure every child receives learning experiences that meet his/her unique needs.

# The Guidelines are structured as follows:

- **Domain:** A domain is defined as a broad category—or dimension—of children's learning and development. The domains overlap and vary by the age of the child. This occurs because at different developmental stages, certain domains are more central. Each domain is represented by a different color combination.
- **Sub-Domain:** Each domain is broken into sub-domains that indicate one general facet of the domain. All sub-domains within a domain, taken together, represent the comprehensive conceptualization of the domain. Sub-domains are characterized by a number of domain components.
- Domain Component: Each domain component specifies one aspect of learning and development articulated within the sub-domain.
- **Goal Statement:** Each domain component is comprised of goal statements. Each goal, or overarching statement of expectation, is presented on two pages and is applicable to the full span of age ranges (e.g., in this document; birth to 18 months, 18 to 36 months, 36 to 60 months, and 60 months to kindergarten entry). Each goal statement expresses a specific expectation of what children should know and be able to do. All goal statements within a domain component, taken together, represent the comprehensive conceptualization of the domain component.
- Age Group: Each goal is accompanied by a specific set of indicators and strategies for each of the four age groups.

- Indicators: The indicators describe expected observable behaviors or skills of children. There are several indicators for each age group that demonstrate progress toward the attainment of a particular goal. It is important to note that each child may have unique ways of demonstrating his or her developmental progress. The indicators represent some of the ways that children may demonstrate progress towards attaining the Guidelines' goals.
- **Strategies:** Each age-related set of indicators is accompanied by strategies, which are suggested learning activities that adults can engage in with children at home or in an early care and education setting that will foster children's accomplishment of the indicators. These strategies represent some of the ways that adults can interact with children to nurture their learning and development.
- Lines: are provided at the bottom of each domain page to allow users of the document to personalize the list of strategies by adding their own.

### Using Indicators and Strategies Within and Across Age Ranges

Because some aspects of learning and development are more predominant in one age range than another, the number of indicators and strategies provided for each age range varies for most goal statements. The indicators build upon one another across the age ranges. In other words, it is expected that a child entering kindergarten will demonstrate the indicators in the 60-month to kindergarten-entry age range, as well as the indicators in the 36-to-60-month age range, 18-to-36-month age range, and birth-to-18-month age range. Similarly, the strategies build upon one another across the age ranges.

A strategy listed in the birth-to-18-month age range may also be applicable to older children. For example, it is suggested that adults read and tell stories with their child daily in the birth-to-18-month age range; it is expected that adults will read and tell stories with their child daily for children entering kindergarten as well.

#### **Definition of Caregiver**

This document refers to caregivers, which includes parents, families, early childhood educators, child care providers, health care workers or others who nurture and support young children. In many families, grandparents, aunts, and uncles also play an integral role in raising children and are also considered to be included under the term caregiver.



# Physical Well-Being, Health, and Motor Development

## I. Introduction

Physical health begins before birth. Parents should plan pregnancy and be prepared for the birth of the child with all the responsibilities involved. Parents need to avoid harmful substances such as tobacco, alcohol and drugs when pregnant. Some physical conditions, such as fetal alcohol syndrome are determined before birth and have life-long implications for the physical well-being and health of the child. Reduced stress, moderate exercise, good nutrition, and regular prenatal care are all important elements in creating a healthy baby.

During the first few years of life, the human body changes continuously and dramatically. These changes are not simply a matter of growing taller or gaining more weight; they also involve a complex series of changes in body composition, proportion and motor development. Children's physical well-being, health, and motor development have received significant attention in medical, educational and developmental literature and have been long acknowledged as cornerstones of early development and learning in addition to being key dimensions of school readiness.

## **II. Rationale**

Physical well-being, health, and motor development are central to children's entire learning experience and are build-

ing blocks to a life-long active and healthy lifestyle. Physical well-being and movement are important contributors to young children's brain development. Good physical health gives children energy, stamina and endurance to participate actively in a variety of experiences crucial to the learning process. Motor development is closely linked with children's language development (e.g., babbling, pointing to objects); cognition (e.g., exploring new environments); social competencies (e.g., hugging, shaking hands); and emotional development (e.g., smiling, laughing). Despite the existence of the relatively predictable sequence of physical skills noted above, the development of young children's physical and motor skills is highly individualized and often uneven. Growth spurts in physical development influence children's ability and time to master certain gross and fine motor skills. For example, for typically developing children, it is not unusual for



one child to begin creeping and crawling seven or eight months earlier or later than another child.

It is important that we provide the best possible health care for all children. External factors such as access to and utilization of health care. and various social and environmental risks (e.g., firearms, animals, pesticides, inadequate or unhealthy water supplies, violent homes, hazardous materials, thin ice, water safety, air quality, sun protection, media, and neighborhoods) may have great influence on children. Physical symptoms or frequent medical appointments associated with poor health may impact children's participation in learning in school and in life. A family's connection to a medical home for children, in which they receive comprehensive healthcare, is critical. Similarly, when young children receive adequate nutrition and physical movement, their development is supported; lack of such experiences may delay mastery of some skills. Supporting young children's physical well-being, health, and motor development is vital to their learning and development.

As children mature and participate in more activities, physical and motor development occurs along a relatively predictable sequence from simple to more complex. Three general principles underlie the acquisition of motor skills:

- Most children develop from head to toe. For example, young children gain control of their neck muscles before they develop the skill to control their arm movements, which in turn, occurs before children learn to walk
- Children develop skills from the center of their bodies outward. For example, young children gain control of balance and their center of gravity before they develop the skills to catch and throw using their arms
- Children develop motor skills involving large portions of their body first and then progress to skills using specific body parts.
   For example, young children hold objects by grasping them between fingers and palm before using the thumb and index finger in a more sophisticated pincer grasp

The order in which these abilities are developed is virtually the same for most children around the world.

# III. General Definitions

For the purposes of this document, the domain of Physical Well-Being, Health, and Motor Development has four categories: Motor Development, Physical Development, Health and Personal Care, and Safety.

#### **Motor Development**

Motor development has three distinct components: gross motor skills, fine motor skills, and sensorimotor skills. Gross motor skills are characterized by movements of the entire body or large portions of the body and include the abilities to roll over, walk, run, jump, hop, skip, and climb. Fine motor skills involve the ability to coordinate smaller muscles in the arms, hands, and fingers, and include grasping, cutting with scissors, or fastening buttons. Sensorimotor skills require the ability to use and to integrate the senses (sight, hearing, smell, taste, and touch) to guide motions. Two key aspects of sensorimotor development is eve-hand coordination and self-regulation. Taken together, these skills provide a foundation for behavior, learning, and overall development for young children.

#### **Physical Development**

Early childhood is the time children develop active, healthy lifestyles. Physical fitness allows children to participate in group activities and maintain attention to, and interest in, tasks necessary to the learning process. Applying stamina, energy, strength, and flexibility to a variety of physical activities are major elements of physical development and fitness. Children need access to free time, adequate space, and challenging materials to play and pursue their own physical needs.

#### **Health and Personal Care**

Essential aspects of physical health are good personal hygiene and basic personal care practices, including daily living skills such as healthy sleep patterns, bathing, dressing, and dental hygiene. The easiest and most cost effective way to prevent the spread of harmful bacteria is through regular, thorough hand washing. Also included in health and personal care is support and encouragement for children to eat a variety of nutritious foods. Recognizing and appropriately addressing acute and chronic illness is also essential to promoting optimal health.

#### Safety

Safety is a critical aspect of physical wellbeing, which includes protecting children from exposure to harmful substances and situations. It also involves helping children learn to avoid harmful objects, environments, and circumstances. In order to develop these abilities, children and families need to learn about safety rules and regulations, know when and how to ask for help, and recognize the boundary between safety and danger. Life jackets, helmets, seat belts, and cold weather survival skills need to be consistently used in Alaska to care for and protect children as well as to establish healthy, life-long behaviors. In a state where cold water near-drowning occurs at a rate of 25 times the national average, parents need to pay special attention to protecting their children around the water. Other cold injuries parents need to watch out for include hypothermia and frostbite. Training in first aid and injury prevention should be a priority for parents and caregivers in Alaska, where, due to remote locations, rugged environment, and harsh weather conditions, long transport times can compound trauma that victims of accidentsespecially children-may suffer.

In Alaska's unique geographical region, which has extremes in temperature and remoteness, it is essential that caregivers pay attention to both traditional indigenous knowledge of survival as well as to modern science and technology. For example, in many parts of the state parents carry their baby or toddler inside their parkas to keep them warm during intensely cold winters. Fur parkas and mukluks provide protection from cold injuries, while polar fleece can also provide added warmth to children and has the benefit of drying quickly. Before travel-

ing in the winter, traditional knowledge of the ice is important to heed, as well as the weather forecast from the radio or Internet.

# IV. Supporting Individual Differences

Physical and motor development includes the process of maturing biologically that reflects genetics, nutrition, health, and the environment. Even though the development of physical skills and abilities follows a more or less predictable progression, individual rates of physical and motor development vary for a variety of reasons. Because motor development varies widely among individuals, cultures, and contexts, inappropriate and premature labeling of children must be avoided. Individual differences should be respected and valued.

Children's physical well-being, health, and motor development may be impacted by visual, hearing, neurological, or other disabilities. In general, young children who experience serious delays gain significant benefits from participation in early intervention programs that provide center-based or home-based education and family support. Early intervention positively reduces the effect of disabilities on children's perceptual and motor development. Children who have disabilities, developmental delays, or who are at risk for developmental delays may need assistive technology or equipment; changes in activities, space, or play objects; or other resources to support their participation in daily activities. Inclusive practices such as those mentioned above, provide benefits for all children, with and without disabilities, to learn, laugh, play, and grow together.

Movement styles, physical activity levels, and motor abilities vary across cultures. For example, parents of some cultures are more active and physical in their interactions with young chil-

dren; parents of other cultures are less so. Similarly, quietness and stillness are valued in some cultures, while exuberant, animated interactions are valued in other cultural groups. Caregivers who recognize, understand, and respect these personal and cultural differences will support the physical well-being, health, and motor development of all young children.

Native cultures throughout Alaska place a high value on physical health and endurance. Community events such as dances, sports (e.g., Native Youth Olympics), and subsistence activities like fishing or berry picking provide opportunities for both Native and non-Native people to gather and participate in activities that promote physical health as well as social development. In many villages and cities, people come together at these events to participate in games, dances, and to renew a sense of community.

## V. Global Strategies

Families, parents, and child care professionals should make every effort to optimize each child's individual growth and development, providing high expectations for all children regardless of prenatal conditions; child, family and environmental characteristics; and socioeconomic or disability status.

Inappropriate use of media/screen time including television, videos, computer and video games, can negatively impact children's physical health and development by decreasing physical activity, increasing intake of non-nutritious foods, and decreasing socially interactive activities. The American Academy of Pediatrics (AAP) recommends that children younger than two not view TV and computers, but

engage in interactive activities that will promote brain development, such as playing, physical outdoor activities, talking, singing, and reading together. For older children, the AAP recommends that caregivers limit total media/screen time to no more than 1 to 2 hours per day of quality children's programming.

The following strategies should be used for all children to encourage their physical well-being, health, and motor development. These strategies will help to ensure that all children receive learning experiences that meet their unique needs:

- Ensure children's health and safety by providing adult supervision and guidance
- Make sure children have a medical home in which they receive comprehensive health care, including preventive medical and dental checkups, immunizations, and care for acute and chronic health problems
- Seek advice from medical and developmental experts when concerned about children's physical well-being, health, and development
- Ensure that children receive nutritious foods that promote optimal health and development
- Provide children with daily opportunities to play actively, promoting health-related fitness and movement
- Provide safe and inviting environments for children, both indoors and outdoors, that facilitate physical activity, challenge development, and do not restrict movement for prolonged periods of time
- Make sure that all children have access to the materials, activities, and equipment that challenge and intrigue them to pursue tasks that promote physical development. All environments should offer challenges

- for children (e.g., height, size, location)
- Ensure that parents and other caregivers have discussed family expectations for children's learning of personal care skills and are in consensus on the goals for children's physical development and health that reflect cultural beliefs and traditions
- Incorporate song games, chants, drumming, dances, or other culturally specific large motor activities into children's daily routines
- Make sure that the environment is safe from cultural or other forms of bias
- Be open to discussions of physical characteristics, as well as individual preferences, as these are important aspects of self-identity and they inform children about others
- Use visual and physical cues, as well as verbal ones, to help children know what to do
- When appropriate, assign a similaraged role model to a child to demonstrate actions and help with materials/equipment
- Become familiar with the risk factors and signs of child abuse and neglect and reporting requirements and processes for reporting
- Ensure children's awareness of local environmental and communal safety issues, including appropriate clothing for the conditions and type of activity
- Provide appropriate outdoor clothing protection to promote children's exploration of the environment outside the home

#### Motor Development: Gross Motor Skills

# GOAL 1 CHILDREN DEMONSTRATE STRENGTH AND COORDINATION OF LARGE MOTOR MUSCLES

#### **BIRTH TO 18 MONTHS**

#### Some Indicators for Children:

- Lifts head and chest while on tummy
- · Gains control of arm and leg movements
- · Rolls over
- Pounds on things with hands and kicks legs
- Reaches for feet and brings them to mouth
- Sits with support and later, sits without support
- Rocks back and forth on hands and knees and later, crawls
- Pulls self up to stand, holding on to something or someone
- Walks holding on to furniture, then later as the primary means of moving around
- · Stoops over to explore things on the ground
- · Tries to climb stairs, with assistance

#### Some Strategies for Caregivers:

- Provide periods of supervised "tummy time" when infant is awake
- Provide opportunities for child to move freely during waking hours
- Provide a variety of objects to be pulled, pushed, and held
- Play interactive games and sing songs from child's home cultural background that involve child's hands and feet
- Provide a safe environment and objects for child to be physically active

#### 18 TO 36 MONTHS

#### Some Indicators for Children:

- · Carries toys or objects while walking
- Walks and runs with skill, changing both speed and direction
- Walks backwards
- Climbs both in and out of bed or onto a steady adult chair
- Pounds object with intent and precision (e.g., hammers peg with accuracy)
- Kicks and throws a ball, but with little control of direction or speed
- Jumps in place
- Balances on one foot briefly
- Bends over easily at the waist, without falling
- Walks in a straight line
- Walks up and down stairs, not alternating feet, without assistance

- Play with child and encourage them to run, throw, jump, kick, and climb
- Provide a variety of materials and equipment (e.g., riding toys, low climbing structures)
- Engage child in physical activities that promote balance (e.g., rocking, swinging, rolling, spinning)
- Provide opportunities for child to try different body positions (e.g., bending, twisting)
- Modify activities to ensure participation of child with special needs (e.g., provide ramps or low steps to ensure access to climbing equipment)



#### Some Indicators for Children:

- Walks and runs in circular paths (e.g., around obstacles and corners)
- Crawls through a play tunnel or under tables
- Climbs on play equipment
- Throws large beanbags or ball with some accuracy
- · Catches large balls with two hands
- Kicks ball forward

DOMAIN ONE

Well-Being,

and Motor

Development

**Physical** 

Health.

- · Balances on one foot
- Hops forward on one foot without losing balance
- Jumps on two feet and over small objects with balance and control
- Gallops with skill
- · Pedals consistently when riding tricycle
- Walks up and down stairs, using alternating feet, with assistance

#### Some Strategies for Caregivers:

- Provide safe equipment and environments that vary in skill levels (e.g., tricycles, tires, hoops, balls, balance beam, climbing equipment)
- Teach child new skills (e.g., skip, throw overhand, jump rope, hula hoop, swim)
- Provide activities in which only one side of the body is used at a time (e.g., hopping, standing on one foot)
- Provide opportunities for dance and other movement activities that use both sides of the body (e.g., bending, twisting, stretching, balancing)

# 60 MONTHS TO KINDERGARTEN ENTRY

#### Some Indicators for Children:

- Runs with an even gait and with few falls
- Hops on each foot separately without support
- Maintains balance while bending, twisting, or stretching
- Walks up and down stairs while holding an object in one or both hands
- Moves body into position to catch a ball, then throws the ball in the right direction
- Kicks large ball to a given point with some accuracy
- Able to alternate weight and feet while skipping or using stairs
- Throws a medium-size ball with some accuracy

#### Some Strategies for Caregivers:

 Provide opportunities for child to participate in activities that develop large muscles (e.g., soccer, dance, basketball, freeform play with balls, bicycle riding)

Include child in simple, small physical

chores (e.g., taking out trash, raking leaves)



#### CHILDREN DEMONSTRATE STRENGTH AND COORDINATION OF SMALL MOTOR MUSCLES

#### **BIRTH TO 18 MONTHS**

#### Some Indicators for Children:

- Grasps caregivers' fingers
- Consistently reaches for toys, objects, and bottles with both hands
- Mimics hand clapping or a good-bye wave
- Transfers small objects from hand to hand
- Empties objects from containers
- Picks up object with thumb and forefinger
- Turns pages of large books, often turning multiple pages at the same time
- Makes marks on paper with large writing/ drawing implements (e.g., thick pencil, crayon, marker)

#### Some Strategies for Caregivers:

- Provide opportunities for child to reach for objects
- Provide opportunities for child to grasp and hold a variety of objects
- Play hand games with child
- Give child appropriate finger foods to eat (e.g., dry cereal, cooked vegetables)
- Provide and encourage child to play with bath toys (e.g., scooping and pouring)
- Provide books for child to promote fine motor skills (e.g., turning pages, pointing)

#### 18 TO 36 MONTHS

#### Some Indicators for Children:

- Turns book pages one page at a time, most of the time
- Scribbles with crayons and begins to imitate marks (e.g., a circle)
- Uses a paintbrush
- Folds blanket, cloth diaper, or paper, with assistance
- Pours liquid from small pitcher or cup
- Makes attempts to stack objects
- Opens doors, with assistance, by turning and pulling doorknobs
- Uses some eating utensils appropriately
- Works simple "insert" puzzles (e.g., completes simple puzzle, uses shape sorter box)

- Engage child in scribbling using crayons, chalk, and large pencils
- Provide experiences that support the use of hands in many different positions (e.g., painting at an upright easel)
- Engage child in activities that promote moving fingers individually (e.g., finger plays, typing on a toy keyboard, making music)
- Model uses of writing and drawing in everyday life
- Engage child in playing with and stacking blocks and/or small household objects
- Demonstrate clear and consistent boundaries about harmful objects and situations (e.g., always put child in a car safety seat when traveling in a vehicle)



#### Some Indicators for Children:

- Eats with utensils
- Uses various drawing and art materials (e.g., crayons, brushes, finger paint)
- Copies shapes and geometric designs
- Opens and closes blunt scissors with one
- Cuts a piece of paper on a straight line and on a curve. With blunt scissors, may not cut accurately
- Manipulates small objects with ease (e.g., strings beads, fits small objects into holes)
- Fastens large buttons
- Uses large zippers
- Uses stapler or hole punch
- Completes increasingly complex puzzles (e.g., single, cut-out figures to 10-piece puzzles)
- Writes some recognizable letters or numbers

#### Some Strategies for Caregivers:

- Engage child in activities that strengthen hand grasp (e.g., molding play dough, using a hand held hole punch)
- Encourage child to use pincer grasp of thumb/forefinger (e.g., gluing small pieces of paper, peeling/sticking stickers, picking up small objects with fingers)
- Provide opportunities for child to practice tying, buttoning, and beading
- Spend time with child using a variety of writing materials (e.g., crayons, pencils, markers, paints)
- Demonstrate and provide opportunities for child to use scissors safely
- Modify activities to ensure participation of child with special needs (e.g., attach rubber grips to pencils and pens)

#### 60 MONTHS TO KINDERGARTEN ENTRY

#### Some Indicators for Children:

- Removes and replaces easy-to-open container lids
- Folds paper and makes paper objects (e.g., airplanes, origami), with assistance
- Cuts, draws, glues with materials provided
- Ties knots and shoe laces, with assistance
- Prints some letters in own name
- Buttons large buttons on clothing
- Tears tape off a dispenser without letting the tape get stuck to itself, most of the time
- Puts together and pulls apart manipulatives (e.g., Legos, beads for stringing and sewing, Lincoln Logs) appropriately

#### Some Strategies for Caregivers:

- Involve child in activities using fine motor skills (e.g., setting a table, preparing food, and sorting buttons)
- Play card games in which child must hold, pick up, and turn over cards (e.g., "Old Maid," "Go Fish")
- Provide daily opportunities for child to use art supplies that support fine motor skills (e.g., crayons, chalk, pencils, scissors, glue, stickers)
- Provide small materials to manipulate such as legos, hammer and nails, beads for stringing and sewing
- Play with child stacking blocks and making a variety of structures such as houses, castles, roads, etc.

DOMAIN ONE

Well-Being, Health. and Motor Development



#### Motor Development: Sensorimotor Skills

CHILDREN USE THEIR SENSES: SIGHT, HEARING, SMELL, TASTE, AND TOUCH, TO GUIDE AND INTEGRATE THEIR INTERACTIONS

#### **BIRTH TO 18 MONTHS**

#### Some Indicators for Children:

- Responds by turning toward sound, movement, and touch
- · Focuses eyes on near and far objects
- Enjoys swinging and rocking
- · Calms with caregiver assistance
- Explores the environment with mouth and hands
- Moves objects from one hand to the other
- Coordinates eye and hand movements (e.g., puts objects into large container)
- Explores and responds to different surface textures (e.g., hard top tables, soft cushions)

#### Some Strategies for Caregivers:

- Make sure child receives routine vision and hearing screenings
- Monitor child's environment for noise level (e.g., avoid putting electronic toys in crib, keep loud noises away from infant's ears)
- Place a mobile near infant's crib, but safely out of reach to stimulate vision and other senses
- Provide time daily for child to move freely on the floor in a safe environment
- Gently rock and swing child using your body, rocking chairs, or play structures
- Avoid prolonged periods in highchairs or devices that restrict movement (e.g., mechanical swings, baby carrier)
- Provide materials and objects of various textures, shapes, colors, smells, and sounds
- Talk with child about the colors, sounds, temperatures, tastes, and smells of things during daily activities

- Explain when things are hot and too hot to touch safely; cold and too cold to touch safely
- Sing/play music and encourage movement to the beat of the music

#### 18 TO 36 MONTHS

#### Some Indicators for Children:

- Performs basic creative movements, with adult guidance or alone (e.g., dances to music or rhythm)
- Demonstrates awareness of own body in space (e.g., walks around table without bumping into it)
- Eats food with a variety of textures
- Exhibits eye-hand coordination (e.g., builds with blocks, completes simple puzzles, strings large beads)
- Enjoys climbing, walking up inclines, sliding, and swinging
- Plays with materials of different textures (e.g., sand, water, leaves)

- Provide physical experiences that integrate child's movements with all of the senses (e.g., shadow play, painting with feet, playground equipment)
- Comment positively and specifically about what child is doing during play
- Model movements and invite child to participate (e.g., dance or drum together)
- Provide objects for catching and throwing (e.g., large, soft balls; beanbags)
- Provide sensory materials such as water, snow, mud, or sand for children to explore
- Avoid sensory confusion with scented items that are not made for the mouth (e.g., scented markers, scented play dough)



#### Some Indicators for Children:

- Physically reacts appropriately to the environment (e.g., bends knees to soften a landing, moves quickly to avoid obstacles)
- Demonstrates concepts through movement (e.g., imitates an animal through movement, sounds, dress, dramatization, dance)
- Improves eye-hand coordination (e.g., catches a bounced ball)
- Practices sensory regulation by pushing objects, climbing short ladders, swinging on a swing, and sliding

#### Some Strategies for Caregivers:

- Play word games and sing songs that use the body
- Set up an obstacle course of chairs, sticks, boxes and give directions (e.g., "Go over the box, under the chair, and beside the stick.")
- Provide opportunities for child to explore natural surroundings
- Expose child to a variety of different types of musical sounds, rhythms and patterns
- Provide opportunities to experience new tastes, textures, and smells (e.g., variety of fruits and vegetables)

#### Some Indicators for Children:

- Hits a medium-size ball (6" to 8") with a bat with some consistency
- Catches a ball thrown from a distance of five to ten feet

60 MONTHS TO KINDERGARTEN ENTRY

- Manipulates simple puppets
- Carries a glass of water or juice across the room without spilling it
- Enjoys vigorous, active play combined with social contact and game rules (e.g., freeze tag, hide and seek, snow play)

- Provide play opportunities that involve eyehand coordination (e.g., a ball and/or bat)
- Provide opportunities for children to explore special relationships by playing games with other children
- Explore foods from a variety of tastes and textures
- Provide safe and supervised opportunities for child to try a variety of activities with limited sensory input (e.g., using headphones, blindfold, and gloves)
- Provide opportunities for play and games with other children using sensory instructions



# GOAL 4

#### Physical Development: Physical Fitness

#### CHILDREN DEMONSTRATE THE STAMINA AND ENERGY TO PARTICIPATE IN DAILY ACTIVITIES

#### **BIRTH TO 18 MONTHS**

#### Some Indicators for Children:

- Shows alertness during waking periods
- Lifts head, makes facial expressions
- Sustains physical activity for at least three to five minutes at a time (recognizing the unique capabilities of the child)
- Initiates active play, exploring and interacting with environment
- Sustains strength for increased periods of time as child ages

#### Some Strategies for Caregivers:

- · Provide child with several hours of unstructured movement every day
- Model daily physical activities (e.g., walking, running, lifting)
- Provide child with regular nap and bedtime routines
- Play games together that require movement and physical activity
- Place young infant with tummy on the floor to strengthen muscles
- Stimulate child with sound and facial expression to solicit response

#### 18 TO 36 MONTHS

#### Some Indicators for Children:

- Participates actively in games, outdoor play, and other forms of physical movement
- Runs spontaneously across the room or yard
- Engages in unstructured physical activities for at least 60 minutes and up to several hours each day
- Sustains physical (aerobic) activity for at least 15 minutes at a time, for at least 30 minutes each day
- Sleeps well, awakening rested and ready for daily activities

- Provide child with a minimum of 60 minutes of physical activity throughout each day
- Provide a safe and inviting play area that encourages movement, balance, and climbing
- Provide common objects for structured physical activity (e.g., child-size equipment, musical instruments, active follow-along songs and basic rhythms)
- Provide child with daily calm and rest periods or nap times
- Limit child's screen time (watching TV and videos, playing computer games) to no more than two hours of quality children's programming in each 24-hour period
- Go on daily short walks with child



#### Some Indicators for Children:

- Carries light objects, bags, or backpack for a short distance
- · Repetitively practices new skills
- Engages in at least 60 minutes, and up to several hours of unstructured physical activity on a daily basis
- Engages in physical activities for a total of at least 60 minutes each day, sustaining physical activity for at least 15 minutes at a time

#### Some Strategies for Caregivers:

- Provide a variety of daily opportunities for child to engage in non-competitive physical activities
- Provide 60 minutes of physical activities each day
- Make physical activity fun (e.g., set up a simple and safe obstacle course outside or inside where child climbs over, under, and through things; incorporate movement to music)
- Provide balance between stimulating and restful activities

#### Some Indicators for Children:

Runs 50 to 75 yards without stopping

60 MONTHS TO KINDERGARTEN ENTRY

- Engages in physical activities for at least 60 minutes throughout each day
- Initiates physical activities (e.g., movement games with other children, dancing to music)

#### Some Strategies for Caregivers:

- Provide opportunities for child to engage in daily physical activities (e.g., carrying light groceries, sweeping the floor)
- Engage child in activities that require some physical exertion
- Provide opportunities for child to reach new physical goals (e.g., hopping on one foot repeatedly, jumping over small boxes)
- Encourage child to reach and exceed personal goals rather than to compete with others
- Be an energetic role model for physical fitness

Physical
Well-Being,
Health,
and Motor
Development



#### GOAL 5

#### CHILDREN ENGAGE IN A VARIETY OF PHYSICAL ACTIVITIES

#### **BIRTH TO 18 MONTHS**

#### Some Indicators for Children:

- Attempts new gross and fine motor activities, often with assistance
- Demonstrates willingness to try new games and toys
- Shows excitement when toys and objects are used in play
- Participates in simple movement games

#### Some Strategies for Caregivers:

- Provide a variety of materials and toys for child to explore and play with
- Rotate toys and materials on a regular basis
- Show enthusiasm and encouragement when child tries new motor activities
- Engage child in simple movement games like "So Big," "Pat-a-cake," "Ring around the Rosie," etc.
- Encourage child to play both inside and outside on a daily basis
- Share child's excitement about and enjoyment of physical activities
- Incorporate play into child's daily activities
- Avoid screen time for child younger than 2 years old
- Model physical fitness

#### 18 TO 36 MONTHS

#### Some Indicators for Children:

- Attempts new activities that require physical movement, without adult assistance
- Participates actively in games, dance, outdoor play, and other forms of exercise
- Develops a sense of games and rules in games like hide and seek and tag

- Talk with child about the positive effects of exercise
- Model enthusiasm for a variety of physical activities
- Provide support as child attempts an activity that is challenging
- Play a variety of active games with child (e.g., tag or a simple and safe obstacle course)
- Limit child's screen time (watching TV and videos, playing computer games) to no more than two hours of quality programming each day
- Move to music or sing songs with child that involve physical movement
- Engage child in playing games with other children





#### Some Indicators for Children:

- Participates in different physical activities (e.g., walking, climbing, playing in snow, throwing, dancing) with enthusiasm
- Incorporates various physical activities while transitioning from one place to another (e.g., marches between the kitchen and the bathroom)
- Participates in cooperative games with peers

#### Some Strategies for Caregivers:

- Engage child in group exercise times/ activities (e.g., bike rides, family walks, sledding)
- Engage child in different kinds of physical activities (e.g., throwing balls, climbing playground equipment, helping with chores, dancing)
- Provide child the opportunity to play in different settings (e.g., neighborhood park with outdoor play equipment, play groups with other children)

#### Some Indicators for Children:

Regularly participates in physical activity (e.g., walks, dances, plays organized or informal sports)

60 MONTHS TO KINDERGARTEN ENTRY

- Helps with physical chores (e.g., raking leaves, sweeping the floor, carrying laundry, putting away toys)
- Participates in cooperative games with peers

#### Some Strategies for Caregivers:

- Provide opportunities for child to play song games incorporating music, movement, and social interaction
- Participate in regular physical activities with child (e.g., swimming, walking, skating, hiking, playing ball, drumming, skiing)
- Provide opportunities for child to participate in activities that require new skill development

DOMAIN ONE **Physical** Well-Being, Health, and Motor **Development** 



#### Health and Personal Care: Daily Living Skills

#### CHILDREN DEMONSTRATE PERSONAL HEALTH AND HYGIENE SKILLS

#### **BIRTH TO 18 MONTHS**

#### Some Indicators for Children:

- Relaxes during bathing routines
- Responds to vocalizations during diaper changing routines
- · Washes and dries hands, with assistance
- Begins to brush gums and teeth with assistance
- Indicates needs and wants such as hunger or a dirty diaper

#### Some Strategies for Caregivers:

- Establish on-going and regular medical and dental homes for child and make sure child receives routine preventative care
- Make sure child receives all age-appropriate immunizations
- Talk with child about what you are doing when bathing, diapering, dressing, and cleaning
- Establish hygiene routines and model them (e.g., washing hands before eating, brushing teeth)
- Make bath time enjoyable (e.g., provide safe bath toys, sing songs, tell stories)
- Understand and recognize typical signs of illness or discomfort in child and respond appropriately, seeking assistance as needed (e.g., teething, earache, diaper rash, diarrhea)

#### 18 TO 36 MONTHS

#### Some Indicators for Children:

- Uses tissue to wipe nose, with assistance
- Indicates wet or soiled diaper by pointing, vocalizing, or pulling at diaper when prompted
- Shows interest in toilet training and can use toilet regularly by 36 months, with assistance
- Washes and dries hands at appropriate times, with minimal assistance (e.g., after diapering/toileting, before meals, after blowing nose)
- Communicates with caregiver when he/she is not feeling well
- · Participates in bathroom routines
- Cooperates and assists caregiver with tooth brushing

- Model and practice proper hand washing and drying with child
- Support child's efforts in toileting, brushing teeth, bathing, and washing hands
- Show child how to clean up after self, acknowledging when he/she does clean up
- Talk with child about health rules (e.g., cover mouth when coughing, throw away soiled tissues in wastebasket)
- Model words to describe symptoms of illness (e.g., "I feel hot." "My tummy hurts.")
- Have a set of clean clothes always ready for child to change into



# DOMAIN ONE

Physical
Well-Being,
Health,
and Motor
Development

#### **36 TO 60 MONTHS**

#### Some Indicators for Children:

- Uses tissue to wipe own nose and throws tissue in wastebasket
- Takes care of own toileting needs
- Washes and dries hands before eating and after toileting, without assistance
- Cooperates and assists caregiver with tooth brushing
- Identifies health products (e.g., shampoo, toothpaste, soap)
- Covers mouth when coughing
- Recognizes and communicates when experiencing symptoms of illness
- Understands the need for and participates in care for acute and chronic illness

#### Some Strategies for Caregivers:

- Provide opportunities for child to select personal hygiene items for self and others (e.g., select own toothbrush, washcloth)
- · Make a place for child's personal grooming
- Provide child with enough time to take care of personal hygiene
- Provide opportunities for child to interact with health care workers (e.g., dentist, nurse, health aide, doctor)

#### 60 MONTHS TO KINDERGARTEN ENTRY

#### Some Indicators for Children:

- Brushes teeth and attempts flossing with supervision, and then allows assistance to complete process
- · Washes face, without assistance
- Covers mouth and nose when coughing and sneezing with elbow or tissue

- Encourage child to verbalize why personal hygiene is important
- Demonstrate and explain the importance of hygiene for good health
- Show child difference between candy and pills, food and non-food items (e.g., drug abuse concerns)

#### Health and Personal Care: Daily Living Skills

#### GOAL 7

#### CHILDREN PRACTICE BASIC PERSONAL CARE ROUTINES

#### **BIRTH TO 18 MONTHS**

#### Some Indicators for Children:

- Indicates anticipation of feeding on seeing breast, bottle, or food
- Assists caregiver with holding bottle, later grasps a cup, then eats with fingers
- Demonstrates increasing ability to selfsoothe and fall asleep
- Removes loose clothing (e.g., socks, hats, mittens)
- Assists with undressing, dressing, and diapering

#### Some Strategies for Caregivers:

- Respond positively and promptly when child indicates need (e.g., need for food, diaper change, blanket)
- · Model basic personal care routines
- Provide opportunities for older child to select safe foods and feed self
- Provide child-size eating utensils and cups with lids
- Transition to regular cup starting at 12 months of age
- Provide child with a safe and comfortable sleeping environment
- Provide older babies with a consistent bedtime routine and schedule
- Wash your hands and child's hands frequently to help prevent the spread of colds and viruses
- Provide oral health care (brushing teeth and gums)

#### 18 TO 36 MONTHS

#### Some Indicators for Children:

- Feeds self with spoon without assistance
- · Washes hands with assistance
- Demonstrates interest in changing clothes when wet or muddy
- Participates in putting on shoes and socks
- Dresses and undresses completely, with assistance
- Uses personal care objects correctly and regularly, sometimes with assistance (e.g., drinks from open cup, brushes hair, brushes teeth)
- Participates in sleeping routines such as getting and arranging his/her bedtime comfort items

- Provide opportunities for child to participate daily in personal care (e.g., choose clothes to wear, use tooth brush, get dressed)
- Provide opportunities for child to be responsible for personal belongings (e.g., hanging up own jacket)
- Provide easy on/off clothing to allow child chance to practice personal care
- Read with child and practice other calming routines at bedtime
- Be aware of culturally based personal care strategies used by families to promote interdependence



DOMAIN ONE

Well-Being,

and Motor

Development

**Physical** 

Health.

#### Some Indicators for Children:

- Feeds self with fork and spoon, without assistance
- Washes hands independently with frequency
- Gets drink of water from appropriate tap, without assistance
- Dresses and undresses with minimal help
- · Chooses own clothes to wear, when asked
- Puts shoes on, without assistance
- Decides, with few prompts, when to carry out self-help tasks (e.g., to wash hands when dirty and before meals)
- · Chooses to rest when he/she is tired
- Participates in helping younger siblings with personal care routines

#### Some Strategies for Caregivers:

- Offer plenty of guidance and opportunities for child to take care of self (e.g., put on own coat, clean up after spills and messy projects)
- Give child enough time to take care of personal needs such as zipping and unzipping coat
- Help child recognize personal signs of fatigue and need for rest
- Provide opportunities for child to help younger siblings and other children with appropriate personal care routines
- Demonstrate clear and consistent boundaries about harmful objects and situations (e.g., always put child in car safety seat when traveling in a vehicle)
- Permit child to brush own teeth; caregiver brush after child

#### 60 MONTHS TO KINDERGARTEN ENTRY

#### Some Indicators for Children:

- Uses fork, spoon, and (sometimes) a blunt table knife
- Pours milk or juice easily and with minimal spills
- Dresses and undresses in easy pull-on clothes, without assistance
- Ties single knot in shoelaces, with assistance
- · Brushes and combs hair, with assistance
- Helps select clothes appropriate for the weather

- Talk with child about positive personal care routines
- Provide opportunities for child to practice personal care (e.g., dressing, brushing hair, brushing teeth)
- Provide opportunities for child to take responsibility for own special personal care (e.g., eyeglasses, hearing aids)
- Provide opportunities to model care routines with dolls or other toys



#### Health and Personal Care: Nutrition

#### CHILDREN EAT A VARIETY OF NUTRITIOUS FOODS

#### **BIRTH TO 18 MONTHS**

#### Some Indicators for Children:

- Breast-feeds, if appropriate for family preferences and circumstances (breastfeeding is recommended by American Academy of Pediatrics for a minimum of one year, when possible)
- Regulates the speed and intensity with which he/she eats
- Consumes a variety of nutritious foods from all food groups, after 6 months of age
- Explores food with fingers, after 6 months

#### Some Strategies for Caregivers:

- Provide an environment that is supportive of breast-feeding
- Plan feeding times and practices around the individual cultural and feeding needs of child (e.g., if breast-feeding, use of breast milk or if bottle feeding, use of formula)
- Follow child's cues for when he/she is full or hungry
- Eliminate soda pop, junk food, and other foods with excess sugar from child's diet
- Treat meal times as an opportunity to help child enjoy food and become independent in feeding
- Model nutritious eating habits
- Provide child with nutritious foods and snacks, including foods from various cultures
- Communicate with other caregivers about food allergies and provide a safe food environment for child
- Provide plenty of water rather than juice or sweetened drinks

#### 18 TO 36 MONTHS

#### Some Indicators for Children:

- Begins to recognize and eat a variety of nutritious foods
- Distinguishes between food and non-food items
- Makes personal food choices among several nutritious options
- Tries new foods when offered
- Consumes age appropriate amounts of nutritious beverages (e.g., water, milk, occasional 100% juice)

- Establish regular meal and snack times in daily schedule
- Prepare and provide a variety of nutritious snacks and meals from child's own cultural background and other cultures; avoid soda pop and junk food
- Talk with child about how food and water help us to be healthy
- When adding a food to the menu that is new to child, include other foods that are child's favorites
- Encourage child to drink plenty of water throughout the day
- If child has food allergies, talk with him/her about healthful food choices that fit his/her needs



#### Some Indicators for Children:

- Participates in preparing nutritious snacks and meals
- Chooses to eat foods that are better for the body than others, with assistance
- Passes food at the table and takes appropriate sized portions, or other culturally-specific family serving style

#### Some Strategies for Caregivers:

- Engage child in shopping for nutritious food (e.g., have child help pick out fruit or pick berries)
- Talk with child about food choices in relation to allergies, religion, culture, family choices, and overall health
- Avoid soda pop and junk food
- Feed child small amounts frequently rather than large amounts three times a day
- Involve child in planting, growing, and harvesting a vegetable garden
- Involve child in family and community subsistence activities (e.g., gathering plants and berries, fishing, hunting)
- Provide opportunities for child to help prepare nutritious meals and snacks
- Discuss food likes and dislikes during meal times
- Show child how to wash fruits and vegetables and explain why

#### Some Indicators for Children:

 Explains the primary function of certain foods (e.g., milk helps build strong bones)

60 MONTHS TO KINDERGARTEN ENTRY

- Recognizes foods from different food groups, with assistance
- Provides simple explanations for own and others' food allergies

#### Some Strategies for Caregivers:

- Engage child in the preparation, serving, and eating of nutritious foods
- Talk with child about why certain foods are more nutritious than others (e.g., fruit is more nutritious than candy)
- · Keep nutritious food at home
- Provide small family style dining rather than eating in isolation or in large institutional/ cafeteria settings
- Model healthy eating habits
- · Identify edible plants or berries with child
- Identify and discuss healthy foods vs. non-food items with child



Physical
Well-Being,
Health,
and Motor
Development



#### Safety: Safe Practices

# CHILDREN MAKE SAFE CHOICES, AVOIDING HARMFUL OBJECTS AND SITUATIONS

#### **BIRTH TO 18 MONTHS**

#### Some Indicators for Children:

- Responds to cues from caregivers about warnings of danger
- Shows recognition of the difference between primary caregivers and strangers
- Reacts when caregiver says "no" but may need assistance to stop unsafe behavior

#### Some Strategies for Caregivers:

- Provide constant close adult supervision and guidance
- Dress child appropriately for the weather conditions
- Put infant to sleep on his/her back
- Provide a safe "child-proof" environment (e.g., keep choking hazards and poisons out of child's reach, cover electrical outlets)
- Demonstrate clear and consistent boundaries about harmful objects and situations (e.g., always use car safety seats, life jackets, and bicycle helmets when traveling)
- Explain when things are hot and too hot to touch safely; cold and too cold to touch safely
- Understand the risk factors and signs of child abuse and neglect and respond appropriately

# appropriately

#### 18 TO 36 MONTHS

#### Some Indicators for Children:

- Begins to avoid dangers (e.g., hot stoves, sharp knives) but cannot be relied upon to keep self safe
- Knows to hold caregiver's hand when walking in public places
- Identifies safe adults
- Wears appropriate clothing for the conditions
- Tells adult when someone hurts him/her or makes him/her feel bad

- Provide constant close adult supervision and guidance
- Teach child guns are not toys; they are for adults only
- Use poison symbols in classroom and at home and teach child what they mean
- Talk with child about harmful objects and substances
- Teach child to tell an adult if he/she is afraid, has been hurt by an adult or another child, or sees something that is not safe
- Keep guns unloaded, locked up and out of reach
- Introduce child to safety personnel and places (e.g., firefighters, fire stations, health clinics, health aides, Village Public Safety Officers (VPSOs), doctors and hospitals)
- Teach child that he/she is strong and capable, and can count on you to keep him/ her safe
- Demonstrate clear and consistent boundaries about harmful objects and situations (e.g., always put child in car safety seat when traveling in a vehicle)
- Assist child in dressing appropriately and keeping on appropriate dress for climate



DOMAIN ONE

Well-Being,

and Motor

Development

**Physical** 

Health.

#### Some Indicators for Children:

- Uses safe behaviors indoors and outdoors
- Communicates to peers and adults when sees dangerous behaviors (e.g., throwing rocks on the playground)
- · Uses helmets when riding toys
- Carries scissors and pencils with points down to avoid accidents
- Looks both ways before crossing street or road, and knows to cross with adult assistance
- Recognizes danger and poison symbols and avoids those objects or areas
- Does not touch or take medicine without adult assistance but knows that medicine can improve health when used properly
- Understands the difference between "safe touch" and "unsafe touch"
- Identifies appropriate clothing and skin protectant for various weather conditions

#### Some Strategies for Caregivers:

- Provide constant close adult supervision and guidance
- Participate in discussions with firefighters about fires and safety precautions
- Read stories in which children face harmful situations and discuss how they deal with them
- Provide puppets, role-play materials and songs/rhymes that help child focus on who and what can be trusted
- Be vigilant about appropriate clothing and skin protection
- Provide role-playing situations for child to practice personal safety
- Demonstrate clear and consistent boundaries about harmful objects and situations (e.g., always put child in car safety seat when traveling in a vehicle)
- Keep guns away from child
- Become familiar with the risk factors and signs of child abuse and neglect

#### 60 MONTHS TO KINDERGARTEN ENTRY

#### Some Indicators for Children:

- Does not accept rides, food, or money from strangers
- Understands that some practices may be personally dangerous (e.g., smoking, drinking alcohol, playing with matches, contact with germs and blood)
- Identifies local hazards (e.g., thin ice, wildlife, dogs, moving water, guns)
- Identifies adults who can assist in dangerous situations (e.g., parent, teacher, police officer)

- Provide constant close adult supervision and guidance
- Participate with child in community health and safety programs (e.g., local and tribal clinics, dentist, doctor, veterinarian, firefighter, police officer)
- Discuss safety practice with child (e.g., crossing streets, medicine is not candy, guns are for adults, avoiding strange dogs and wild animals)
- Teach child to recognize lures that predators may use to neutralize a child's "personal alarm system" in order to harm the child (e.g., affection, authority, bribery)
- Take neighborhood walks with child, look for and discuss potentially dangerous situations

situations			

#### Safety: Rules and Regulations

# CHILDREN DEMONSTRATE AWARENESS AND UNDERSTANDING OF SAFETY RULES

#### **BIRTH TO 18 MONTHS**

#### Some Indicators for Children:

- Reacts and responds to caregivers words or actions; can be distracted from unsafe behavior with words, physical prompts, or signal from adult but require constant supervision and guidance (e.g., stops unsafe activity when told "stop")
- Follows some consistently set rules and routines

#### Some Strategies for Caregivers:

- Provide a safe "child-proof" environment (e.g., cover electrical outlets, keep poisons and items which might cause choking out of child's reach)
- Make sure that child uses age- and weightappropriate car safety seat when riding in vehicles
- Model appropriate use of safety equipment (e.g., always wear a seat belt, bike helmet)
- Use personal flotation devices while in all types of boats

#### 18 TO 36 MONTHS

#### Some Indicators for Children:

- Displays recognition of the rules, though may not always follow them
- Anticipates consequences for not following rules
- Pays attention to safety instructions, with assistance (e.g., cooperates when told, "I need to hold your hand when we cross the street.")

- Talk with child about the importance of wearing helmets while riding a tricycle
- Provide helmets for all people riding bikes, snow machines, 4-wheelers, etc.
- Use teachable moments to demonstrate safety in the community (traffic, wild animals, staying with the group)
- Comment positively when child behaves safely
- Demonstrate, explain, and provide opportunities for child to practice safety around bodies of water (e.g., lakes, oceans, rivers)
- Use teachable moments to demonstrate boating safety; provide personal flotation devices for all boating participants
- Provide frequent reminders about safety rules (e.g., "Stay with an adult in new places.")



DOMAIN ONE

Well-Being,

and Motor

Development

**Physical** 

Health.

#### Some Indicators for Children:

- Understands and anticipates the consequences of not following rules
- Identifies safety signs posted around the classroom and home
- Follows emergency drill instruction (e.g., fire, earthquake, tsunami, bomb, lockdown)
- Follows basic safety rules, with assistance (e.g., bus, bicycle, boats, planes, playground, crossing the street, stranger awareness, using sidewalk, boardwalk, dock)
- Initiates getting buckled into age- and weight appropriate car safety seat in vehicles
- Puts on or asks for helmet before riding a bicycle or other wheeled toy

#### Some Strategies for Caregivers:

- Discuss safety rules with child (e.g., holding hands in crowds, around small aircraft, wearing a personal flotation device, wearing a bike helmet)
- Talk with child about fire safety (e.g., "Give matches and lighters to an adult.")
- Provide opportunities for child to practice appropriate emergency drills (e.g., fire, earthquake, bomb)
- Provide basic safety equipment for all of child's activities
- Provide opportunities for child to learn and practice water safety
- Discuss safety rules regarding wilderness and animal safety (e.g., guns, motor craft, matches, propane, and water safety)
- Model safe practices (e.g., personal flotation, helmets, fire safety)

#### 60 MONTHS TO KINDERGARTEN ENTRY

#### Some Indicators for Children:

- · Consistently follows safety rules
- Understands why emergency drills are important
- Explains how to get help in emergency situations (e.g., calling 911, finding a police officer or responsible adult)
- Demonstrates safety rules as engages in dramatic play (e.g., "Tell your doll to keep his fingers away from the hot stove so he does not get hurt.")

- Provide opportunities for child to observe traffic safety rules as he/she travels in motor vehicles and public transportation
- Show and tell child how to call 911 in an emergency situation
- Practice a fire/emergency exit plan for your home; teach the child where to meet the family after exiting the home

•	Identify different people child can ask for
	help in an emergency situation (e.g., police
	officer, health aid, EMT, librarian, bus driver

# **Social and Emotional Development**

# I. Introduction

By nature, human beings are social creatures. Throughout all phases of life, people interact with one another. Learning how to be around others is essential for children because they construct knowledge about their world through social interaction. Healthy children in all cultures form early attachments with significant adults. These relationships form the foundation for later emotional, social, linguistic, and cognitive development. For families and cultural communities, the concept of being well educated includes social and emotional development, since it is a key to learning.

Even though emotions are a universal human phenomenon and social behavior is observed constantly in the world around us, social and emotional development is difficult to define and measure. The challenges stem from: (a) the broad range of behaviors and concepts included within social and emotional development; (b) the difficulty of assessing processes that are primarily internal and, therefore, not always visible; and (c) social and emotional variability according to cultural and situational context. Nonetheless, there is agreement that social and emotional development serve as the foundation for relationships and interactions that give meaning to children's experiences in the home, at school, and in the larger community. Brain research consistently supports the importance of the first five years as the critical years for developing the necessary social and emotional skills.

# **II. Rationale**

Social and emotional development is correlated with children's overall success in school and in life. During the early years, children primarily interact with their parents, guardians, other family members, primary caregivers, and a limited number of peers. These relationships play a central role in fostering children's social and emotional well-being, providing a sense of stability and belonging, and allowing children to make the most of learning opportunities. Successful social and emotional development requires secure, consistent, responsive, as well as physically and emotionally nurturing relationships. With guidance and through playful interactions, children develop skills to cooperate, negotiate, lead and follow, be a friend, and express their feelings in a socially and culturally acceptable manner. These skills also include the ability to read body language, to communicate non-verbally, and to be sensitive to others' feelings. Young children can also begin to have experiences that assist them with looking at situations through another person's perspective.

Forming warm, responsive bonds and intimacy with others has been found to protect children emotionally from negative effects associated with poverty, violence in the home or the community, parental depression, and other stressors that endanger mental health and social adjustment.

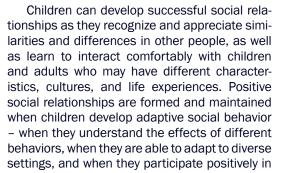
# III. General Definitions

Children's social and emotional development is defined as their ability and desire to interact effectively with adults and other children. Social development and emotional development are closely interrelated; skills in each are acquired in a relatively predictable sequence. For example, children establish warm and responsive interactions with adults before they develop skills such as self-concept and self-control. These skills typically precede the development of relationships with peers and groups.

# **Social Development**

Young children's ability to form and sustain social relationships with adults and other children is at the heart of their social development. Children's social relationships with adults can be understood in terms of children's ability to trust and interact easily with adults, as well as their ability to recognize adult roles. Children look to adults for guidance, cues, and information on how to act, think, and feel.

As children grow, their ability to establish relationships with their peers also influences how children view themselves and the world. As children build positive friendships, they learn to cooperate, to form and maintain relationships, and to negotiate in a consistent and positive manner. Meaningful play experiences offer children key opportunities to practice their social skills of cooperation, compromising, taking turns, etc. Cooperation with peers implies an understanding of other children's rights and the ability to balance one's own needs with those of others.



group activities. Finally, social competence is demonstrated when children show empathy by understanding, respecting, and showing sensitivity towards children who have similarities and differences in comparison to themselves.

It is important to bring children to events in

the community so they can learn about social

interactions in the crucial early years of develop-

ment. Many communities throughout Alaska hold

annual social events that celebrate community and culture. These events provide opportunities for social and emotional development, as well as opportunities for children to develop their identity as young members of their communities and culture. These events may include Fourth of July celebrations across the state, the State Fair. Camai Dance Festival in Bethel, Celebration in Juneau, Nulakatag and Kivgig in Barrow, Alaska Federation of Natives Convention in Anchorage or Fairbanks, Crab Festival in Kodiak, pow-wows or potlatches in various locations, as well as numerous other gatherings throughout the state. Larger urban areas of the state offer a variety of cultural and social activities for young children and their families. Many communities in the rural areas hold local events for dances and potlucks as well. Social events and gatherings promote and reflect the values of community

strengthen their identity.

and sharing, which help children form positive connections with others and

# **Emotional Development**

Important emotional skills for children include their ability to recognize and express their own feelings and to understand and respond to the emotions of others. Central to the understanding of emotional development is the construct of self-concept, or children's overall perception of self, including traits, habits, abilities, motives, and social roles. As children acquire self-concept, they are beginning to answer the question, "Who am I?" Another aspect of emotional development is self-efficacy, which is the belief that one can succeed in accomplishing what one sets out to do. Self-efficacy creates feelings of self-confidence and positive emotions that children need to be successful in learning tasks at home and at school.

Emotional development includes understanding emotions and the ability to manage or regulate them in both personal and social contexts. Emotional well-being includes children's ability to understand their emotions and effectively and appropriately express their attitudes, and their feelings. Emotional expression includes expressing primary emotions (e.g., joy, anger, fear), emotions linked to sensory stimulation (e.g., disgust, delight, horror), and self-appraisal emotions (e.g., pride, shame, guilt).

IV. Supporting Individual Differences

All children develop within their own family, social, and cultural experiences, which makes them unique. The wealth of cultures in Alaska has contributed to the great diversity in our state, therefore children should learn to function in and appreciate other cultures in addition to their own. Today's children must develop respect and appreciation for people with ideas and experiences that are both similar to and different from their own. Differences include a

variety of abilities and unique characteristics that should be respected.

One's identity is shaped by many factors including gender, race, cultural and family background, language, religion, abilities, life experiences, and circumstances. Young children need to develop a positive sense of their own identity as well as a respect for others' identities. The more families can value and honor their culture the better their children will be able to develop positive identities. Family and cultural stories help children build strong and positive identities. especially if their culture is different from the predominant culture in their region. Early childhood educators should also include all children's cultures as much as possible in the learning environment to help foster positive identities, which leads to academic success.

Temperament styles also impact children's social and emotional skills and the strategies early childhood educators use to help them gain appropriate social skills. For more information about temperaments and learning dispositions see the "Approaches to Learning" domain pg. 90.

Children who have disabilities, developmental delays, or who are at risk for developmental delays or behavioral health challenges may require special attention to promote their social and emotional development. For example, some





children with special social and emotional needs may face particular challenges in developing successful peer relationships. Children with even mild delays tend to participate less in sustained play, spend more time alone when other children are playing, express more sadness when playing (or not being allowed to play) with other children, get angry more, and use less effective conflict resolution strategies. Since positive social interactions and emotional expression are vital, some children may need direct (or extra) assistance in building these skills. Diagnosis and intervention for developmental delays are critical. Young children's social and emotional behavior can be enhanced by early intervention efforts that provide center-based or homebased social and mental health services and family support.

Early childhood educators need to appreciate and respect children's unique characteristics and the diverse contexts in which children develop. The values and practices of each child's family, community, and culture shape the feelings, knowledge, and expectations that influence social and emotional development. As a consequence, children's social interactions, communication patterns, and play interests vary. Social and emotional development is dependent upon the match between children's feelings, expressive behaviors, and the expectations of the social situation in which they find themselves. Therefore, environments for young children should provide diverse, non-stereotyping atmospheres in which cultural, ethnic, racial, linguistic, age, gender, and ability differences are embraced and respected. Caregivers can also help children identify negative stereotypes when they cannot be avoided, for example in the media and advertisements.

# V. Global Strategies


Because children's social and emotional development are linked to the environments, cultures, and relationships in which they grow and learn, parents and caregivers play the primary role in shaping children's positive social and emotional development.

Inappropriate use of media/screen time (e.g., TV, videos, computer and video games) can negatively impact children's social and emotional development by contributing to aggressive behavior, desensitization to violence, nightmares, and fear of being harmed. The American Academy of Pediatrics (AAP) recommends discouraging screen time for children younger than

2 and encouraging interactive activities that will promote brain development (e.g., playing, talking, singing, telling stories, and reading together). For older children, the AAP recommends that caregivers limit children's total media and screen time (computer games, TV, videos, etc.) to no more than 1 to 2 hours per day of quality children's programming.

The following strategies should be used for all children from birth to school entry to encourage positive social and emotional development. The following examples of strategies will help to ensure that all children receive learning experiences that meet their unique needs:

- Be sensitive, responsive, and playful as well as physically and emotionally available to children
- Promote trust, security, and exploration through nurturing relationships and safe, consistent, and stimulating environments
- Help children learn to accept, understand, and manage their emotions
- Offer an assortment of culturally appropriate activities, experiences, and materials that represent diversity
- Encourage acceptance and appreciation of family culture
- Build strong relationships with families in order to support children
- Consider the most appropriate means of communicating with parents including personal contact, phone, letters, radio (CB or VHF), or community gatherings such as potlucks
- Strive for an environment that respects all people and is free of bias
- Engage children in playing and interacting successfully with peers and adults
- Build on what children know and can do well
- Model and teach appropriate conflict resolution and problem-solving skills
- Seek advice from medical and developmental experts when concerned about children's development and behavior
- Become familiar with the risk and reporting factors and signs of child abuse and neglect





Social Development: Interactions with Adults

# GOAL 11 CHILDREN TRUST AND INTERACT COMFORTABLY WITH FAMILIAR ADULTS

#### **BIRTH TO 18 MONTHS**

#### Some Indicators for Children:

- · Quiets when comforted
- · Shows preference for primary caregivers
- Establishes and maintains interactions with caregivers
- Imitates familiar adults' gestures and sounds
- Shows affection for adults through facial expressions and gestures
- Uses body movements to initiate social interactions (e.g., pats adult's face)
- Explores environment with guidance
- Distinguishes between familiar and unfamiliar adults (e.g., prefers comfort from familiar adult)
- Exhibits separation anxiety by crying when caregiver is not in sight or clinging to caregiver in the presence of strangers (separation anxiety increases over time and then diminishes)

#### Some Strategies for Caregivers:

- Hold, cuddle, hug, smile, and laugh with child
- Consistently and promptly respond to child's needs for comfort and reassurance
- Respond to child's cues and movements
- Talk with and sing to child frequently, especially during feeding and diaper changes
- Tell stories, read, and look at books with child in ways that foster feelings of trust and security
- Give child sense of security when around unfamiliar adults
- Model open and trusting interactions
- Show respect for child and everyone in his/ her environment
- Provide environment with trustworthy adults

#### 18 TO 36 MONTHS

#### Some Indicators for Children:

- Establishes an attachment or bond with a consistent adult other than the primary caregiver
- Demonstrates feeling safe with significant adults by seeking them in uncomfortable or dangerous situations
- Imitates adult activities (e.g., pretends to fish or cook, "reads" next to adult who is reading)
- Initiates interactions and play with adults
- Responds appropriately to adults' verbal greetings
- Communicates with adults about recent activities

- Respond to child's emotional and physical needs, as well as their verbal and nonverbal communications
- Show empathy and understanding to child
- Listen carefully and with interest to what child says and expand on the message
- Help child manage feelings of distress
- Provide opportunities for child to interact with familiar and trustworthy adults



**DOMAIN TWO** 

Social and

**Emotional** 

**Development** 

# Some Indicators for Children:

- Separates with assistance from significant adults without demonstrating a great deal of anxiety (younger child may need extra help)
- Expresses affection for significant adults
- Approaches adults for assistance and offers to assist adults
- Carries out actions to please adults at times
- Expresses feelings about adults (e.g., "I love Auntie.")

### Some Strategies for Caregivers:

- Establish one-on-one time when child can confide in caregiver on a daily basis (e.g., at bedtime or after dinner)
- Use positive behavior and words when separating from child
- Model, explain, and provide opportunities for child to interact appropriately and respectfully with adults
- Reinforce and acknowledge child's positive behavior with adults
- Only make promises to child that you can keep
- Be honest with child
- Play with child, following child's lead

#### Some Indicators for Children:

 Interacts easily with familiar adults in the community (e.g., custodian, next-door neighbor, doctor, bus driver)

60 MONTHS TO KINDERGARTEN ENTRY

- Shows confidence and positive feelings about relationships with significant adults in addition to primary caregivers (e.g., teachers)
- Confides in at least one adult
- Interacts with adults respectfully and appropriately (e.g., does not interrupt when adult is speaking)
- Demonstrates knowledge of culturally specific communication styles and their appropriate uses

- Talk with child about his/her feelings
- Support and validate child's feelings
- Engage in meaningful conversations with child, following child's cues

•	Model and explain why it is important to be
	respectful to adults in a variety of settings
	and contexts

Social Development: Interactions with Adults

# GOAL 12 CHILDREN SEEK ASSISTANCE FROM ADULTS WHEN NEEDED

#### **BIRTH TO 18 MONTHS**

#### Some Indicators for Children:

- Cries, makes sounds, or uses body movements to signal caregiver for assistance, attention, or need for comfort
- Looks for caregivers' response in uncertain situations
- Tests caregiver responses to his/her behavior (e.g., reaches for a forbidden object and looks at caregiver to check response)
- Looks to adult for indication of appropriate and inappropriate behavior

### Some Strategies for Caregivers:

- Nurture child with kind words, hugs, and cuddles
- Respond to child consistently
- Provide help and comfort when child is distressed
- Observe and stay close to child to be ready to offer support
- Respond to child's needs and reinforce small accomplishments
- Recognize that responses to child's calls for assistance are important opportunities to develop trust
- Show respect for child and everyone in his/ her environment

#### 18 TO 36 MONTHS

#### Some Indicators for Children:

- Seeks adult assistance with challenges
- Periodically checks with caregiver for help or reassurance when playing by self or with peers
- Responds positively to guidance most of the time
- Starts activity after a caregiver makes suggestions, sometimes (e.g., uses adult's suggestions to find missing pieces to a toy or items needed for an art activity)
- Follows basic safety guidelines and requirements (e.g., "Hot – don't touch.")

- Respond positively to child's questions and calls for assistance
- · Set appropriate and consistent limits
- Acknowledge and describe child's appropriate behavior (e.g., "You remembered to hang up your coat.")
- Follow child's cues and offer guidance when appropriate





# Some Indicators for Children:

- Recognizes that adults have more experience and, therefore, they can provide assistance
- Asks questions of adults frequently to obtain information
- Follows caregivers' guidelines for appropriate behavior in different environments
- Brings simple problem situations to adults' attention
- Seeks emotional support from caregivers

# Some Strategies for Caregivers:

- Communicate guidelines and expectations clearly by modeling and showing the child
- Acknowledge and show appreciation for child's accomplishments
- Show respect for child's choices and attempts at solving problems (e.g., trade with child)
- Answer child's questions directly
- Share stories about how bias is addressed in community

# Some Indicators for Children:

Seeks assistance from adults in the community (e.g., neighbor, bus driver, librarian)

60 MONTHS TO KINDERGARTEN ENTRY

- Demonstrates understanding of when to bring issues to adult attention
- Asks questions and checks with an adult before deviating from rules and routines

#### Some Strategies for Caregivers:

- · Help child to learn to ask adults before deviating from rules or routines
- Offer child suggestions for overcoming challenges when he/she asks for assistance
- Encourage child to try to solve problems
- When child makes mistakes, talk with child about how he/she can learn from them
- Demonstrate openness for child to feel comfortable to come to you with questions and assistance
- Model cross-cultural communication and acceptance of individual differences, and provide strategies for child to address bias

# **DOMAIN TWO** Social and **Emotional Development**

Social Development: Interactions with Peers

# GOAL 13 CHILDREN DEVELOP FRIENDSHIPS WITH PEERS

#### **BIRTH TO 18 MONTHS**

#### Some Indicators for Children:

- · Smiles at and engages caregivers
- Smiles spontaneously at other children
- Shows enjoyment in interactions with other children, as expressed in gestures, facial expressions, and vocalizations
- Shows interest in other children by watching them and tracking their behavior (e.g., follows older siblings around)

# Some Strategies for Caregivers:

- Respond positively to child's sounds, cries, and moods with verbal and facial expressions
- · Respectfully imitate child while playing
- Name child's feelings
- Provide opportunities for child to play and interact with other children

#### 18 TO 36 MONTHS

#### Some Indicators for Children:

- Plays side-by-side with another child, at times
- Observes and imitates another child's behavior or activity
- Initiates social interaction with peers
- Shows enthusiasm about the company of other children
- Spontaneously shows preference for familiar playmates
- Responds verbally when interacting with peers (e.g., laughing or babbling)

- Spend time with child playing and interacting in a friendly manner, following the child's lead when possible
- Provide opportunities for child to play with other children from own and other cultural backgrounds regularly so that the child is familiar with one or more peers
- Provide toys that can be played with by two or more children at one time
- Facilitate cross-cultural skill development (e.g., support interdependence in group activities; provide child with play words in language other than home language)
- Support child if he/she plays with or discusses imaginary friends
- Provide photos and dolls that represent disabilities

**DOMAIN TWO** 

Social and

**Emotional** 

**Development** 

#### Some Indicators for Children:

- Shows enjoyment in playing with other children
- · Initiates an activity with another child
- Separates willingly from adults to play with friends, most of the time
- Makes and maintains a friendship with at least one other child
- Initiates conversations with other children; asks questions and responds

# Some Strategies for Caregivers:

- Engage in conversations with child so he/ she can practice listening and talking with others
- Provide opportunities for child to engage in a variety of play activities with other children (e.g., dramatic play, art projects, free play outside, dance class)
- Balance opportunities for culturally consistent and cross-cultural skill development
- · Help child join other children in ongoing play
- Support the English Language Learner by giving him/her key words for play in English (e.g., doll, block)
- Support child's play with peers by staying nearby, offering props, and assisting with conflict resolution
- Support nonverbal child with sign language, photos, and other visual supports for communication
- Engage child in conversations with other children

# 60 MONTHS TO KINDERGARTEN ENTRY

# Some Indicators for Children:

- Gives social support to others (e.g., offers to help a peer who cannot find his/her toy)
- · Shows loyalty to friends
- Follows suggestions given by a friend about how to proceed in their play
- Has friends in different settings (e.g., neighborhood, school, extended family)
- Maintains friendships with two or more peers
- Carries on conversations with peers

- Provide opportunities for child to play in small groups in which each child has a specific role and responsibility
- Encourage child to rely on and help other children
- Provide opportunities for child to be part of group activities (e.g., games, cultural events)

•	Actively address bullying behavior or child's
	attempt to exclude others

Social Development: Interactions with Peers

# GOAL 14 CHILDREN COOPERATE WITH PEERS

#### **BIRTH TO 18 MONTHS**

#### Some Indicators for Children:

- Observes other children and imitates their sounds, actions, and motions
- Shows enjoyment in interaction with other children, as expressed in gestures, facial expressions, and vocalizations
- Begins to take turns with primary caregiver during play, with assistance

# Some Strategies for Caregivers:

- Show respect for child and everyone in his/ her environment
- Model cooperation and sharing with others in daily tasks (e.g., preparing a meal with other family members)
- Engage child playing and interacting with other children
- Play turn-taking games with child (e.g., peek-a-boo)

#### 18 TO 36 MONTHS

#### Some Indicators for Children:

- Plays side-by-side with other children, at times
- Begins to understand how to take turns during play with peers, with considerable assistance
- Gives up and keeps objects during playful interactions with peers, with assistance

- Notice child's interests and engage child in play by following child's lead
- Demonstrate, explain, and provide opportunities for cooperation during your playful interactions
- Provide opportunities for sharing and taking turns when playing with child
- Provide toys that can be played with by two or more children at one time to promote sharing
- Facilitate play and communication between children of different ability levels, linguistic, and cultural backgrounds
- Provide child with ample time to play with other children and toys until finished



**DOMAIN TWO** 

Social and

**Emotional** 

**Development** 

# Some Indicators for Children:

- Plays with other children without prompting, some of the time
- Cooperates with other children, with assistance
- Shares materials and toys during play, with assistance
- Makes decisions with other children, with adult prompts as needed

#### Some Strategies for Caregivers:

- Cooperate with child and others in daily tasks
- Acknowledge cooperation when child plays with other children
- Provide opportunities for child to share materials
- Read and tell stories or invent puppet plays in which characters share, take turns, and cooperate
- Demonstrate and explain how to be inclusive based on gender, culture, language, and abilities
- Engage child in looking at books about children in other cultures

# 60 MONTHS TO KINDERGARTEN ENTRY

### Some Indicators for Children:

- Shares materials and toys with other children
- Sustains interactions by cooperating, helping, sharing, and suggesting new ideas for play
- Completes simple projects with other children
- Plays different roles with children (e.g., leader, follower)
- Works with other children to overcome challenges

- Discuss and demonstrate how different goals or activities can be achieved when people work together
- Participate with child in activities to help others (e.g., help at a community garden, draw pictures for people in a nursing home)
- Use strategies to help child take turns (e.g., a timer, say "I can wait." "Let Demetrie go first.")
- Provide opportunities for child to work with others to accomplish a task
- Promote acceptance of linguistic, cultural, individual differences and other forms of respect

•	Read books about children in other cultures

Social Development: Interactions with Peers

#### **BIRTH TO 18 MONTHS**

#### Some Indicators for Children:

- · Elicits attention of adults
- Communicates needs with vocalizations and gestures
- Reaches out to touch other children or grabs their toys
- Accepts adult intervention to negotiate disputes over toys

#### Some Strategies for Caregivers:

- Interact with child by holding, cuddling, hugging, smiling, and laughing with child
- Respond to child's vocalizations and gestures
- Nurture child during stressful times
- Model appropriate negotiation and conflict management behaviors with others
- Engage child in play and social interactions with other children

#### 18 TO 36 MONTHS

#### Some Indicators for Children:

- Uses adult help to take turns, including giving up and keeping toys and other objects
- · Asserts ownership by saying "mine"
- Communicates with other children to settle arguments, with assistance
- Indicates preferences and intentions by communicating yes/no questions (e.g., "Are you done with that? Are you still using it? Can Aluuk use it now? Do you want to keep it?")

- Listen respectfully and respond to child's needs and requests
- Discuss consequences of behavior, so child learns the "whys" for negotiation and compromise
- Model, show, and talk with child about rules, limits, and options and explain how they help people get along
- Provide child with opportunities to make some choices
- State feelings and intentions when interacting with child and others
- Teach child to avoid aggressive behaviors (e.g., biting, hitting, yelling, racial name calling) and explain how these actions hurt others
- Set limits and show disapproval for aggressive behavior
- Provide multiple copies of toys to reduce conflict in group settings
- Demonstrate and explain effects of taking turns (e.g., "When you gave Emma a turn on the swing, she was glad because she didn't have to wait anymore.")
- Engage child in conversations to make decisions and come up with solutions



**DOMAIN TWO** 

Social and

**Emotional** 

**Development** 

# Some Indicators for Children:

- Understands concept of "mine" and "his/ hers"
- Approaches other children positively
- Uses different turn-taking strategies (e.g., bartering, trading, beginning to share)
- Uses simple strategies to solve problems appropriately, either individually or in a group (e.g., seeks assistance from an adult)
- Negotiates with other children to solve a problem, with assistance
- States a position with reasons (e.g., "I do not want to play right now because I am tired.")

# Some Strategies for Caregivers:

- Give suggestions to child for solving problems (e.g., "If we take turns then everyone gets to play.")
- Demonstrate and explain how child's behavior affects others
- Provide activities that allow child to negotiate social conflicts (e.g., dramatic play, blocks, multicultural dress-up clothes)
- Model strategies to work out conflicts and compromise with others
- Give child ample time to solve own problems before intervening
- Read stories or invent puppet plays in which characters solve conflicts constructively
- Be sensitive with child who may need additional assistance with negotiation (e.g., child with language delay)
- Find out how other adults in child's life negotiate and resolve disputes and share strategies

#### 60 MONTHS TO KINDERGARTEN ENTRY

# Some Indicators for Children:

- Uses multiple strategies to resolve conflicts (e.g., attempts to communicate and then seeks assistance)
- Attempts to settle disputes or solve problems with another child through negotiation, addressing own rights as well as the other child's needs, with assistance (e.g., "I'll use the paste for these two pieces of paper and then give it to you.")
- Uses and accepts compromise with assistance
- Demonstrates beginning understanding of others' intentions or motives

- Guide child through conflict resolution by modeling appropriate responses
- Talk with child about how he/she handled a challenging situation
- Support child's attempts to problem-solve and manage conflicts (e.g., by asking "What should we do to solve this problem?")
- Discuss alternatives to situations

Encourage child to compromise who r more of his/her playmates want with the same toy	



GOAL 16 CHILDREN DEMONSTRATE AWARENESS OF BEHAVIOR AND ITS EFFECTS

# **BIRTH TO 18 MONTHS**

#### Some Indicators for Children:

- Repeats actions many times to cause a desired effect (e.g., smiles because it makes caregivers smile and laugh)
- Recognizes that certain adult actions are associated with expected behavior (e.g., "When caregiver puts me in crib, I am supposed to go to sleep.")
- Shows understanding that characters from books are associated with certain actions or behaviors (e.g., animal book and animal sounds)

#### Some Strategies for Caregivers:

- Respond consistently to child's behaviors with similar actions, tone, and words
- Provide consistent responses, environments, and routines
- Be aware of your responses to child's behavior; reinforce positive behavior and redirect negative behavior
- Play turn-taking games with child (e.g., peek-a-boo)

#### 18 TO 36 MONTHS

#### Some Indicators for Children:

- Experiments with effects of own actions on objects and people
- Demonstrates understanding that playing with certain desirable or forbidden objects will get adults' attention
- Learns consequences of a specific behavior, but may not understand why the behavior warrants the consequence
- Recognizes that inappropriate behavior will elicit corrective action or unhappiness from adults

- Play games with child that demonstrate how behavior and actions cause effects (e.g., dump and fill games, Simon Says)
- Read books with child that demonstrate how characters react to one another
- Talk with child about how his/her behavior might make others feel
- Demonstrate and explain adaptive behavior in own interactions (e.g., waiting your turn in grocery check-out line)

# Some Indicators for Children:

- Takes turns and shares with peers, with assistance
- Asks "why" questions to show effort at understanding effects of behavior (e.g., "If I do this, why does that happen?")
- Demonstrates understanding of the consequences of own actions on others (e.g., "I gave Anna the toy and so she is playing with it now.")
- Describes other children's positive, thoughtful, kind behaviors
- Shows empathy for physically hurt or emotionally upset child

### Some Strategies for Caregivers:

- Discuss the consequences of behavior (e.g., "When the baby's tired, she cries." "When Auntie is happy, she smiles.")
- Engage child in dramatic play so that he/ she can practice taking another's role or perspective
- Have child create "if-then" scenarios (e.g., "If I pick up toys, then we will go for a walk.")
- Demonstrate empathy and understanding for both children involved in a conflict

# Some Indicators for Children:

Describes how own actions make others feel and behave

60 MONTHS TO KINDERGARTEN ENTRY

- Cooperates with peers to complete a project with little conflict
- Engages in empathetic, caring behavior so others respond positively
- Explains his/her response to others' actions and feelings (e.g., "I gave her a hug because she was sad.")
- Guesses how own and others' behavior will influence responses

# Some Strategies for Caregivers:

- Help child to predict the consequences of positive and negative behavior
- Demonstrate and provide opportunities for child to take another's perspective before making decisions, (e.g., "What would Maria think or feel if you gave her your books?")
- Use dolls or puppets to build empathy
- Engage child in a discussion of how he/she likes to be treated

**DOMAIN TWO** 

Social and

Social Development: Adaptive Social Behavior

#### **BIRTH TO 18 MONTHS**

#### Some Indicators for Children:

- · Smiles at other children and adults
- Reaches out to touch other children or grabs their toys
- Expresses contentment or joy when with other children or when a familiar adult is present
- Begins to participate in simple parallel play with other children

## Some Strategies for Caregivers:

- Play with child near other children (e.g., on a playground)
- Provide opportunities for child to be a part of groups (e.g., play groups)
- Provide opportunities for child to play in a variety of environments with other children (e.g., park, friend's home)

# 18 TO 36 MONTHS

#### Some Indicators for Children:

- Shows increasing enthusiasm about the company of others
- Begins to share and take turns, with assistance
- Participates in loosely structured group games (e.g., chase, dramatic play)
- Follows family routines (e.g., meal time behavior)

- Identify with child the groups of which he/she is a member (e.g., family, school, community, cultural communities)
- Provide opportunities for child to play with multiple children
- Conduct group activities on a regular basis with singing and movement games (e.g., circle time)
- Encourage child to participate in classroom duties and household chores

# Some Indicators for Children:

- Seeks out other children to play with
- Notices and comments on who is absent from routine group settings (e.g., play groups)
- Identifies self as member of a group (e.g., refers to our family, our school, our team, our culture)
- Uses play to explore, practice, and understand social roles
- Joins a group of other children playing, with adult prompts as needed

# Some Strategies for Caregivers:

- Promote a sense of community and interdependence within groups (e.g., clean up or meal preparation)
- Engage child in dramatic play that promotes group work and an understanding of social roles
- Provide times when child can participate in group activities (e.g., family meals, circle time)
- Model teamwork with others to accomplish a task (e.g., have children watch adults prepare a meal together and ask child to contribute simple tasks to the team effort)

#### Some Indicators for Children:

 Follows simple rules of participation in group activities

60 MONTHS TO KINDERGARTEN ENTRY

- Participates cooperatively in large and small group activities (e.g., is sometimes a leader and sometimes a follower)
- Participates in classroom and group routines (e.g., joins other children feeding the fish or building a structure)
- Willingly joins in the middle of an on-going group activity with friends
- Invents and sets up activities that include more than one child
- Participates as a member of the audience, as well as an active participant in group activities
- Assigns roles to other children during group play

- Engage child in group discussions and decision making and encourage him/her to contribute ideas and listen to others
- Encourage participation in group games, allowing child to make up or modify rules
- Provide opportunities for child to observe adult decision making and cooperation
- Discuss the importance of teamwork when working with others to accomplish a task

		•	



# GOAL 18 CHILDREN ADAPT TO DIVERSE SETTINGS

#### **BIRTH TO 18 MONTHS**

#### Some Indicators for Children:

- · Actively observes surroundings
- Demonstrates recognition of a new setting by changing behavior (e.g., looks to parent for guidance)
- Explores new settings with guidance from caregiver

# Some Strategies for Caregivers:

- Provide child with a variety of safe environments to explore
- Reassure child and offer comfort in new setting by staying close
- Establish family rituals, routines, and activities
- Provide adequate transition time and talk with child about upcoming changes to schedule or setting
- Speak with child about a new setting in his/her home language
- Provide child with consistent objects and routines to help adapt to changes in settings

#### 18 TO 36 MONTHS

#### Some Indicators for Children:

- Separates from primary caregiver in familiar settings outside the home environment
- Explores and plays in a range of familiar settings
- Asks questions or acts in other uncertain ways in unfamiliar settings and environments
- Displays ease and comfort in a variety of places with familiar adults (e.g., home, store, car, playground)

- Accept that child may be uncomfortable when routines change and comfort him/her
- Introduce child to a variety of settings, including diverse cultural settings (e.g., libraries, general stores, post office)
- Talk with child about how one setting is different from another setting
- Create a caregiving environment that reflects child's home culture and to create consistent settings

# DOMAIN TWO

# Social and Emotional Development

#### **36 TO 60 MONTHS**

#### Some Indicators for Children:

- Explores objects and materials and interacts with others in a variety of group settings
- Makes smooth transitions from one activity/ setting to the next during the day, with guidance
- Adjusts behavior to different settings (e.g., home, playground)

#### Some Strategies for Caregivers:

- Provide child with reminders when changes in schedule are planned
- Demonstrate and explain appropriate behavior for different settings
- Involve child in signaling transitions (e.g., ringing bell, singing particular song)
- Read books about transitions
- Demonstrate and explain to child how to stand up for self and others in the face of unfair treatment

#### 60 MONTHS TO KINDERGARTEN ENTRY

# Some Indicators for Children:

- Expresses anticipation of special events in different settings
- Accommodates a variety of settings throughout the day
- Anticipates diverse settings and what will be needed in them, with assistance (e.g., "We're going to the park, so I'll bring a ball." "We're going to the lake, so I'll need my swim suit.")

- Prepare child for transitions to kindergarten through a variety of activities (e.g., visit a kindergarten classroom, practice taking a school bus)
- Encourage child to think about and be prepared for diverse cultural settings
- Ask child to describe or draw pictures of different places, including places from his/ her cultural background
- Provide activities related to a variety of transitions (e.g., moving, traveling)
- Discuss significance of cultural activities in different settings (e.g., community dances, songs, feasts)

	PAGI
	70
- 1	<b>/</b> J
	T1446



# GOAL 19 CHILDREN DEMONSTRATE EMPATHY FOR OTHERS AND THE NATURAL WORLD

#### **BIRTH TO 18 MONTHS**

#### Some Indicators for Children:

- Watches and observes adults and children
- Smiles when sees a smiling face
- Reacts when someone is crying or upset
- Explores plants, flowers, and other living things with multiple senses

### Some Strategies for Caregivers:

- Respond quickly to child's sounds, cries, and moods in a gentle and reassuring way
- Support and stay with child during stressful situations
- Provide mirrors and opportunities for child to see faces and emotions
- Name emotions
- Be aware and respectful of cultural differences in expression of emotions
- Model empathetic behavior with adults, children, and animals
- Provide child with regular opportunities for play outdoors
- Provide opportunities for child to observe animals in a safe environment

#### 18 TO 36 MONTHS

# Some Indicators for Children:

- Notices other children who are happy or sad
- Demonstrates awareness of feelings during pretend play (e.g., soothes a crying doll)
- Names emotions of self and others (e.g., happy, sad)
- Expresses how another child might feel (e.g., "Because Tanya is crying, I think she must be sad.")
- Expresses interest and excitement about animals and other living things

- Demonstrate and explain responses to loss, injury, or pain
- Encourage child to develop an understanding of the feelings, ideas, and actions of others
- Accept that we all naturally have feelings
- Help child understand and name feelings
- Provide opportunities to identify emotions by the use of pictures, posters, and mirrors
- Provide opportunities for dramatic play with simple themes and props, including plays, themes, and props from own and different cultures
- Share the wonders of the natural world with child (e.g., by playing outside together, reading books and telling stories about the natural world)

# Some Indicators for Children:

- Notices and shows concern for peers' feelings
- Comforts peers when they are hurt or upset, with adult assistance
- Adopts a variety of roles and feelings during pretend play
- Communicates appropriate feelings for characters in stories
- Cares for and does not destroy plants, flowers, and other living things, with guidance
- Acts kindly and gently with safe, childfriendly animals

# Some Strategies for Caregivers:

- Model a friendly, positive, and respectful manner when listening and responding to child's comments and suggestions
- Tell stories and read books with child and elicit responses to characters, including stories from diverse cultures and family structures (e.g., single parent, same sex parents)
- Name and discuss feelings (e.g., "I see that you're sad because...")
- Imagine aloud together how animals and plants might feel
- Provide opportunities for child to play with friendly and gentle animals, with close supervision
- Demonstrate empathy for both children involved in a conflict
- Play with other children to promote understanding of others' intentions and feelings

# Some Indicators for Children:

- · Communicates others' feelings
- Comforts family members or friends who are not feeling well or are upset

60 MONTHS TO KINDERGARTEN ENTRY

- Expresses excitement about special events and accomplishments of others within cultural context and expectations
- Volunteers to assist and comfort peers by using words and actions
- Adjusts plans in consideration of others' wants and needs, at times
- Expresses emotion in response to hurt person or animal
- Treats the earth and living things with respect

# Some Strategies for Caregivers:

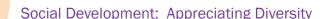
- Provide opportunities for child to share and discuss feelings
- Help child to assist others and take others' perspectives into consideration
- Encourage child to draw a picture of a time a friend felt happy, sad, lonely, etc.
- Discuss why a character reacts as he/she did in a story, taking cultural differences into consideration

Set an example for child by respecting
the natural world and discussing why it is
important (e.g., not littering)

DOMAIN TWO

Social and

**Emotional Development** 



# GOAL 20 CHILDREN RECOGNIZE, APPRECIATE, AND RESPECT SIMILARITIES AND DIFFERENCES IN PEOPLE

#### **BIRTH TO 18 MONTHS**

#### Some Indicators for Children:

- Observes body parts and self in mirror
- Focuses attention on others
- Notices others' physical characteristics (e.g., pats others' hair)
- Distinguishes primary caregivers from others
- Interacts with others who are of different ethnic and cultural backgrounds, of a different gender, who speak other languages, or have special needs

# Some Strategies for Caregivers:

- Share and explore own culture with child (e.g., attend cultural events)
- Model appreciation for diversity with other adults and children
- Tell stories and read books to child that explore people with diverse abilities and cultures
- Introduce child to a second language if you are bilingual
- Learn and practice caregiving strategies that match those at home for child
- Learn phrases in and use child's home language, including sign language

#### 18 TO 36 MONTHS

#### Some Indicators for Children:

- Plays in the presence of other children
- Asks simple questions about other children (e.g., "Where's Rafael?")
- Identifies gender and other basic similarities and differences between self and others

- Provide opportunities for child to interact with children of diverse abilities, cultures, and ethnicities
- Provide child with a variety of dramatic play materials reflecting cultures of families in community
- Introduce child to people, experiences, interactions, and social settings that are diverse through books, songs, and people
- Talk to child in home language, which will help build a strong cultural identity
- Encourage child to develop a sense of fairness for self and for others
- Infuse child's environment with multicultural objects, music, art, and language
- Model appreciation and interest in diversity
- Actively support the ongoing use of home language as the English Language Learner acquires English

# Some Indicators for Children:

- Compares similarities or differences of others (e.g., height, hair color) in his/her circle of contact
- Develops awareness, knowledge, and appreciation of own gender and cultural identity
- Demonstrates understanding that different individuals have different abilities and information
- Includes other children in his/her activities who are of a different gender, ethnic background, who speak other languages, or who have special needs, with guidance
- Asks questions about others' families, ethnicity, language, cultural heritage, and differences in physical characteristics

# Some Strategies for Caregivers:

- Provide opportunities for child to describe own cultural and physical characteristics
- Provide experiences to teach respect and appreciation for self and others
- Celebrate cultural, linguistic, and physical similarities and differences of all children and families
- Provide many opportunities for child to see people in different roles
- Demonstrate and explain that one person may play different roles (e.g., father and employee)
- Accept each child's unique expression of gender
- Invite parents and others from diverse cultures to tell stories and read books to children

# 60 MONTHS TO KINDERGARTEN ENTRY

### Some Indicators for Children:

- Shows concern about fairness within peer group (e.g., "Everyone gets a turn." "That's not fair.")
- Recognizes others' abilities in certain areas (e.g., "Jamie sings really well." "Marie is a fast runner.")
- Names and accepts differences and similarities in preferences (e.g., food preferences or favorite play activities)
- Notices that other children might use different words for the same object (e.g., "mother" is said differently in different languages)
- Examines a situation from another's perspective
- Recognizes stereotypes and culturally or linguistically unfair or biased behavior

# Some Strategies for Caregivers:

- Demonstrate and explain physical characteristics and preferences as aspects of identity
- Invite families to share their unique traditions (e.g., holidays, food, games)
- Demonstrate and explain why it is positive to celebrate and learn about others' lives and experiences
- Provide opportunities for child to explore similarities and differences of other children (e.g., wear a blindfold to learn what it's like to be blind)
- Actively address bias behavior and teach anti-bias responses (e.g., correctly pronounce and use children's names)

	promounice and decommended,
•	Engage child in songs, rhymes, and counting games in a second language.

# **DOMAIN TWO** Social and **Emotional Development**



# GOAL 21 CHILDREN PERCEIVE THEMSELVES AS UNIQUE INDIVIDUALS

#### **BIRTH TO 18 MONTHS**

#### Some Indicators for Children:

- Signals caregivers for assistance, attention, or need for comfort
- Explores own body (e.g., observes hands, reaches for toes)
- Explores the face and other body parts of others (e.g., touches caregivers' ears, hair, hands)
- Responds with gestures or vocalizations when name is spoken
- Shows awareness of self in voice, mirror image, and body
- Attempts to complete basic daily living tasks (e.g., eating, getting dressed)

### Some Strategies for Caregivers:

- Cuddle, physically nurture, and be responsive to child to foster trust and attachment
- Make time to be alone and fully engaged with child
- · Use child's name during interactions
- Provide unbreakable mirrors for child to look at self
- Help child learn to calm self (e.g., model calming behavior, offer soothing objects)
- Give child time to remain engaged in activities
- Recognize that many families value interdependence and some children will show varying levels of independence and stronger bonds with family and community
- Tell stories and sing songs from child's home culture

#### 18 TO 36 MONTHS

#### Some Indicators for Children:

- · Tests limits and strives for independence
- Recognizes and calls attention to self when looking in the mirror or at photographs
- Identifies self and uses own name when asked (e.g., "I am a boy." "My name is Rueben.")
- Shows awareness of being seen by others (e.g., exaggerates or repeats behavior when notices someone is watching)
- Occupies self appropriately for brief periods of time (e.g., 10 to 15 minutes)
- Identifies objects as belonging to him or her

- Give child appropriate and varied choices
- Give child limits and allow him/her to test them
- Provide opportunities for child to talk about self and others, including cultural and linguistic characteristics
- Allow child to occupy him/herself without your interaction, at times
- Be aware and respectful of cultural differences in valuing independence
- Be available to child when he/she asks for assistance
- Expect child to protest as he/she expresses individuality
- · Avoid harshly reprimanding child
- Tell family stories and read books from child's home culture



# Some Indicators for Children:

- Describes self as a person with a mind, a body, and feelings
- Refers to self by first and last name and uses appropriate pronouns (I, me) rather than referring to self in 3rd person
- Chooses individual activities (e.g., doing puzzles, painting)
- Expresses self in different roles during pretend play
- Describes family members and begins to understand their relationship to one another

# Some Strategies for Caregivers:

- Acknowledge child's accomplishments
- Encourage child to experiment with growing competence and individuality by providing child with opportunities to make choices or decisions
- Help child distinguish people and relationships (e.g., brother, aunt, cousin)
- Assist child in making collages or an "All about Me" book with pictures and captions
- Encourage child to retell family stories and look at books from child's home culture
- Engage child in drawing pictures of self and others and talk about similarities and differences

#### Some Indicators for Children:

· Shares information about self with others

60 MONTHS TO KINDERGARTEN ENTRY

- Knows some important personal information (e.g., telephone number)
- Shows self-direction in actions
- Works independently and interdependently, and shows pleasure from it
- Accepts responsibilities and follows through on them (e.g., helps with chores)
- Requests quiet time and space

#### Some Strategies for Caregivers:

- Provide opportunities for child to share information about self in multiple ways (e.g., storytelling, drama, drawing, writing)
- Allow child to safely exercise independence when appropriate
- Talk with child about the characteristics he/she has that represent his/her cultural background
- Provide culturally relevant materials that allow child to see himself/herself in books, dolls, and dramatic play materials

DOMAIN TWO

Social and Emotional Development **Emotional Development: Self-Concept** 

# GOAL 22 CHILDREN DEMONSTRATE AWARENESS OF THEIR ABILITIES, CHARACTERISTICS, AND PREFERENCES

#### **BIRTH TO 18 MONTHS**

#### Some Indicators for Children:

- · Shows preference for primary caregivers
- Identifies familiar objects (e.g., bottle, blanket)
- · Smiles at self in mirror
- Notices and explores hands, eventually becoming aware that they are attached and that they can be controlled to do things
- Points or moves toward desired people or objects
- Plays with one object more often than others
- Repeats a motion or noise to replicate a result
- Makes choices about what toys to play with
- Protests when does not want to do something (e.g., arches back when doesn't want to sit in high chair)
- Responds to requests for action (e.g., claps for the song)
- Points to at least two body parts, when asked

#### Some Strategies for Caregivers:

- Respond to child's individual needs
- Play with child, making eye-contact, talking, and gesturing
- Involve child in family traditions, rituals, and activities
- Provide child with choices of activities and objects to play with
- Follow child's lead during play and exploration
- Talk with child about body parts and body functions (e.g., "We use our teeth to chew.")
- Watch for and support child's nonverbal cues that indicate his/her preferences
- Narrate what child sees, does, and hears

### 18 TO 36 MONTHS

#### Some Indicators for Children:

- Points to and names some of own body parts
- Shows preference for familiar adults and peers
- Makes choices when given 2-3 options to choose between (e.g., what clothes to wear)
- Shows preference for favorite books, toys, and activities
- Indicates preferences and intentions by answering yes/no questions (e.g., "Are you done with that?" "Are you still using it?" "Can José use it now?")

- Provide opportunities for child to make appropriate and varied choices
- Share enthusiasm and describe child's abilities and preferences (e.g., "You really like to draw with those crayons, don't you?" "You are walking carefully over tree roots.")
- Provide safe environments for active exploration
- Delight with child over accomplishments and explorations
- Explain family traditions, rituals, and activities
- Invite others to share their culture and traditions with child



# Some Indicators for Children:

- Describes own basic physical characteristics
- Exerts will and preferences
- Experiments with own abilities by trying new activities and testing limits
- Develops awareness, knowledge, and appreciation of own gender and cultural identity
- Identifies feelings, likes and dislikes, and begins to be able to explain why he/she has them

# Some Strategies for Caregivers:

- Provide child with a variety of materials and experiences that help child to discover preferences and abilities
- Support child's developing understanding of own characteristics and culture (e.g., "You have freckles just like your Grandma.")
- Provide opportunities for child to make choices
- Provide dress-up and pretend play materials from child's daily life and cultural background
- Compare, contrast, and celebrate physical similarities and differences in children (e.g., hair, skin, eye color, size of hands)

#### Some Indicators for Children:

 Describes self using several physical and behavioral characteristics (e.g., "I am tall and I can reach up high.")

60 MONTHS TO KINDERGARTEN ENTRY

- Describes own skills and abilities in certain areas (e.g., "I like to paint.")
- Suggests games and activities that demonstrate own preferences and abilities (e.g., sets up a game of catch)
- Differentiates between preferences for self and others (e.g., "I like to play with dolls and she likes to play with toy animals.")

### Some Strategies for Caregivers:

- Provide opportunities for child to pursue his/her preferred activities
- Engage child in conversations about his/her preferences and abilities by asking who, what, where, when, why questions (e.g., "What do you like to do?" "Where do you like to go best?")

# Emotional Development

**Emotional Development: Self-Efficacy** 

# GOAL 23 CHILDREN DEMONSTRATE BELIEF IN THEIR ABILITIES

#### **BIRTH TO 18 MONTHS**

#### Some Indicators for Children:

- Repeats a sound or gesture that creates an effect (e.g., repeatedly shakes a rattle after discovering that it makes a sound)
- Recognizes that adults respond to cues
- Explores environment, at first in close contact with caregiver and then farther away from caregiver as child grows
- Looks to caregiver when accomplishing new tasks (e.g., standing or walking)
- Gives objects or toys to others (e.g., picks up rock then reaches to give it to caregiver)
- Smiles when succeeding in a task/activity

### Some Strategies for Caregivers:

- Play with child individually every day
- Stay near child to provide encouragement that is appropriate to child's individual temperament
- Provide a safe environment for child to explore many activities
- Describe and acknowledge child's actions and accomplishments (e.g., by smiling and saying "You took off your socks.")

#### 18 TO 36 MONTHS

# Some Indicators for Children:

- · Wants to take care of self
- · Recognizes own accomplishments
- Shows completed projects (e.g., drawing, pile of blocks) to caregiver
- Acts as though is capable of doing new tasks and activities (e.g., copies use of adult tools, tries to sweep the floor with an adult-sized broom)
- Seeks help after trying something new or challenging

- Encourage child to engage in new tasks that they can accomplish successfully
- Provide materials so child can experience success
- Provide safe environment for active exploration
- Celebrate with child over accomplishments and explorations
- Monitor child as he/she pushes self to try new abilities (e.g., keeps going higher on ladder when asked to stop)

# Some Indicators for Children:

- Expresses delight with mastery of a skill (e.g., "I did it myself.")
- Asks others to view own creations (e.g., "Look at my picture.")
- Demonstrates confidence in own abilities (e.g., "I can climb to the top of the big slide!" or a child in leg braces has a big smile on their face when using a walker by themselves)
- Expresses own ideas and opinions
- · Enjoys process of creating

# Some Strategies for Caregivers:

- Model how to do something and provide opportunities for child to try to do it
- Provide plenty of time and opportunities for child to play, explore, experiment, and accomplish tasks
- Invite child to share thoughts and feelings when accomplishing a new task

### 60 MONTHS TO KINDERGARTEN ENTRY

#### Some Indicators for Children:

- Takes on new tasks and improves skills with practice (e.g., wheeling self in wheelchair)
- Expresses delight over a successful project and wants others to like it too
- Starts a task and works on it until finished

### Some Strategies for Caregivers:

- Engage child in attainable and challenging opportunities that will build on abilities
- Give child realistic chores and make a chart of all the work accomplished
- Demonstrate confidence in child by allowing him/her to make reasonable decisions and choices
- Ensure that environment is safe from cultural or other forms of bias (e.g., review materials to ensure there are no stereotypical or racist images in books, dolls, or other objects in the environment)
- Point out negative stereotypes in books and media and identify them as such when negative stereotypes are encountered in society

society

# Social and Emotional Development

**Emotional Development: Self-Control** 

GOAL 24

# CHILDREN UNDERSTAND AND FOLLOW RULES AND ROUTINES

#### **BIRTH TO 18 MONTHS**

#### Some Indicators for Children:

- Develops increasing consistency in sleeping, waking, and eating patterns
- Engages in some regular behaviors (e.g., sings or babbles self to sleep, goes to high chair to be fed)
- Participates in routine interactions (e.g., quiets body when picked up, cooperates in dressing)
- Anticipates routine interactions (e.g., lifts arms toward caregiver to be picked up)
- Follows some consistently set rules and routines

#### Some Strategies for Caregivers:

- Be emotionally available and sensitive to child and his or her needs
- Establish routines for eating, sleeping, diapering and other regular activities while taking into account family's care practices and child's schedule
- · Be consistent in interactions with child

#### 18 TO 36 MONTHS

#### Some Indicators for Children:

- · Tests limits and strives for independence
- Anticipates and follows simple routines, with reminders and assistance (e.g., washes hands and helps set table at snack time, helps to pick up and put away blocks at clean-up time)
- Anticipates and follows simple rules, with reminders (e.g., expects to be buckled up when he/she gets in car seat)
- Anticipates consequences for not following rules

- Establish routines while being flexible to meet child's needs
- Acknowledge child's appropriate behavior in different settings
- Balance limits with appropriate and varied choices
- Set simple rules and respond consistently to child's behavior
- Offer child two real choices that are both okay from the adults' point of view (e.g., "Do you want to wear a red or blue sweater?")
- Maintain consistency when establishing limits (e.g., bedtime, sweets, etc.)
- Recognize that a child's protests of limits are a normal part of development



# Some Indicators for Children:

- Participates easily in routine activities (e.g., meal time, snack time, bedtime)
- Follows simple rules without reminders (e.g., handles toys with care)
- Demonstrates increasing ability to use materials purposefully, safely, and respectfully
- Adapts to changes in daily schedule
- Predicts what comes next in the day, when there is an established and consistent schedule

# Some Strategies for Caregivers:

- Provide child with schedules and routines
- Prepare child for changes in daily schedule by providing advance warning, talking with, and listening to child
- Display visual cues for rules and routines
- Keep list of rules positive and short; include rules addressing bias and prejudice that are understood by child
- Enforce rules consistently and respectfully
- Engage child in setting appropriate rules

#### Some Indicators for Children:

Engages in and completes simple routines without assistance (e.g., puts coat on to go outside to play)

60 MONTHS TO KINDERGARTEN ENTRY

- Child with a special health care need participates in own care routines
- Follows rules in different settings (e.g., lowers voice when enters library)
- Applies rules in new but similar situations
- Explains simple family or classroom rules to others

### Some Strategies for Caregivers:

- Clearly communicate rules, routines, and expected behaviors
- Make daily plans with child, underlining items that are different from the usual routine
- Talk with child about the positive reasons for having rules (e.g., so people don't get hurt)

Development

**Emotional Development: Self-Control** 

# GOAL 25 CHILDREN REGULATE THEIR FEELINGS AND IMPULSES

#### **BIRTH TO 18 MONTHS**

#### Some Indicators for Children:

- Signals needs with sounds or motions (e.g., cries when hungry or reaches for wanted object of comfort)
- Relaxes or stops crying when comforted (e.g., when swaddled or spoken to softly)
- Comforts self by clutching, sucking, or stroking when tired or stressed (e.g., calms while stroking or holding soft blanket)
- Communicates need for support or help from adults (e.g., holds out arms when tired)

# Some Strategies for Caregivers:

- Snuggle, cuddle, and physically nurture child in ways appropriate to their specific sensory needs
- · Respond to child's signals for attention
- Provide child with calming materials (e.g., soft blanket or toy)
- Stay with child during stressful situations to help him/her regulate emotions
- Check environment for appropriate levels of noise, temperature, light, and other stimuli
- Model managing own emotions and impulses
- Name own emotions when interacting with child
- Accept child's expression of a full range of emotions (e.g., display understanding when child shows anger)

#### 18 TO 36 MONTHS

#### Some Indicators for Children:

- Names some emotions (e.g., happy, excited, sad, mad, tired, angry, scared)
- Seeks caregiver support and attention when feeling strong emotions
- Begins to control impulses (e.g., says "No" when reaching for forbidden object; restrains self from stepping on a book on the floor)

- Recognize and name child's feelings and behaviors (e.g., "You seem happy today.")
- Help child explore safe and appropriate ways to manage and express feelings and impulses (e.g., redirecting to appropriate activity when necessary)
- Intervene sensitively when child is having difficulty regulating impulses (offer choices, model negotiation skills: e.g., when two children are fighting over a toy, help them to problem-solve)
- Read books, tell stories, sing songs, play games, and use multisensory materials with child that focus on emotions and emotional regulation
- Model turn-taking by saying "I can wait," when two or more people want to do the same activity



**DOMAIN TWO** 

Social and

**Emotional** 

Development

### Some Indicators for Children:

- Expresses strong emotions constructively, at times with assistance
- Expresses ownership of feelings and desire to control self, with assistance
- Calms self after having strong emotions, with guidance (e.g., goes to quiet area or requests favorite book to be read when upset)
- Waits for turn and shows patience during group activities, sometimes
- Sticks with difficult tasks without becoming overly frustrated

# Some Strategies for Caregivers:

- Engage with child to provide support when he/she is having difficulty
- Provide guidance when child needs assistance regulating emotions
- Acknowledge child for expressing and regulating intense feelings
- Discuss upsets when they are over and child has become calm
- Encourage child to say "I can wait," when taking turns

#### 60 MONTHS TO KINDERGARTEN ENTRY

# Some Indicators for Children:

- Expresses self in safe and appropriate ways (e.g., expresses anger or sadness without fights)
- Shows ability to control destructive impulses, with guidance
- · Seeks peaceful resolution to conflict
- Modifies behavior and expression of emotions for different environments
- Stops and listens to instructions before jumping into activity, with guidance

# Some Strategies for Caregivers:

- Discuss and model how different ways to express impulses are appropriate in different environments
- Work with child to establish procedures for taking turns
- Encourage child to settle disputes with other children independently, but monitor to ensure children's safety
- Guide group discussions about problem solving and conflict management
- Engage child in discussions about accepting different ways of expressing emotion and communicating (e.g., set rules that prohibit children from making fun of each others' differences)

Role-play and act out social situations

where child can practice skills in negotiating and problem solving

#### **Emotional Development: Emotional Expression**

#### GOAL 26

#### CHILDREN EXPRESS APPROPRIATELY A RANGE OF EMOTIONS

#### **BIRTH TO 18 MONTHS**

#### Some Indicators for Children:

- Cries, uses other vocalizations, facial expressions, or body language to express emotions and to get needs met
- Responds to emotional cues and social situations (e.g., crying when other babies cry)
- Smiles, waves, or laughs in response to positive adult interaction
- Frowns in response to discomfort or inability to do something

#### Some Strategies for Caregivers:

- Be aware that young children cry to express a range of feelings, and respond appropriately
- Comfort a child quickly when he/she cries; this helps him/her feel safe
- Be aware of environmental factors that might cause distress (e.g., noise, light)
- Model facial expressions to express emotions
- Respond to child's displays of distress by staying with child and sensitively helping child with difficult feelings
- Nurture child with kind words, hugs, and cuddles being sensitive to individual sensory needs
- Respond to child's displays of pleasure by matching child's emotions with facial expressions, tone, and words

#### 18 TO 36 MONTHS

#### Some Indicators for Children:

- Recognizes and expresses emotions towards familiar persons, pets, or possessions with appropriate facial expressions, words, gestures, signs, or other means
- Names emotions (e.g., happy, excited, sad, mad, tired, scared)
- Learns about own feelings and that it is okay to feel silly, sad, angry, and all other emotions

- Listen carefully and with interest to what child says, expanding on the message
- Provide opportunities for child to experience a range of emotions
- Use words to teach child to associate feelings with their proper names
- Support and comfort child if he/she develops fears
- Model a range of appropriate ways to express different feelings
- Talk with child about feelings both positive and negative
- Understand that child may need assistance in discussing and expressing feelings
- Recognize that some children may not express emotions verbally (e.g., invite child to draw pictures, use signs or gestures, or go for a walk to express emotions)
- Consider the values of families and cultural groups regarding emotional expression (e.g., do not force or deny child's emotional expression)



#### Some Indicators for Children:

- Names and talks about own emotions
- Uses pretend play to understand and respond to emotions
- Associates emotions with words and facial expressions

#### Some Strategies for Caregivers:

- Provide opportunities for child to understand and discuss own and others' feelings
- Model appropriate expression of emotions and talk about how you feel (e.g., singing when you are happy, sighing when you are frustrated)
- Discuss how the characters in a book might feel while reading books with child
- Be aware of cultural and gender differences in expressing feelings
- Avoid stereotyping child's expression of emotion (e.g., validate boys when they cry, girls when they get angry)
- Incorporate books on feelings that reflect the language and cultural background of child
- Engage child in pretend play with other children using realistic props that encourage children to act out real-life situations and feeling in response to situations

#### Some Indicators for Children:

- Expresses feelings through play
- Shares own excitement with peers, caregivers, and adults

60 MONTHS TO KINDERGARTEN ENTRY

- Acknowledges sadness about loss (e.g., change in caregiver, divorce, or death)
- Does not inhibit emotional expression (e.g., cries when feels sad)
- Names some levels of emotion (e.g., frustrated, angry)

#### Some Strategies for Caregivers:

- Provide opportunities for child to share and talk about feelings with adults and peers
- Positively acknowledge child for expressing emotions appropriately

she pl	hild expre ays with o stens to s	others,	ner feel pretends	ings as s with to	ne/ ys,



**DOMAIN TWO** 

# **Approaches to Learning**

# I. Introduction

The Approaches to Learning domain covers the inclinations, dispositions, attitudes, habits, and styles that reflect the diverse ways that children involve themselves in learning. This domain is not about what skills children acquire, but how children orient themselves to learning a wide range of skills. Families, communities, early childhood caregivers, researchers, and policy makers regard Approaches to Learning as a critical domain for children's learning and school readiness. The widespread acknowledgement of the importance of this domain is prompting researchers and scientists to pursue studies to gain understanding in this dimension of development.

The manner in which children approach learning is influenced by characteristics with which they are born, such as gender and temperament, and by attitudes, inclinations, and expectations fostered early in life through family, community, and cultural patterns and values. Approaches to learning are at the core of social, emotional, linguistic, and cognitive interactions.

## **II. Rationale**

Approaches to learning frame the child's entire being and are interrelated with all other aspects of development. They are the platform on which learning takes place and include a skill set that predisposes children toward success in school and in life. The possession of a skill does not necessarily mean that it will be used. Children must be intrinsically motivated and inclined to use their knowl-

edge and skills for lifelong learning. For example, children may have the capacity to hear, but may not have the disposition to be listeners. A narrow focus on skills and knowledge as the end product of education may undermine children's capacity to apply their skills. By nurturing and supporting children's unique approaches to learning, adults help children use their current knowledge and understanding of their world as a basis for creating meaningful new experiences and ideas.

# III. General Definitions

Children's approaches to learning include their motivation, attitudes, habits, and cognitive styles that are demonstrated as they engage in learning and respond to different situations. Even though the ways in which children express their approaches to learning may vary according to their temperament or cultural contexts, the following goals are essential for children's success in school and in life. For the purposes of the Alaska Early Learning Guidelines, the Approaches to Learning domain includes:

- Curiosity and interest, indicating children's sense of inquisitiveness, interest in pursuing new information, eagerness for new knowledge, and desire to learn
- Initiative, indicating children's willingness to take on tasks, volunteer to participate in learning activities, and take reasonable risks in learning new information
- Persistence and attentiveness, indicating children's ability to stay with and concentrate attention to complete a task without being easily distracted or overly frustrated

- Creativity and invention, indicating children's ability to extend existing knowledge, using imagination and moving beyond conventional thinking into forms and images not present within the current context
- Reflection and interpretation, indicating children's ability to absorb, think about, compare, question, and understand knowledge and information to inform future actions and learning

# IV. Supporting Individual Differences

A discussion about approaches to learning acknowledges that children learn and express themselves in different ways. Early care and education environments that embrace a broad variation and diversity in approach are preferred over exclusively mainstream, Euro-centric, or middle class approaches to learning. Skilled caregivers appreciate and value the diversity of children, families and cultures, and strive to observe, understand, and support each child as an individual. Parents and caregivers should create supportive environments in which all children are allowed to take risks and in which creative processes of learning and expressing self are nurtured and valued. Caregivers should identify children's current knowledge and understanding of their world in order to build on that knowledge as a basis for helping children create meaning from new experiences, ideas, and concepts.

Children with disabilities, developmental delays, or who are at risk for

developmental delays, may require special attention and adaptations to foster their engagement in learning. Some young children have specific learning disabilities which make it challenging for them to control their behavior and/or pay attention (e.g., Attention Deficit Hyperactivity Disorder (ADHD)). In order to achieve their full potential, young children who experience delays or have disabilities gain significant benefits from participation in early intervention programs that provide center-based or home-based education, guidance, and family support. In an optimal learning environment, parents and caregivers should employ principles of inclusion and classroom management techniques that enable children of differing dispositions, abilities, and experiences to learn together. Inclusion benefits children who are developing in a typical manner, as well as those with atypical traits.

Cultural diversity in Alaska contributes to the diverse approaches to learning. For example, many Native cultures have developed around subsistence activities, which involve more handson and kinesthetic learning. Subsistence cultures also value communal effort to accomplish a goal. Kinesthetic learning, building relationships, value of teamwork, and communal effort may characterize optimal learning environments for children from these cultures. Cultures based on oral traditions value storytelling as a way of transmitting knowledge. For people who are raised in an oral tradition, skills in speaking, listening, and understanding body language and gestures are important. The focus in storytelling is on the relationship between the teller and the listeners as well as their shared knowledge of their own community and culture. It is important to keep diverse learning styles and values in mind when designing learning environments for young children. Learning styles vary among individuals in cultural groups and caregivers should keep in mind to provide a variety of activities so that children with different learning styles can all be successful.

Children are exposed to varying cultural patterns and values in their immediate context of family as well as in the neighborhood, community, and environment at large. At the family level, differences in child-rearing practices, including parental behaviors of instruction, modeling, and responses to children's initiatives, influence children's learning approaches. Culture may influence children's work

styles, the way they approach and interpret experiences, and their orientation to action or reflection. Some cultures encourage children to be obedient and respectful of adult opinions while other cultures encourage children to question and engage in dialogue with adults. Cultural patterns may also influence the way children learn. For example, some cultural settings promote learning through handson manipulation of materials, while others focus on visual representation, and still others focus on linguistic or more structured interactions. Whatever the cultural influence on children's predispositions, all learning styles should be embraced as equal, valued, and respected approaches

# **V. Global Strategies**

In order to value all learning styles and to embrace children's rich diversity of predispositions, attitudes, habits, and cultural patterns, the following strategies should be used for all children from birth to school entry. These examples of strategies will help ensure that all children receive learning opportunities and experiences that support their unique needs:

- Interact and play with children each day
- Support and encourage children's exploration
- Support and encourage children's creative processes
- Learn about children's everyday experiences at home and in their community. Incorporate traditional (or long-standing) effective strategies used by children's home cultures to support learning and development
- Make sure that children are provided with caregivers who interact in consistent ways, as much as possible
- Provide multiple ways of teaching and learning, involving all of the senses (sight, hearing, touch, smell, and taste)

- Engage children in open-ended activities for learning, such as dramatic play, artistic creations, and sensory play
- Provide the same range of experiences to all children, even though their responses may differ and some children may need adaptations
- Use appropriate verbal, visual, and physical cues in interactions and activities
- Observe, recognize, and support children's unique ways of approaching new information and expressing themselves, taking into consideration their temperaments, inclinations, and attitudes
- Ensure that the environment is safe from cultural and/or other forms of bias
- Use vocabulary and phrases in children's home language when introducing new ideas or concepts
- Provide continued acknowledgements in ways that reflect children's cultural beliefs and traditions, so all children feel valued
- Seek medical or developmental expertise if concerned about child's learning and development
- Respond to children by describing their actions and asking questions to promote intrinsic rather than extrinsic motivation. In this way, provide encouragement and specific feedback rather than praise





#### Learning Approaches: Curiosity and Interest

#### GOAL 27

# CHILDREN ARE CURIOUS ABOUT AND INTERESTED IN LEARNING NEW THINGS AND HAVING NEW EXPERIENCES

#### **BIRTH TO 18 MONTHS**

#### Some Indicators for Children:

- Shows interest in people by changing behavior
- Reacts to new voices or sounds by turning in the direction of sound, becoming more quiet or active, or changing facial expressions
- Shows interest, explores, manipulates, or stares at new objects in the environment
- Uses all senses to explore the environment (e.g., reaching out to touch rain)

#### Some Strategies for Caregivers:

- Play with child individually every day
- Create a safe, secure, and stimulating environment for child to explore
- Observe child to understand his/her temperament, learning styles, and unique ways of showing curiosity
- Show interest in introducing child to new people, places, and experiences
- Provide support for child who is hesitant about new objects and experiences
- Play with child using objects with different textures, sounds, and shapes
- Describe new places and the roles and activities of people when out in the community
- Read a variety of books and tell stories to child every day

#### 18 TO 36 MONTHS

#### Some Indicators for Children:

- Explores the immediate environment (e.g., asks about a new object he/she finds, actively searches through collection of toys)
- Shows interest in new and others' activities
- Asks simple "wh" questions (e.g., why, what, where)
- Asks about people in own environment

- Make child's surroundings safe and inviting to encourage child to explore
- Provide child with a variety of safe and interesting objects that increase interest
- Interact with child by asking simple questions and responding to his/her questions
- Wonder aloud with child about why things happen
- Read and tell diverse stories that introduce child to many people, places, and cultures
- Understand that a child with a shy temperament may not demonstrate curiosity in the same ways as other children



#### Some Indicators for Children:

- Asks others for information (e.g., "What is that?" "Why is the moon round?")
- Investigates and experiments with materials
- Shows interest in how and why others do things
- Uses "Why" to get additional information about how his/her world works
- Develops personal interests (e.g., trains, farm animals)

#### Some Strategies for Caregivers:

- Provide opportunities and time for child to explore a variety of activities and materials, including those in the larger community and those from diverse cultures
- Assist child to find answers to own questions by exploring together and asking open-ended questions (e.g., "I wonder...?" "How could that work?" "What do you think about...?" or "What ideas do you have?")
- Provide opportunities for child to explore ideas (e.g., ask questions)
- Provide stimulating materials geared toward expressed interests and self-directed time to use materials and reflect
- Identify and build upon child's individual interests
- Play question-and-answer games that inspire child's curiosity
- Explore a variety of non-fiction books on the same topic, such as trucks, insects, or gardening, to demonstrate the diverse sources where people find information

60 MONTHS TO KINDERGARTEN ENTRY

#### Some Indicators for Children:

- Engages in discussions about new events and occurrences (e.g., "Why did this happen?")
- Asks questions about changes in his/her world
- Shows enthusiasm for field trips and other outings to new places
- Looks for new information and wants to know more about personal interests, with assistance
- Develops increasing complexity and persistence in using familiar materials

- Build on child's interests by providing books, videos, field trips, and other experiences related to similar topics
- Provide child with opportunities to use resources to answer questions, (e.g., if child wonders about dinosaurs, find a dinosaur book at the library or if possible, search a child appropriate website together)
- Explore non-fiction books with child and demonstrate where information can be found (e.g., in the glossary, graphs, pictures, captions, etc.)
- Provide opportunities to learn about family
- Encourage child to invent make-believe stories
- Provide opportunities for child to observe and listen to adult conversations about why things happen

#### Learning Approaches: Initiative

#### GOAL 28 CHILDREN DEMONSTRATE INITIATIVE

#### **BIRTH TO 18 MONTHS**

#### Some Indicators for Children:

- Engages in and actively explores new and familiar surroundings
- Engages familiar adults and children in interactions (e.g., smiling, approaching, not withdrawing)
- Expresses desire to feed self
- Selects a book, toy, or item from several options
- Shows likes and dislikes for activities, experiences, and interactions

#### Some Strategies for Caregivers:

- · Play with child individually every day
- Follow child's lead and/or choices in daily activities
- Provide opportunities for child to choose toys to play with and books to read
- Provide opportunities for child to take reasonable and safe risks (e.g., to stretch for an object beyond reach)
- Provide many opportunities for active exploration; discourage watching television or videos

or videos			

#### 18 TO 36 MONTHS

#### Some Indicators for Children:

- Tries new ways of doing things and begins to take some risks
- Initiates play with others
- Chooses one activity over another and pursues it for a brief period of time
- Proposes an idea for how to spend time
- Shows interest in wanting to take care of self (e.g., dressing)
- Initiates activities at caregivers' suggestions
- Seeks and takes pleasure in both new and repeated skills and experiences
- Pretends to be in new and familiar places with new and familiar roles

- Provide child with many opportunities to play by self and with other children
- · Try new tasks with child and describe them
- Support child's choices during daily activities (e.g., selecting books to read together)
- Provide opportunities and time for child to make choices
- Provide consistency in the environment and the routine so child develops confidence and a sense of mastery
- Help child feel safe and capable of trying something new or taking reasonable risks in a variety of settings
- Demonstrate and discuss how adults take initiative



#### Some Indicators for Children:

- Asks a peer to join in play
- Joins a play activity already in progress, with assistance
- Selects new activities during play time (e.g., selects characters for dress-up)
- Offers to help with chores (e.g., sweeping sand from the floor, helping to clean up spilled juice)
- Finds and uses materials to follow through on an idea (e.g., blocks for building a tower, blank paper and crayons for drawing about a story or experience)
- Makes decisions about what activity or materials to work with from selection offered

#### Some Strategies for Caregivers:

- Encourage child to pursue favorite activities
- Demonstrate and explain to child that taking reasonable risks is acceptable
- · Facilitate play in groups
- Modify group activities to ensure participation of children with special needs
- Acknowledge when child initiates prosocial activities and point out the positive outcomes
- Provide non-critical environments that create opportunities for child to initiate activities
- Recognize that child may not demonstrate and express initiative in the same way in all settings (e.g., may take initiative with peers but not in presence of elders)

#### 60 MONTHS TO KINDERGARTEN ENTRY

#### Some Indicators for Children:

- Chooses to work on a project because the activity is of personal interest
- Invents projects and works on them with little assistance
- · Forms a plan for an activity and acts on it
- Tells the difference between appropriate and inappropriate (or dangerous) risktaking, with assistance
- · Engages in role play

#### Some Strategies for Caregivers:

- Provide opportunities for child to join other children playing
- Provide opportunities for child to play by self and with others
- Encourage child to follow through on own interests
- Provide opportunities for child to interact with a variety of people (e.g., peers, elders, shopkeepers, neighbors)

•	Provide opportunities for child to form,
	design, and undertake activities and
	projects

to Learning

#### Learning Approaches: Persistence and Attentiveness

# GOAL 29 CHILDREN SUSTAIN ATTENTION TO TASKS AND PERSIST WHEN FACING CHALLENGES

#### **BIRTH TO 18 MONTHS**

#### Some Indicators for Children:

- Holds attention of caregiver (e.g., smiles, babbles, sustains eye-contact)
- Directs attention towards objects by reaching, grasping, or staring at them
- Examines a face, toy, or rattle for a brief period of time
- Repeats simple motions or activities (e.g., swats at mobile, consistently reaches for objects)
- · Remembers where favorite items are stored
- Focuses on reader or storyteller for brief periods of time
- Tries different ways of doing things

#### Some Strategies for Caregivers:

- Play with child individually every day
- Facilitate play and activities between child and others
- Provide space and times where child can play or work at tasks without interruptions
- Provide child with opportunities to explore different characteristics of an object (e.g., the toy has several parts; a face has eyes, ears, nose, and mouth)
- Observe child to learn which activities increase or sustain his/her interest

#### 18 TO 36 MONTHS

#### Some Indicators for Children:

- Shows interest in favorite activities over and over again
- Completes simple projects (e.g., 3 to 5 piece puzzle, stacking blocks on top of one another)
- Continues to try a difficult task for a brief period of time (e.g., builds a block structure for 3 to 5 minutes)
- Insists on some choices (e.g., what to wear, completing a project)
- Seeks and accepts assistance when encountering a problem
- Listens and participates in story time (e.g., turning pages of book, using hand motions such as clapping at appropriate times)

- Provide time for child to engage in sustained activities, be on "toddler time"
- Respond to child's requests for assistance
- Limit environmental distractions to help child sustain attention to activities (e.g., turn television off while child plays in the room)
- Talk with child about his/her activities using open-ended questions (e.g., "How did you do that? Tell me more.")



DOMAIN THREE

**Approaches** 

to Learning

#### Some Indicators for Children:

- · Focuses on tasks of interest to him/her
- Remains engaged in an activity for at least 5 to 10 minutes, at times
- Completes favorite tasks over and over again
- Persists in trying to complete a task after previous attempts have failed (e.g., complete a puzzle, build a tower)
- Uses at least two different strategies to solve a problem
- Participates in meal time with few distractions

#### Some Strategies for Caregivers:

- Be available and respond when child encounters problems, without being intrusive
- Comment positively on child's persistence and concentration
- Try using interventions that the child suggests when problems are encountered; talk with child about what worked and did
- Help child focus attention (e.g., "Look at this." "I want you to pay attention to the story.")
- Modify expectations for persistence for children with special needs (e.g., ADHD)

Maintains interest in a project or activity until finished

60 MONTHS TO KINDERGARTEN ENTRY

- Sets goals and follows through on plans, with assistance
- Sustains attention while peers and adults are the focus of attention (e.g., pays attention during storytelling or "show and tell")
- Works on a task over a period of time, leaving and returning to it (e.g., block structure)
- Shifts attention back to activity at hand after being distracted
- Focuses on projects despite distractions
- Accepts reasonable challenges and continues through frustration
- Cooperates with a peer or adult on a task

- Provide opportunities for child to set and pursue goals
- Create projects for child to work on over time (e.g., planting seeds and nurturing them to watch them grow)
- Provide opportunities for child to take on activities or responsibilities that last more than one day (e.g., feeding the gerbil this
- Provide adequate time and support for child to complete increasingly complex games or tasks
- Provide opportunities for child to work successfully with others

Learning Approaches: Creativity and Inventiveness

GOAL 30 CHILDREN APPROACH DAILY ACTIVITIES WITH CREATIVITY AND INVENTIVENESS

#### **BIRTH TO 18 MONTHS**

#### Some Indicators for Children:

- Inspects own hands and feet (e.g., by mouthing)
- Mouths, shakes, bangs, drops, or throws objects
- Imitates action observed in another situation (e.g., tries to stack blocks after watching another child stack blocks, bangs on surface after watching drumming at a cultural event)
- Uses items differently and creatively (e.g., a bucket is turned upside down to build a tower base or to be a pedestal)
- Plays with dolls, stuffed animals, puppets

#### Some Strategies for Caregivers:

- · Play with child individually every day
- Provide toys and experiences with a variety of colors, textures, sounds, shapes, and smells
- Change the materials, toys, and objects in child's environment regularly
- Provide child time and opportunities to be spontaneous, silly, and messy
- Play with child in creative ways (e.g., using soft toys to create a puppet show, tell imaginative stories using familiar characters and the local environment)

# and the local environment)

#### 18 TO 36 MONTHS

#### Some Indicators for Children:

- Invents new uses for everyday materials (e.g., bangs on pots and pans)
- Approaches tasks experimentally, adapting as the activity evolves
- Displays understanding of how objects work together (e.g., gets the dustpan when adult is sweeping the floor)
- Enjoys opportunities for pretend play and creating things
- Pretends and uses imagination during play
- Uses creative language to describe events
- Builds with blocks and other manipulatives
- Plays with dolls, costumes and acts out animal roles

- Model use of a variety of familiar and new learning materials and activities
- Provide child with art materials and a place to use them without adult created models or specific instructions
- Allow child to mix toys or materials
- Provide opportunities for child to remain absorbed in play
- Engage child in creating and completing projects using different media (e.g., clay, collage, paint, music, dance, chalk, box construction, etc.)
- Encourage child to talk about and revisit his/her creative work
- Use open-ended questions and descriptive language when interacting with child
- Make sure child has props from own culture to support pretend play
- Encourage child to pretend, make-believe, and use his/her imagination
- Engage child in narrating or dictating a story about a picture he/she drew



#### Some Indicators for Children:

- Invents new activities or games
- Uses imagination to create a variety of ideas
- Creates acceptable rules for group activities
- Makes up words, songs, or stories
- Expresses ideas through art, construction, movement, or music
- Engages in extensive pretend play that includes role play (e.g., plays "house" or "explorers")

#### Some Strategies for Caregivers:

- Create an environment where child is encouraged to experiment and use his/her imagination
- Ask open-ended questions to encourage creative thinking
- Provide tasks where the goal is trying different strategies rather than right or wrong answers
- Ask child how a story may have ended differently (e.g., "What if...")
- Provide opportunities for child to create and complete projects in own way
- Demonstrate and explain how to be flexible about changes in routines and plans (provide more structure for children with special needs)
- Provide child with access to artists and artwork from their own and other cultures
- Maintain file of creative work for child to periodically revisit and comment on
- Display a variety of children's creative work instead of mass-produced or teachercreated display
- Engage child in drawing a series of pictures that represent or illustrate experience or a story he/she made up

#### 60 MONTHS TO KINDERGARTEN ENTRY

#### Some Indicators for Children:

- · Uses dramatic or symbolic play to pretend
- Combines activities, materials, and equipment in new ways (e.g., builds tent by using sheet or blanket around table)
- Completes projects differently from other children (e.g., uses a unique approach in block structures and paintings)
- Makes changes to a familiar story by adding actions or characters
- Represents reality in a variety of ways (e.g., pretend play, drawing)

#### Some Strategies for Caregivers:

- Play make-believe games with child, including games that introduce the child to diverse people, places, and cultures (e.g., ask child, "If you were a frog, what would you think about the rain outside?")
- Ask open-ended questions that create an interaction and dialogue with child (e.g., "What do you think about...?")

•	Provide a variety of creative outlets for child
	(e.g., opportunities to dance, paint, build,
	make music, invent stories and act them
	out)



DOMAIN THREE

# Approaches to Learning

Learning Approaches: Reflection and Interpretation

#### GOAL 31 CHILDREN LEARN FROM THEIR EXPERIENCES

#### **BIRTH TO 18 MONTHS**

#### Some Indicators for Children:

- Tracks people and objects by moving his/ her head as adult or object moves
- Behaves in consistent ways to elicit desired response (e.g., kicks a mobile)
- Plays games with primary caregiver that involve repetition (e.g., peek-a-boo)
- Experiments to see if similar objects will cause similar responses (e.g., shakes stuffed animal in the same way as a rattle to hear noise)
- Displays recognition and excitement about game or toys from previous day
- Applies knowledge to new situations (e.g., bangs on bucket instead of drum)

#### Some Strategies for Caregivers:

- · Play with child individually every day
- Interact with child in consistent and predictable ways
- Provide child with toys and objects that react to specific actions
- Provide opportunities for child to try same action on different objects (e.g., shake a rattle, shake a stuffed animal, shake a ball)
- Comment when child applies knowledge to new situations, using descriptive language

#### 18 TO 36 MONTHS

#### Some Indicators for Children:

- Substitutes similar objects (e.g., stacks boxes like blocks)
- Realizes that behaviors can precede events (e.g., "If mom puts the pot on the stove, she is going to cook something to eat.")
- Alters behavior based on a past event and builds on it (e.g., "I did this and it didn't work, so I will do this instead.")
- Relates an experience today to one that happened in the past (e.g., hand-washing prior to mealtime)

- Think "out loud" and talk about ideas with child using descriptive language (e.g., "You remembered where the puzzle piece fits.")
- Invite child to share thoughts and ideas about the world around him/her
- Provide materials that are similar but produce different results (e.g., crayons, markers, paint)
- Narrate child's play to him/her by describing what you see and hear
- Demonstrate, explain, and provide opportunities for child to think about and avoid negative or dangerous behavior (e.g., "The stove and iron are hot.")



# DOMAIN THREE **Approaches**

to Learning

#### Some Indicators for Children:

- Tells others about events that happened in the past
- Represents things in environment with available materials, moving from simple to complex representations (e.g., recreates picture of a house, bridge, road with blocks)
- Thinks out loud and talks through a situation
- Works out problems mentally rather than through trial and error

#### Some Strategies for Caregivers:

- Talk with child about what he/she has seen, heard, or done
- Provide child with time to process experiences and information
- Help child remember experiences with photographs, mementos, and souvenirs
- Ask open-ended questions that encourage reflection (e.g., "What if ...?" "Kupaaq, how else could you do this?")
- Provide play interactions with other children that foster child's understanding of others' motives and intentions

#### Some Indicators for Children:

Uses a variety of methods to express thoughts and ideas (e.g., discussion, art activities)

60 MONTHS TO KINDERGARTEN ENTRY

- Demonstrates long-term memory of meaningful events and interesting ideas
- Describes or acts out a memory of a situation or action
- Seeks information for further understanding
- Uses multiple sources of information to complete projects and acquire new information, with assistance
- Plans activities and sets goals based on past experience
- Demonstrates beginning understanding of what others are thinking, their intentions, or motivations

- Provide opportunities for child to express thoughts through a variety of methods
- Provide opportunities for child to recall past experiences in planning new activities and setting new goals
- Provide opportunities for child to share the lessons learned from his/her experiences (e.g., story time)
- Support child with special needs who may have difficulty understanding others' motives and intentions
- Help child to understand the intention of

confusing	actions	

# **Cognition and General Knowledge**

## I. Introduction

During the first few years of life, remarkable changes occur in children's cognitive abilities. Children gain greater knowledge and understanding of their physical and social worlds and they develop skills in logic, reasoning, observation, imagination, and problem-solving. Children also learn social conventions, the kinds of knowledge that could not be reinvented by every generation of learners (e.g., that the words one, two, three - or atauciq, malruk, pingayun - or uno, dos, tres - correspond with the numerals 1, 2, and 3 and represent specific sets of quantity). Cognitive development is comprehensive and complex, yet it is often associated with a defined body of knowledge (e.g., knowledge of colors and numbers) that children must acquire before entering school. Such a narrow definition of cognition limits a full understanding of the complexity of this domain and can limit the range of children's learning. The Cognition and General Knowledge domain includes how children think, develop cognitive functions for gathering information, elaborate on that information and report about that process, and develop concepts as tools for thinking, as well as what children know.

just by being in and interacting with their environment; this may be regarded as discovered knowledge. Second, and in contrast, children gain information directly from adults and other children to acquire knowledge that they would not otherwise learn. This learned knowledge originates in the family, community, and culture through adult and peer interactive learning experiences, guidance, and direct instruction.

Within the two broad pathways of discovery and learned knowledge, there are multiple ways in which children acquire cognitive skills and general knowledge. For example, children learn through language, logical-mathematical analysis, spatial representation, musical and creative thinking, and the use of the body to solve problems or to make things. It is important for parents, caregivers, and educators to understand and nurture all of the different modes through which children gain knowledge and understanding of the world around them.

Because both discovered and learned knowledge are fundamental to daily life in any family, community, or culture, supporting cognitive development is vital to young children's overall learning and development.

## **II. Rationale**

Cognitive development is essential for daily functioning and success across a range of educational and social contexts. Cognitive development refers to the process through which children develop their abilities to think, assimilate, and use information. Cognitive development occurs through both internal and external pathways. First, children use their natural ability to think about their own actions and experiences in the physical and social worlds to construct understanding from these experiences. Here, children discover and mentally construct new concepts

# III. General Definitions

For the purposes of the Alaska Early Learning Guidelines the domain of Cognition and General Knowledge is divided into six categories: reasoning; mathematics and numeracy; science; social studies; family, community, and culture; and creative arts.

Throughout the diverse cultures in Alaska, people value different ways of knowing and have different world views. In these guidelines, all cultural ways of knowing are of equal value. A child's culture can be incorporated into each of these areas

to make learning more relevant and build on their own individual strengths. When parents and caregivers incorporate the child's culture, they can provide experiences that build on the child's prior knowledge. In addition children may be able to connect learning experiences with their own life and see the relevance of the new knowledge.

### Reasoning

Reasoning consists of specific sets of skills that enable children to create and analyze general relationships (e.g., similarities, differences, associations) between objects, events, or people. Competencies that develop with reasoning are causation, critical and analytical thinking, problem solving, and representational thought. These skills are considered by many to be the most complex kind of knowledge, making them the most difficult to describe and assess.

### **Math and Numeracy**

Mathematics and numeracy skills consist of the ability to understand and use numbers, mathematical operations, measurement, and properties of ordering. These skills are essential for children to be able to navigate mathematical situations that arise in everyday life settings.

#### **Science**

Scientific thinking and knowledge skills include the ability to understand the natural world and to make predictions. It is the development of scientific thinking that helps children apply and test their knowledge through methodical inquiry and verification. By acquiring scientific knowledge, children gain an understanding of, and information about, the earth and living things.

#### **Social Studies**

Developing knowledge of social studies allows children to understand how people interact with and relate to the world around them in the past, present, and future. Here,

social studies include learning history and historical reasoning, geography, economics, ecology, technology, and other concepts that relate to how and where we live.

# Family, Community, and Culture

Developing knowledge of one's own family, community, and culture enables children to make sense of the various relationship structures they interact with in their daily activities. This aspect of cognitive development involves understanding human interdependence at multiple levels – family functions, community roles, and cultural appreciation. Early experiences and interactions in family, community, and culture set the foundation for a child's ability to learn how to learn.

#### **Creative Arts**

Children's ability to express and represent themselves through dance, music, theater, and visual arts is a central aspect of cognition. Related to the ability to express and represent oneself through the arts is an understanding and appreciation of the arts. For some children, this includes learning the cultural arts traditions of their community or cultural group.

# IV. Supporting Individual Differences

Knowledge and cognitive skills are complex and intertwined with children's social and cultural context. Culture influences not only the knowledge that is valued and transmitted to children, but

also how children perceive events and actions. For example, family and parental attitudes, beliefs, and care giving practices impact children's cognitive development by determining children's exposure to certain tasks, contexts, and knowledge. Given that children's cognitive abilities and understanding are context-dependent, it is imperative to provide learning opportunities that are culturally sensitive and adapt to children's varying patterns in learning, reasoning, and problem-solving abilities.

Children not only differ in their rates of acquiring general knowledge, but also in the ways in which they learn, remember, and understand. Differences in children's cognitive development are not, and should not be viewed as, deficits. We should engage children in activities and interactions that strengthen their abilities in all forms and ways of knowing, learning, remembering, and understanding.


Children who have disabilities, developmental delays, or who are at risk for developmental delays, may need adaptations to support their learning. To support the learning and development of all children, it is important for children of all abilities to play and learn together. To facilitate this, caregivers and parents may need to provide more direct guidance and materials of varying degrees of difficulty to children with cognitive challenges. Young children who experience delays gain significant benefits from participation in early intervention programs that provide center-based or home-based education. guidance, and family support.

# V. Global Strategies

Each child gains general knowledge about their physical and social worlds at different rates and in different ways. The following strategies should be used for all children from birth to school entry to encourage their cognitive development. These sample strategies will help to ensure that all children receive learning experiences that meet their unique needs:

- Take time to learn about each child's everyday experiences at home and in his/her own community
- Incorporate teaching and learning strategies from children's cultural background (e.g., use culturally and linguistically appropriate songs, stories, games, chants, music, dance, movement, and culturally specific knowledge in coordination with cognitive development)
- Ensure that the environment is safe from cultural bias, discrimination, and all other forms of racism
- If children need extra support, simplify complicated tasks by breaking them into smaller parts or reducing the number of steps

- Mediate the use of specific cognitive functions (e.g., systematic exploration, orientation in space, restrained impulsivity, coordination of two sources of information, comparative behavior, planning behavior, summative behavior, clear and precise language)
- Engage children in a variety of activities and routines throughout the day
- Provide hands-on and sensory experiences (e.g., touching, holding, exploring, seeing, tasting, smelling, and manipulating) for all learning activities
- Individualize experiences, activities, interactions, and instruction to meet the needs of all children



#### Reasoning: Causation

#### GOAL 32

#### CHILDREN DEMONSTRATE AWARENESS OF CAUSE AND EFFECT

#### **BIRTH TO 18 MONTHS**

#### Some Indicators for Children:

- Looks for or orients toward a dropped object
- Uses sounds, gestures, and movements to impact the environment and interactions
- Acts on an object to make a pleasing sight, sound, or motion (e.g., kicks or swats mobile, continues to bat at object to repeat sound)
- Repeats actions many times to cause desired effect

#### Some Strategies for Caregivers:

- Provide a safe and stimulating environment for child to explore
- Provide child with consistent responses, environments, and routines
- Play turn-taking games with child (e.g., peek-a-boo)
- Demonstrate and explain the relationships between things (e.g., "If you throw your toy out of the crib, you can't reach it.")
- Provide child with experiences and materials that demonstrate cause and effect relationships (e.g., place object on blanket, demonstrate to child how to pull blanket toward self to get the object)

#### 18 TO 36 MONTHS

#### Some Indicators for Children:

- Experiments with effect of own actions on objects and people
- Observes others' actions to see the effect they will have on objects and people
- Knows playing with certain desirable or forbidden objects will get adults' attention
- Expresses beginning understanding of cause and effect (e.g., "It's quiet because you turned off the radio.")

- Provide explicit explanations for cause and effect (e.g., when child tries to touch something hot, say "You can't touch that burner because it is hot and it will hurt you.")
- Play with and manipulate different materials so child can see changes (e.g., mixing flour and water makes dough)
- Provide opportunities for child to experiment with objects to see outcomes (e.g., turning lights on and off)
- Describe how objects change when acted upon (e.g., "The batter turns into cake." "The water turns into ice.")



#### Some Indicators for Children:

- Identifies objects that influence or affect other objects (e.g., "The food coloring makes the water blue.")
- Asks "why" questions to show effort at understanding causation (e.g., "If I do this, why does that happen?")
- Explains the effects that simple actions may have on objects (e.g., "It will be dark when you turn off the light.")
- Recognizes which element of an object causes the effect in simple relationships (e.g., the beads inside the box make the noise)

#### Some Strategies for Caregivers:

- Provide opportunities for child to play without adult guidance, discovering causal relationships
- Engage child in activities that demonstrate cause and effect (e.g., cooking projects, planting seeds to watch them grow)
- Demonstrate, explain, and engage child in activities and interactions that explore cause and effect (e.g., explore what it takes to make flowers grow)
- Engage child in efforts to address the effects of local issues (e.g., pollution, littering)

#### 60 MONTHS TO KINDERGARTEN ENTRY

#### Some Indicators for Children:

- Structures experiments to see how changes in one factor influence changes in others (e.g., see how boot size relates to depth of puddle wading), with assistance
- Attempts to explain how things might change, given changes in circumstances (e.g., "When it's cloudy, it might rain.")
- Explains reasons why simple events occurred (e.g., "Carlos isn't here today because he got sick yesterday.")

#### Some Strategies for Caregivers:

- Engage child in cause and effect activities (e.g., freeze water with objects in it, observe how long it takes to melt)
- Provide child with a variety of materials to create cause and effect experiments (e.g., different colors of paint, water and flour)
- Demonstrate, explain, and engage child in taking steps to cause an outcome (e.g., explore together the steps needed to cook a meal)

DOMAIN FOUR

#### Reasoning: Critical and Analytic Thinking

GOAL 33 CHILDREN COMPARE, CONTRAST, EXAMINE, AND EVALUATE EXPERIENCES, TASKS, AND EVENTS

# BIRTH TO 18 MONTHS 18 TO 36 MONTHS Some Indicators for Children: Imitates others' actions, gestures, and sounds Some Indicators for Children: Imitates behavior seen in another place and time

(e.g., mouthing, shaking, banging, throwing)
Engages in sustained gazing or tracking of object with eyes

Explores objects in many different ways

Observes others' activities

DOMAIN FOUR

#### Some Strategies for Caregivers:

- Provide child with different toys and objects from a variety of cultures to examine, compare, and contrast
- Describe comparisons during playful interactions
- Provide opportunities for child to examine his/her environment (e.g., point out different colors in the room, shake a variety of containers and toys)

- Notices and describes how items are the
- Notices and describes how items are the same or different (e.g., "This ball is bigger than that one." "My shirt is the same as Unchallee's.")
- Uses actions or words to justify choices
- Makes choices when given options (e.g., which toy to play with)

- Demonstrate, explain, and engage child in comparing objects' size, shape, and other characteristics (e.g., explore how a plant is different from a tree)
- Demonstrate, explain, and engage child in discussing what he/she likes and does not like about experiences

#### Some Indicators for Children:

- Shows understanding of concepts of same and different
- Recognizes and labels aspects of an event (e.g., long, fun)
- Compares experiences, with adult assistance (e.g., recalls and compares play times with different children)
- Explains simple benefits and/or drawbacks of choosing one course of action, with assistance
- Organizes objects by more than one preselected characteristic (e.g., crayons and markers by color and type of implement)
- Uses comparative words (e.g., "Now the music is faster." "The soup is hotter than the juice.")

#### Some Strategies for Caregivers:

- Engage child in activities and interactions that notice similarities and differences in the environment (e.g., different types of vehicles on the road)
- Engage child in role playing activities that assume others' perspectives
- Read or tell stories to child and then talk about the characters' similarities and differences
- Use open-ended questions with child (e.g., "What if...?" "What do you think...?")

#### 60 MONTHS TO KINDERGARTEN ENTRY

#### Some Indicators for Children:

- Identifies characteristics for comparison (e.g., size, color)
- Compares the main characters or events of stories
- Describes experiences using comparative language (e.g., "Today's walk was longer than yesterday's.")
- Considers peers' observations and perspectives when making decisions
- Explains how he/she made simple decisions

#### Some Strategies for Caregivers:

- Demonstrate, explain, and engage child in activities that show what he/she could do in certain circumstances
- Discuss pros and cons for making decisions
- Pose simple challenges with open-ended solutions (e.g., "Let's build a play house using only the objects we can see in this room."), then talk about the different solutions

# and General Knowledge

#### Reasoning: Critical and Analytic Thinking

# GOAL 34 CHILDREN USE PAST KNOWLEDGE TO BUILD NEW KNOWLEDGE

#### **BIRTH TO 18 MONTHS**

#### Some Indicators for Children:

- Shakes stuffed animal or object in same way as rattle to hear noise
- Demonstrates object permanence (i.e., realizes that people or things exist even when out of view)
- Uses objects as intended (e.g., pushes buttons on plastic phone, drinks from cup)
- Understands how familiar objects are used in combination (e.g., spoon in bowl, socks on feet)
- Watches separate body parts, their movement, and experiments with control of their movements
- Distinguishes sounds and combinations of sounds
- Follows the edges of objects in a space, such as a blanket, bed, or room
- Recognizes different facial expressions

#### Some Strategies for Caregivers:

- Provide toys and objects of different textures that respond to actions of child (e.g., rattles, squeeze toys, cloth toys, soft balls)
- Play games with child that support understanding of object permanence (e.g., peek-a-boo, hide and seek)
- Demonstrate, explain, and engage child in activities that show how different experiences relate to one another (e.g., "Your sweater goes on over your head just like your shirt goes on over your head.")
- Use photos and objects to talk about child's past experiences (e.g., photos or toy animal after an outing to the park)

#### 18 TO 36 MONTHS

#### Some Indicators for Children:

- Generalizes ideas based on past experiences (e.g., watches caregiver blow on hot food before eating, then blows on food – hot or cold – at next meal)
- Connects objects and ideas (e.g., broom for sweeping, swimsuit for swimming)
- Recognizes that a person's clothing is based on the weather outside (e.g., "Wearing a sweater means it is cold outside.")

- Use child's home language, experience, and culture to make connections to new experiences
- Engage child in routine activities, explaining the why's (e.g., "We vacuum the floor to clean up the dirt.")
- Help child make generalizations (e.g., "If it is sunny here it will probably be sunny at school.")
- Acknowledge child when a past event is recalled and used as the basis for a choice



#### Some Indicators for Children:

- Applies new information or vocabulary to an activity
- Uses information gained through one modality and applies it to new context via another modality (e.g., tries to build a tower of blocks like the one seen in a book)
- Generates a strategy based on one learning event and extends it to a new learning opportunity (e.g., learns that mixing red and yellow paint makes orange, later tries coloring yellow crayon over red crayon)

#### Some Strategies for Caregivers:

- Engage child in activities and interactions that make connections by recalling past learning and events (e.g., engage child in "remember when..." games and discussions)
- Demonstrate, explain, and engage child in activities that recall past events and relate what he/she learned from it
- Engage child in generalizing by asking openended questions (e.g., "Where else would this work?" "What if...?")

#### Some Indicators for Children:

 Restates understanding of a situation or problem in own words

60 MONTHS TO KINDERGARTEN ENTRY

- Explains that a person stays the same, even though appearance is changed through masks, costumes, or makeup
- Understands that words are made up of letters
- Recognizes the difference between squares and rectangles and circles and ovals

#### Some Strategies for Caregivers:

- Engage child in activities and interactions that use known strategies in new situations
- Demonstrate, explain, and engage child in activities that explore questions and guide him/her toward appropriate solutions
- Invite child to expand on what he/she meant by a certain response (e.g., "Tell me more about why you said that.")
- Engage child in discussing what he/she thinks another child meant by a given response (e.g., "Why do you think Josie did that?")

DOMAIN FOUR Cognition

and General Knowledge Reasoning: Problem Solving

CHILDREN FIND MULTIPLE SOLUTIONS TO QUESTIONS, GOAL 35 TASKS, PROBLEMS, AND CHALLENGES

#### **BIRTH TO 18 MONTHS**

#### Some Indicators for Children:

- · Reaches for a toy or object that has rolled away
- Seeks assistance from caregiver to solve a problem by using vocalizations, facial expressions, or gestures
- · Uses objects as a means to an end (e.g., uses a bucket to transport blocks from one room to another, uses spoon to reach for food)

#### Some Strategies for Caregivers:

- Respond to child's signals for assistance
- Provide different materials to engage child
- Demonstrate, explain, and engage child in trying things in different ways (e.g., stack blocks of different shapes and sizes, trying different combinations - square blocks on
- Pos tries

DOMAIN FOUR

#### 18 TO 36 MONTHS

#### Some Indicators for Children:

- Uses active exploration and trial and error to solve problems
- Tries several methods to solve a problem before asking for assistance
- Communicates to request assistance

- Provide opportunities for child to work out problems with and without assistance
- Talk out loud, or otherwise demonstrate possible solutions, while problem solving
- Play games that have many solutions
- Work through a problem sequentially with child to find the solution

sitively acknowledge when child s new things		

#### Some Indicators for Children:

- Explores various ways to solve a problem and selects one option
- Seeks assistance from another child or an adult to solve problems
- Modifies actions based on new information and experiences (e.g., changes block structure when the tower continues to fall)

#### Some Strategies for Caregivers:

- Be available to assist child with challenges, questions, and tasks to solve
- Demonstrate several alternatives to solving a problem
- Guide child through the problem solving process
- Apply problem solving process to social problems at child's level (e.g., "Enrique and you both want to paint at the easel. What needs to happen for you to share the easel and paint together?")

#### Some Indicators for Children:

 Works in a group to find a solution, building on the group's problem solving strategies

60 MONTHS TO KINDERGARTEN ENTRY

 Demonstrates understanding of when something might be a problem or a challenge (e.g., "This puzzle's going to be hard to do.")

- Pose solvable problems to child and provide opportunities for child to find solutions
- Present the pros and cons of different solutions, encouraging child to help identify the best solution
- Provide opportunities for child to work with other children and adults to find solutions to problems

#### Reasoning: Representational Thought

#### GOAL 36 CHILDREN USE SYMBOLS TO REPRESENT OBJECTS

#### **BIRTH TO 18 MONTHS** 18 TO 36 MONTHS Some Indicators for Children: Some Indicators for Children: Demonstrates object permanence (i.e., Finds objects after they have been realizes that people or things exist even hidden nearby when out of view) Draws or scribbles and explains what Locates an object that has been hidden the drawing is from view Experiments with new uses for familiar Recognizes people, animals, or objects in objects pictures or photographs Provides a simple description of a person or object that is not present (e.g., child barks when asked what noise the dog makes) Some Strategies for Caregivers: Reacts to mental images of objects or events (e.g., claps hands when told Play games with child that encourage object aunt/uncle is coming to visit) permanence (e.g., peek-a-boo, hide and Identifies symbols for familiar objects correctly Model symbolic use of objects (e.g., "drink" from a toy cup) Ensure that pictures and books in child's Some Strategies for Caregivers: environment have children who look like child as well as children from other cultural Engage child in exploration, supporting groups imaginative play Demonstrate, explain, and engage child in activities that show how objects not seen still exist



#### Some Indicators for Children:

- Provides more complex description of a person or object that is not present (e.g., child describes that the dog is black, soft, and runs around; child gestures to show how big)
- Uses symbols or pictures as representation for oral language
- Uses objects to represent real items in make believe play
- Recognizes objects, places, and ideas by symbols (e.g., recognizes which is the men's room and which is the women's room by looking at the stick figure symbols)

#### Some Strategies for Caregivers:

- Engage child in symbolic play (e.g., uses a block to represent a phone)
- Engage child in drawing pictures of feelings, people, animals, and objects
- Tell stories without pictures and encourage child to visualize and express what he/she
- Identify and point out symbols during daily activities, demonstrating and explaining what symbols refer to; including the teaching of letters, numerals, and signs

# 60 MONTHS TO KINDERGARTEN ENTRY

#### Some Indicators for Children:

- Uses physical objects to demonstrate vocabulary (e.g., creates two piles of blocks - one with "more" blocks, one with "less")
- Represents simple objects through drawings, movement, mime, threedimensional constructions

#### Some Strategies for Caregivers:

- Engage child in creating symbols to represent familiar objects (e.g., "What would a symbol for your bed look like?")
- Engage child in culturally specific representational activities (e.g., storytelling, oral history, dance, oral interpretation)

# and General **Knowledge**

#### Reasoning: Representational Thought

#### GOAL 37 CHILDREN CAN DISTINGUISH BETWEEN FANTASY AND REALITY

# **BIRTH TO 18 MONTHS** 18 TO 36 MONTHS Some Indicators for Children: Some Indicators for Children: Makes animal sounds Plays make-believe with props (e.g., dolls, stuffed animals, people) Begins make-believe play (e.g., rocking Creates an imaginary friend or feeding a baby doll) Reacts to people in costume as if they are the characters they portray Some Strategies for Caregivers: Reacts to puppets as if they are real and not extensions of an adult or another child Expose child to make-believe stories and songs from a variety of cultures that describe fantasy Some Strategies for Caregivers: Demonstrate and engage child in making a variety of animal sounds Participate in child's sense of imagination by engaging in make-believe play Dispel child's fears that result from confusion over fantasy and reality Discuss child's dreams, ideas, and imagination with him/her Allow child to have imaginary friends Read fiction and non-fiction books and share family and traditional oral stories with child and discuss how they are different



#### Some Indicators for Children:

- Takes on pretend roles and situations, using the appropriate language, tone, and movements (e.g., pretends to be a baby, crawling on the floor and making baby sounds)
- Engages in complex make-believe play (e.g., theme-oriented play that involves multiple characters and settings)
- Makes connections between characters in books, stories, or movies, with people in real-life
- Questions if characters in books, family and traditional oral stories, and movies are real or not

#### Some Strategies for Caregivers:

- Engage child in activities and interactions that develop fantasy characters while helping them differentiate between makebelieve and reality
- Help child distinguish between cartoons, puppets, characters in books and movies, and real people

Some Indicators for Children:

 Explains if a story is real or make-believe, when prompted

60 MONTHS TO KINDERGARTEN ENTRY

- Understands and expresses when fantasy is influencing actions (e.g., "I was just pretending to do that.")
- Recognizes that some characters, places, and objects in books, movies, television shows, and some family and traditional oral stories are not real

#### Some Strategies for Caregivers:

- Engage child in activities using makebelieve (e.g., tell a story and engage child in making up the ending)
- Demonstrate, explain, and engage child in activities and interactions that identify real characters, places, and objects in books, movies, television shows as well as family and traditional oral stories

DOMAIN FOUR

# and General **Knowledge**

Mathematics and Numeracy: Number Sense and Operations

# GOAL 38 CHILDREN DEMONSTRATE KNOWLEDGE OF NUMBERS AND COUNTING

#### **BIRTH TO 18 MONTHS**

#### Some Indicators for Children:

- Understands the concept of "more" in reference to food or play
- Uses gestures to request "more"
- Imitates rote counting using some names of numbers

#### Some Strategies for Caregivers:

- Count objects in child's environment "out loud" in the home language
- Demonstrate, explain, and engage child in activities that show "more" versus "less"
- Sing songs, tell stories, and read books with numbers and counting
- Provide number/numeral materials in child's environment (e.g., large, age appropriate magnetic numerals)

#### 18 TO 36 MONTHS

#### Some Indicators for Children:

- Counts to at least five from memory in home language (e.g., recites, "one, two, three..." or "atauciq, malruk, pingayun..." or "isa, dalawa, tatlo...")
- Imitates counting rhymes or songs (e.g., "Five Little Monkeys")
- Recognizes some quantities (e.g., sees two blocks and says "two")
- Identifies quantity and comparisons of quantity (e.g., all, some, none, more, less)

- Use numerical concepts in everyday routines (e.g., ask child if he/she would like one or two more pieces of something)
- Pair objects during daily activities (e.g., "One child gets one snack.")
- Provide child with math-related toys and objects from own and other cultural backgrounds
- Model using math and writing numerals in daily activities (e.g., paying bills)



## Some Indicators for Children:

DOMAIN FOUR

and General

**Knowledge** 

Cognition

- Names some numerals
- Recognizes that a single object is "one" regardless of size, shape, or other attributes
- Understands that numbers represent quantity (e.g., gets three apples out of the box)
- Applies numbers and counting concepts to daily life (e.g., counts number of children who have raised their hand)
- Differentiates some letters from numerals
- Recognizes, names, and writes some numerals
- Names the numbers in order to ten or more from memory
- Counts at least five objects in one-to-one correspondence, without assistance
- Understands that the last count represents the quantity of what has been counted
- Understands the quantity is not affected by the order of counting
- Groups objects and counts the number of groups
- Applies counting to new situations (e.g., counting objects, counting groups)
- Uses numbers to predict and make realistic guesses (e.g., "I think there are about twenty marbles in that jar.")
- Tells what number comes before or after a given number up to five

#### Some Strategies for Caregivers:

- Talk aloud while doing simple math computations (e.g., number of snacks for the number of children)
- Play card or board or other culturally appropriate games that use counting with the child
- Engage child in counting objects during daily routines
- Demonstrate to child that numbers have meaning (e.g., speed limits, temperature, prices)
- Provide a variety of objects for child to handle and manipulate (e.g., buttons, stones, pine cones)

#### 60 MONTHS TO KINDERGARTEN ENTRY

#### Some Indicators for Children:

- Counts to at least 20 from memory
- Understands that when counting items they must be counted only once and none should be left out
- Uses math manipulatives, games, toys, and coins in daily activities
- Uses basic numbers and counting operations (e.g., "I gave Chua one of my blocks. Now she has two blocks.")
- Tells what number comes before or after a given number to 20, with assistance
- Explains the difference between addition and subtraction, with assistance

- Estimate how many objects you have or will see and then count out loud
- Pose math questions that apply to daily life (e.g., "How many days until we have school again, or the next steam-bath or sauna?")
- Model writing simple math equations that are relevant to daily life (e.g., "How many jars of jam are left?")
- Engage child in activities and interactions that use numbers and counting (e.g., play grocery store, engage child in recording inventories of canned goods or fish)
- Have child divide objects equally among a group of people by assigning one for each person in turn and checking that the quantities are the same (e.g., each person gets three strips of dry fish or five different color crayons)

#### Mathematics and Numeracy: Measurement

GOAL 39

CHILDREN DEMONSTRATE SOME KNOWLEDGE OF SIZE, VOLUME, HEIGHT, WEIGHT AND LENGTH

#### **BIRTH TO 18 MONTHS**

#### Some Indicators for Children:

- Plays with toys and objects with different sizes and shapes
- Orders a few objects by size, with assistance

#### Some Strategies for Caregivers:

- Provide opportunities to develop an understanding of volume (e.g., filling, emptying)
- Describe the size, volume, weight, and length of people, toys, and objects
- Provide child with toys that have incremental sizes (e.g., nesting cups, stackable rings) from own and other cultural backgrounds

#### 18 TO 36 MONTHS

#### Some Indicators for Children:

- Uses size words, such as "many," "big," and "little," appropriately
- Fills and empties containers (e.g., with sand or water)
- Compares the size of various everyday objects (e.g., puts different people's shoes side by side to see which is longest)
- Identifies things that are big or small, heavy or light, tall or short, with assistance
- Looks at two objects and identifies which one is bigger or smaller
- Explores measuring tools (e.g., measuring cup, ruler)
- Demonstrates comparative behavior by nesting up to five cups
- Orders objects by size, volume, height, weight, and length with assistance

- Provide sand and water play, giving child opportunities to pour, fill, scoop, weigh, and dump
- Provide opportunities for child to measure (e.g., during cooking, art projects, grocery shopping)
- Help child to arrange blocks, toys, or objects from smallest to largest or longest to shortest
- · Chart child's changes in height and weight



#### Some Indicators for Children:

- Engages in activities that explore and develop vocabulary for length and weight
- Uses measuring tools in play activities (e.g., measuring tape, measuring cups)
- Estimates size (e.g., "I'm as tall as the yellow bookshelf.")
- Labels objects using size words
- Exhibits spontaneous comparison by ordering objects by size, volume, height, weight, and length

#### Some Strategies for Caregivers:

- Model and engage use of conventional measuring tools and methods in everyday situations
- Demonstrate, explain, and engage child in activities that use non-standard measurement (e.g., using handfuls to measure rice, using footsteps to measure distance)

#### Some Indicators for Children:

Measures sand or water using a variety of containers

60 MONTHS TO KINDERGARTEN ENTRY

- Measures ingredients for a cooking project, with guidance
- Uses some conventional vocabulary of measurement (e.g., inch, cup, pound), though may not have exact understanding of meaning
- Estimates measurements using size, volume, height, weight, and length (e.g., how many steps it will take to walk across the room)
- Demonstrates comparative behavior by matching objects correctly (e.g., bolts to nuts, jars to lids, greeting cards to envelopes)

- Demonstrate, explain, and engage child in activities that measure with common measuring tools
- Play measuring games with child (e.g., "Which is heavier?" "Which is longer?")

Mathematics and Numeracy: Properties of Ordering

# GOAL 40 CHILDREN SORT, CLASSIFY, AND ORGANIZE OBJECTS

#### **BIRTH TO 18 MONTHS**

# Some Indicators for Children:

 Groups a few objects by color, shape, or size, with assistance

# Some Strategies for Caregivers:

- Sing songs and read books that name colors or identify shapes and objects with similarities
- Demonstrate, explain, and provide opportunities for child to sort and classify (e.g., "Pick up all of the toys that are animals.")
- Provide child with objects in a variety of shapes, colors, and sizes (e.g., plastic containers, jar lids)
- Point to different patterns and identify the contrasts (e.g., "red, black, red, black...")

#### 18 TO 36 MONTHS

# Some Indicators for Children:

- Collects items that have common characteristics (e.g., red blocks, shells, leaves)
- Arranges objects in lines (e.g., makes a row of blocks)
- Sorts objects by one characteristic (e.g., color)
- Recognizes objects arranged in series (e.g., small, medium, large)
- Identifies categories of objects (e.g., dogs, cats, deer, moose, and bears are all animals), with assistance
- Matches simple two-dimensional shapes in form boards and puzzles (e.g., circles, squares, triangles)
- Identifies two geometric shapes (e.g., circle, square)
- Creates and copies simple shapes made by others

- Demonstrate and explain simple patterns using children, objects, or a flannel board
- Engage child in comparing and ordering materials and objects of the same shape and color (e.g., blocks, crayons)
- Engage child in activities and interactions that notice patterns in nature (e.g., types of leaves)
- Make color, shape, and sound patterns and encourage child to participate with you
- Play matching games with child, incorporating familiar patterns from child's cultural background, neighborhood, and community (e.g., artwork, murals, clothing, utensils)
- Provide play and art materials that have different shapes (e.g., circles, squares, triangles)
- Demonstrate, explain, and engage child in activities that identify culturally specific patterning in artwork or objects used in the environment



# Some Indicators for Children:

- Orders several objects on the basis of one characteristic through trial and error (e.g., puts four blocks in a row from smallest to largest)
- Systematically explores patterns with a variety of materials
- Classifies everyday objects that go together (e.g., shoe/sock, pencil/paper, comb/brush)
- Compares shape and size of objects
- Creates, builds, or draws shapes
- Orders shapes from smallest to largest (e.g., orders various circle sizes)

# Some Strategies for Caregivers:

- Demonstrate and explain examples of patterns for child to create and recreate
- Engage child in activities and interactions that look for patterns in the house. classroom, or nature
- Play classification games with child (e.g., gather a group of items that include pairs of objects that go together - shoe/sock, flower/vase - match items that go together)
- Use accurate words to promote child's understanding of shapes
- Engage child in recognizing shapes in the environment (e.g., octagonal stop sign, bowls are circular)

#### 60 MONTHS TO KINDERGARTEN ENTRY

# Some Indicators for Children:

- Sorts objects into categories, classifying and comparing according to a characteristic (e.g., size, color)
- Recognizes, describes, duplicates, and extends a two-part pattern (e.g., A/B, circle/ square)
- Describes how and why objects are arranged or sorted the way they are

- Engage child in creating his or her own patterns
- Engage child in activities that arrange collections into groupings using different rules that you make up together
- Engage child in creative art projects that use shapes (e.g., "You can draw a house by putting a triangle on top of a square." "You can draw a rectangle for the door.")
- Play games that challenge child to describe and identify shapes
- Provide materials in shapes that can be used to represent or recreate murals or other art forms in the community

Sci

Science: Scientific Thinking

GOAL 41

# CHILDREN COLLECT INFORMATION THROUGH OBSERVATION AND MANIPULATION

#### **BIRTH TO 18 MONTHS**

# Some Indicators for Children:

- Turns head toward sounds or voices
- Gathers information through the senses (e.g., mouthing, grasping, reaching)
- Uses more than one sense at one time (e.g., uses sight, touch, and hearing by examining and shaking a toy)
- Observes objects in the environment for a brief period of time
- Uses another object or person as a tool (e.g., expresses the desire to be picked up to reach something, uses block to push buttons on a toy)

# Some Strategies for Caregivers:

- Follow child's lead as he/she explores the environment
- Provide opportunities for safe observation and exploration (e.g., padded surfaces)
- · Show child self in the mirror
- Demonstrate and explain how things can be manipulated to make them different and/or more useful
- Provide objects that invite exploration with multiple senses (e.g., rattle with bright colors and different textures)

### 18 TO 36 MONTHS

# Some Indicators for Children:

- Uses all five senses to examine different objects with attention to detail
- Identifies similarities or differences in objects
- Systematically explores natural phenomena through one or more of the five senses (e.g., notices different types of insects)

- Provide opportunities for child to explore natural objects and events
- Explore the environment with child and show interest in objects found and observed
- Provide materials for a variety of sensory experiences
- Provide opportunities for child to examine things in detail by asking open-ended questions





# Some Indicators for Children:

- Identifies and distinguishes between senses (e.g., tastes, sounds, textures)
- Uses non-standard tools (e.g., blocks, paper tubes) to explore the environment
- Uses standard tools (e.g., magnets, magnifying glass) to explore the environment
- Participates in experiments provided by adults and describes observations (e.g., mixing soil and water to make mud)

# Some Strategies for Caregivers:

- Provide opportunities for child to learn through all of the senses (e.g., provide active and large motor strategies to support scientific thinking)
- Provide opportunities for child to share observations through pictures and words
- Help child represent his/her observations using charts and graphs

# Some Indicators for Children:

 Seeks information through observation, systematic exploration, and conversations

60 MONTHS TO KINDERGARTEN ENTRY

- Uses simple tools and equipment to extend the senses and gather data
- Identifies, describes, and compares properties of objects
- Recognizes charts and graphs as a way to collect, organize, record, and describe information

# Some Strategies for Caregivers:

- Help child develop records of observations (e.g., drawings, objects, photos) from walks in the neighborhood
- Encourage child to draw pictures of observations

# Cognition and General Knowledge

Science: Scientific Thinking

GOAL 42

CHILDREN ENGAGE IN EXPLORING THE NATURAL WORLD BY MANIPULATING OBJECTS, ASKING QUESTIONS, MAKING PREDICTIONS, AND DEVELOPING GENERALIZATIONS

# **BIRTH TO 18 MONTHS**

# Some Indicators for Children:

- Actively uses one or more sense to explore environment (e.g., touch, sight, smell, taste, hearing)
- Expresses a sense of wonder about the natural world (e.g., reaches for objects, puts objects in mouth or rubs on cheek, rolls objects in hands, drops objects on floor)
- Investigates new phenomena (e.g., reaches out to touch rain)
- Tries new activities, motions, experiences
- Progresses from trial and error to solving problems more systematically, with assistance

# Some Strategies for Caregivers:

- · Provide child with opportunities to play in and explore the natural world
- Explore objects and the environment together with child
- Bring appropriate plants and animals

#### 18 TO 36 MONTHS

# Some Indicators for Children:

- Asks simple questions about the natural world (e.g., "Where did the rainbow go?")
- Observes and/or manipulates objects and events to answer simple questions about the natural world
- Demonstrates restraint of impulsivity before engaging in an activity
- Makes guesses about what might happen based on past experience

- Provide opportunities for child to ask questions about the environment and provide descriptive answers
- Engage child in discussions about thinking ahead by asking "what if" questions about the natural world
- Help child notice patterns in behaviors and to discuss what comes next (e.g., "After we read a bedtime story, we turn out the lights.")

exploration		



# Some Indicators for Children:

- Asks questions and finds answers through active exploration
- Records information from an experience (e.g., drawing, storytelling, writing, photographing)
- Makes predictions and develops generalizations based on past experiences
- Uses vocabulary that shows recognition of scientific principles to explain why things happen (e.g., uses words such as sink, float, melt, freeze)

# Some Strategies for Caregivers:

- Help child to find the answers to "why" questions through active exploration and reflection
- Demonstrate, explain, and engage child in activities that make predictions about natural events (e.g., growing seeds, caring for animals, charting weather)
- Invent and conduct simple experiments with child (e.g., which object will sink and which will float)
- Engage child in simple and nutritious cooking projects from own and other cultural backgrounds, demonstrating simple scientific principles (e.g., freeze, melt, liquid, solid)

# Some Indicators for Children:

 Collects information about objects and events in the natural world

60 MONTHS TO KINDERGARTEN ENTRY

- Communicates information learned from exploration of the natural world (e.g., "We picked lots of berries." "The snow was cold and wet.")
- Makes reasonable explanations, without assistance
- Describes and discusses predictions, explanations, and generalizations based on past experiences

- Engage child in experiments with everyday items (e.g., water and flour)
- Engage child in "if then" questions (e.g., "If I keep pouring water into this cup, what will happen?")
- Engage child in thinking about scientific processes (e.g., "How can we find out what kind of insects live in this dirt?" and other open ended questions).
- Observe, listen for questions, ideas, and theories that relate to child's wonder of the natural world



GOAL 43

# CHILDREN OBSERVE AND DESCRIBE CHARACTERISTICS OF LIVING THINGS

#### **BIRTH TO 18 MONTHS**

# Some Indicators for Children:

- Responds to plants, animals, and other people in the environment (e.g., reaches for caregiver, grabs a flower, points and squeals at a dog)
- Explores characteristics of certain living things (e.g., picks up an earthworm, tries to catch ants)

# Some Strategies for Caregivers:

- Sing songs and read books from a variety of cultural backgrounds with child that describe plants and animals and how they grow and change
- Take child on field trips to places where he/ she can observe and explore living things (e.g., zoo, farm, park, beach, fish hatchery)

# 18 TO 36 MONTHS

# Some Indicators for Children:

- Explores and investigates physical properties of living and non-living things
- Demonstrates understanding of how things grow and change
- Comments on what it takes to make things grow (e.g., "That plant needs water.")

- Take advantage of everyday events to talk with child about nature and science (e.g., the changing weather)
- Help child safely observe animals and insects around the home and neighborhood
- Provide child with opportunities to play outside
- Provide opportunities for child to observe and interact with live animals and plants (e.g., field trips to the tundra, sea coast, river, forest, farm, zoo, veterinarian's office, fish hatchery, science museum, aquarium, plant nursery)
- Read or act out stories and legends about plants and animals from child's cultural background



# Some Indicators for Children:

- Identifies things as living or non-living based on their characteristics (e.g., breathes, moves, grows)
- Describes characteristics of plants, animals, and people (e.g., "That tree grew really tall!")
- Systematically explores and describes similarities, differences, and categories of plants and animals
- Demonstrates understanding of changes in the appearance, behavior, and habitats of living things (e.g., plants, spider webs)
- Asks questions about growth and change in plants and animals

# Some Strategies for Caregivers:

- Provide opportunities for child to use all five senses to learn about the outdoor environment (e.g., listen for sounds of nature, watch small insects, smell freshly picked tundra tea or mowed grass, touch rough pine cones)
- Explain and engage child in activities that explore plants and animals, including those found in diverse cultures
- Provide opportunities for child to take care of living things (e.g., non-toxic houseplants, pets)

# 60 MONTHS TO KINDERGARTEN ENTRY

# Some Indicators for Children:

- Observes and describes characteristics, basic needs, and simple life cycles of living things
- Describes simple relationships between animals, plants, and the environment (e.g., "Fish live in water." "Some animals eat plants.")
- Takes care of familiar plants and animals (e.g., waters houseplants, feeds pet fish)

- Engage child in activities and interactions that lead to thinking about how things live, grow, change, and die
- Read stories to child about growth and change of living things
- Have child tell a story or draw a picture about an animal that changes
- Plant seeds with child, nurture them together, and monitor the changes

Science: Scientific Knowledge

# GOAL 44 CHILDREN OBSERVE AND DESCRIBE CHARACTERISTICS OF THE EARTH

# **BIRTH TO 18 MONTHS** 18 TO 36 MONTHS Some Indicators for Children: Some Indicators for Children: · Observes sun and clouds · Asks questions about the earth Enjoys outdoor play Identifies weather (e.g., sun, rain, snow) Enjoys playing with water, sand, and mud Identifies or labels earth's materials (e.g., water, rocks, dirt, leaves) Demonstrates curiosity about the natural Some Strategies for Caregivers: environment by asking "why" questions (e.g., "Why is the grass green?") Take child on walks, describing what you Read non-fiction books and sing songs with Some Strategies for Caregivers: child that describe the properties of the Provide opportunities for child to play safely with water Engage child in safe activities to explore dirt, sand, and water Play with child outside and talk about safety issues (e.g., wearing warm clothes, not getting lost, etc.) Introduce child to pictures of natural phenomena (e.g., sea, caves, waterfalls, forests) Provide opportunities for child to explore his/her natural environment Demonstrate, explain, and provide activities for child to take care of the environment



# Some Indicators for Children:

- Investigates properties of rocks, dirt, and water
- Recognizes and provides simple descriptions of the states of matter (e.g., "Water is wet.")
- Makes simple observations of the characteristics and movement of sun, moon, stars, and clouds
- Discusses changes in the weather and seasons, using common weather-related vocabulary (e.g., rainy, sunny, windy)

# Some Strategies for Caregivers:

- Provide opportunities for child to share observations of the earth
- Discuss the environment with child
- Help child develop a nature collection (e.g., leaves, shells)
- Go to museums or community events that focus on the natural world (e.g., traditional cultural festivals such as Nalukatag (the Blanket Toss festival), Bladder Festival, Dog Salmon Festival, Celebration, stick dance, Native Youth Olympics, visit a planetarium or aquarium, participate in an Earth Day event)

# Some Indicators for Children:

Identifies and distinguishes between landscapes (e.g., mountains/hills; rivers/ lakes)

60 MONTHS TO KINDERGARTEN ENTRY

- Identifies changes that occur in nature over time
- Describes, draws, or writes about environmental changes (e.g., erosion, tides, earthquakes)
- Shows an emerging ability to "read" the weather (e.g., if cloudy, predicts that it might rain)

# Some Strategies for Caregivers:

- Guide child's efforts to identify, record, and describe changes in weather
- Engage child in exploring properties of the earth as found in his/her daily natural environments (e.g., dig in the soil, explore puddles, describe how different types of weather feel)

# DOMAIN FOUR Cognition and General **Knowledge**

Social Studies: History

GOAL 45

CHILDREN DIFFERENTIATE BETWEEN EVENTS THAT HAPPEN IN THE PAST, PRESENT, AND FUTURE

# **BIRTH TO 18 MONTHS**

# Some Indicators for Children:

- Shows anticipation for regularly scheduled daily activities
- Recognizes the beginning and end of an event (e.g., claps at the end of a song)
- Recalls information about the immediate past (e.g., after eating, says "All done!")

# Some Strategies for Caregivers:

- Demonstrate, explain, and give child routines, talking about what happens before and after
- Label events and routines (e.g., use time words such as today, tomorrow, next, later, long ago)
- Look at photo album or family videos with child

# 18 TO 36 MONTHS

# Some Indicators for Children:

- Anticipates recurring events in typical routines (e.g., "After I eat lunch, I will hear a story.")
- Connects new experiences to past experiences
- Experiments with general terms related to the elements of time (e.g., "Today we are going to Grandma's.")
- Makes predictions about what may occur in the future

- Use pictures to talk with child about what will happen in the future and what has happened in the past
- Tell stories from the past, indicating awareness of time by beginning, "A long time ago..."
- Talk with child to recall what happened yesterday or last night
- Show child pictures and tell stories about the way something or someone looked in the past compared to now



# Some Indicators for Children:

- Retells a simple story or event in roughly sequential order
- Uses time-related words and concepts (e.g., first/last, morning/night, vesterday/today), though not always accurately
- Gives simple accounts of what happened that day
- Establishes causal patterns between past, present, and future events, with assistance
- Uses phrases that suggest awareness of the past (e.g., "When I was a baby...")

# Some Strategies for Caregivers:

- Engage child in play activities with timekeeping materials (e.g., clocks, watches, timers, calendars)
- Demonstrate, explain, and provide activities for child about what will happen in the future and what has happened in the past ("What did you have for lunch today?")
- Engage child and family members in activities and interactions about family and community history
- Count down days to an event with concrete materials (e.g., remove a link on paper chain each day)

# Some Indicators for Children:

Retells a more complex story or event in somewhat sequential order

60 MONTHS TO KINDERGARTEN ENTRY

- Begins to use the vocabulary for days of the week and names of the months
- Describes events or objects from his/her personal or family history
- Begins to understand that people in the past lived differently than people do today
- Uses the future tense to discuss plans
- Progresses in understanding similarities and respecting differences among people, such as genders, race, special needs, culture, language, and family structures
- Recognizes pictures of parents or grandparents when they were young.

# Some Strategies for Caregivers:

- Engage child in activities that draw or write about a memory from a family, community, or cultural event
- Read books with child from a variety of cultures that have historical content
- Examine evidence of change over time in meaningful ways to child (e.g., photographs of him/herself)
- Help child make a scrapbook of his/her life
- Help children organize an event honoring traditional elders and long time community members, including opportunities for conversation and storytelling
- Doint out picture

# DOMAIN FOUR Cognition and General **Knowledge**

Social Studies: Geography

# GOAL 46

# CHILDREN DEMONSTRATE AWARENESS OF LOCATION AND SPATIAL RELATIONSHIPS

# 18 TO 36 MONTHS **BIRTH TO 18 MONTHS** Some Indicators for Children: Some Indicators for Children: Explores environment in the presence · Distinguishes between near and far of caregiver Experiments with physical relationships (e.g., on/under, inside/outside) Explores spatial relationships (e.g., attempts to fit own body in boxes or tunnels)-Shows interest in investigating geography tools (e.g., map, compass, globe, Develops awareness of own body and how much space it takes up navigational charts) Some Strategies for Caregivers: Some Strategies for Caregivers: Provide a safe "child-proof" environment Use position words in a conscious way (e.g., (e.g., cover electrical outlets, keep poisons suggest child puts magazine under the and items that child may choke on out of book that is on the table) child's reach) Play with child, creating situations related to Provide many opportunities for child to travel (e.g., take "trips" on a bus or plane, explore the environment use road maps and pictures of different places he/she has been) Explain objects that child sees and discovers in the environment Provide child with opportunities to experience different physical positions (e.g., floor time, carrying time)



# Some Indicators for Children:

- Uses words to indicate direction, position, and size, but may not always be accurate
- Creates representations of locations and space during play (e.g., builds steep mountain road in sandbox)
- Identifies where he/she lives
- Understands physical relationships (e.g., on/under, inside/outside)

# Some Strategies for Caregivers:

- Play games with child that incorporate using and responding to position words (e.g., left, right, first, last, big, little, top, bottom)
- Use directional terms when traveling (e.g., "We will turn left at the next street.")
- Take walking trips around the neighborhood and talk about geographic features and landmarks
- Incorporate pictures or murals of mountains or other landmarks in child's life (e.g., use laminating paper to secure pictures onto blocks for block play)

# Some Indicators for Children:

Talks about location using appropriate vocabulary (e.g., near/far, over/under, next

60 MONTHS TO KINDERGARTEN ENTRY

- Describes some concepts of distance or space (e.g., knows it is far to Grandpa's house)
- Recognizes that real places can be represented with symbols

# Some Strategies for Caregivers:

- Engage child in activities that create representations of his/her immediate environment (e.g., home, classroom, village, or neighborhood)
- Draw simple maps and directions that can be followed around the home or yard to find objects

Knowledge

Social Studies: Geography

GOAL 47

CHILDREN DEMONSTRATE KNOWLEDGE OF THE RELATIONSHIP BETWEEN PEOPLE, PLACES, AND REGIONS

# **BIRTH TO 18 MONTHS**

# Some Indicators for Children:

- Recognizes some familiar places (e.g., home, store, grandparent's house)
- Knows where favorite toys or foods are stored in own home

# Some Strategies for Caregivers:

- Give child many opportunities to explore the environment
- Narrate what child sees and finds in the environment, such as landforms or animals that are local to the region
- Describe the weather outside when walking or looking out the window together

# 18 TO 36 MONTHS

# Some Indicators for Children:

- Distinguishes different environments by the people or signs that are a part of that environment (e.g., see pictures of fish and says "They live in water.")
- Recognizes own house and other homes the child visits frequently when approaching
- Recognizes familiar buildings (e.g., school, post office, library, community building)

- Read aloud books and tell family and traditional oral stories about children living in different climates and discuss how their food, clothing, and houses are different
- Take child to geographical locations that may be unfamiliar (e.g., parks, mountains, ocean, new neighborhoods)
- Take child for walks around their own environment and community and point out signs and landmarks that indicate locations



# Some Indicators for Children:

- Matches objects to their usual geographic locations (e.g., stove in the kitchen, bed in the bedroom, tree in the park)
- Develops awareness of some characteristics of own geographic region (e.g., "It rains/snows here a lot.")
- Recognizes where he/she is while traveling in familiar areas, most of the time
- Begins to express and understand concepts and language of geography in the contexts of the classroom, home, and community

# Some Strategies for Caregivers:

- Explain and provide activities about where child has been on trips or other places he/ she has lived
- Demonstrate and explain the use of maps and globes in the presence of child
- Point out rivers and glaciers that shape the environment

# 60 MONTHS TO KINDERGARTEN ENTRY

# Some Indicators for Children:

- Describes some physical characteristics (e.g., bodies of water, mountains, weather) and some of the social characteristics of the corresponding communities (e.g., types of shelter, clothing, food, jobs)
- Helps to navigate on journeys (e.g., "After you pass the big red barn, then my house is next." or "I live by the bus stop.")
- Understands that there are different places that people live

# Some Strategies for Caregivers:

- Engage child in drawing, building with blocks, and creating models of real places
- Help child make drawings or models of his/ her village, neighborhood, house, or school

Engage child in activities and interactions

that explore other places that people live (e.g., books, magazines, documentary films) Social Studies: Economics

# GOAL 48 CHILDREN DEMONSTRATE AWARENESS OF ECONOMIC CONCEPTS

# **BIRTH TO 18 MONTHS** 18 TO 36 MONTHS Some Indicators for Children: Some Indicators for Children: Depends on others to provide for wants and Recognizes relationship between supply and demand (e.g., understands that he/she needs cannot have another cracker because they are all gone) Some Strategies for Caregivers: Recognizes and uses objects for barter or trade during play, with assistance Read aloud books about different types of occupations Explain people's different jobs in context Some Strategies for Caregivers: (e.g., "I'm going to work now.") Provide child with play materials that have economic uses (e.g., cash registers, wallets, purses, checkbooks, credit cards, receipts) for dramatic play Use the names of coins and currency, demonstrating and explaining both their real and relative value Provide opportunities for child to make choices and discuss consequences of choices Read aloud to child books about jobs in different parts of the world



# Some Indicators for Children:

- Demonstrates awareness of money being needed to purchase goods and services
- Plays store or restaurant with play or real money, receipts, credit cards, telephones
- Talks about what wants to be when he/she grows up
- Demonstrates understanding of sharing and interdependence

# Some Strategies for Caregivers:

- Engage child in activities that call for them to purchase things in dramatic play (e.g., grocery store, bank, post office, shoe store)
- Involve child when using real currency and coins in every day situations
- Demonstrate, explain, and provide activities about how all people need food, shelter, and clothing
- Demonstrate, explain, and provide activities about how things can be used as a substitute for money (e.g., checks, coupons, credit/debit cards, subsistence goods)
- Help child cooperate and share with others, in order to demonstrate the value of interdependence

# Some Indicators for Children:

- Realizes that making one choice means that you may not be able to do something else
- Recognizes that people rely on others for goods and services

60 MONTHS TO KINDERGARTEN ENTRY

- Understands the concept of saving resources for use in the future
- Accurately names some coins and money bills (e.g., penny, nickel, dollar bill)
- Recognizes that some things are owned by people and other things are collective goods
- Demonstrates understanding that coins of different sizes and colors have different names

# Some Strategies for Caregivers:

- Engage child in activities that call for them to make "trades" (e.g., trading two crayons for a marker during art time)
- Discuss why people save items and resources for the future (e.g., child's button blanket, piggy bank, dry fish, jam)
- Model sound resource planning and use for both subsistence and monetary based economies (e.g., seasonal changes and cycles, the resources they bring and how families and communities utilize them including their cultural importance, as well as banking, budgeting, saving, and spending practices), and explain how these decisions are made
- Demonstrate and explain where appropriate that there are some things that no one owns and some things everyone owns (e.g., sunshine, air, ocean, public property such as parks)

		1/

DOMAIN FOUR

DOMAIN FOUR
Cognition
and General
Knowledge

Social Studies: Ecology

GOAL 49

# CHILDREN DEMONSTRATE AWARENESS OF THE RELATIONSHIP BETWEEN HUMANS AND THE ENVIRONMENT

#### **BIRTH TO 18 MONTHS**

# Some Indicators for Children:

- Expresses interest in nature (e.g., flowers, a breeze, snow)
- · Recognizes trash as trash
- Knows where the trash receptacle and recycle bin, if available, are in own home or learning setting

# Some Strategies for Caregivers:

- Engage child in regular outdoor play
- Model environmentally responsible behavior (e.g., not littering, picking up trash on a walk, discarding trash in appropriate receptacle)

#### 18 TO 36 MONTHS

# Some Indicators for Children:

- Helps with home and class routines that keep the house/classroom clean
- · Discards trash in appropriate receptacle
- Recognizes and responds to characteristics of the environment (e.g., exclaims out loud when he/she sees bird or a very tall tree)
- Uses natural objects for play (e.g., makes mud pies, makes a house out of sticks, uses leaves for a pillow)

- Demonstrate, explain, and engage child in activities about the environment and what people can do to protect it
- Make taking care of the indoor and outdoor environment a normal part of the daily routine
- Use recycled materials to create props for play
- Carry a plastic bag on walks with child so you can safely pick up litter
- Collect and use natural materials for play





# Some Indicators for Children:

- Shows awareness of environment by noticing features of own home and other familiar places (e.g., recounts how water was flowing over the road on the way to store)
- Recognizes things that do not belong in the environment (e.g., litter)
- Participates in protecting equipment and materials from weather or other natural phenomena

# Some Strategies for Caregivers:

- Engage child in keeping a room or space clean and tidy
- Demonstrate, explain, and provide opportunities for child to see how re-using and recycling empty containers and papers can help the environment
- Discuss what it would be like if everyone threw their garbage on the ground instead of taking it to a trash receptacle
- Read or tell ecology-related stories set in various cultural communities
- Recycle with child; sort cans, bottles, and paper into the proper recycling containers where available
- Demonstrate and discuss the complete and multiple uses of natural resources

#### Some Indicators for Children:

Recognizes, with adult support and guidance, how people can take care of the earth's limited resources or damage the earth

60 MONTHS TO KINDERGARTEN ENTRY

- Exhibits simple concepts of conservation (e.g., uses paper judiciously, does not waste water)
- Shows interest in understanding how animals gather and store food, sleep, and live

# Some Strategies for Caregivers:

- Take child on a visit to an outdoor recreation area (e.g., local pond or park) and talk about what is found, what belongs there, what has been left by people, and what to do about that behavior
- Let child choose a regular chore to help clean up his/her immediate environment
- Demonstrate and explain what happens when cans, paper products, and plastic are thrown in trash bins and/or recycle bins where available
- Demonstrate and explain the use of a resource and its proper care (e.g., not wasting animals taken for subsistence. storage of heating fuel or gasoline)

# Cognition and General **Knowledge**

Social Studies: Technology

# GOAL 50 CHILDREN USE TECHNOLOGY APPROPRIATELY

# **BIRTH TO 18 MONTHS**

# Some Indicators for Children:

- Enjoys listening to music from a CD player or radio
- Shows interest in technology (e.g., turns toward ringing telephone)
- Enjoys using play technology objects (e.g., wind-up toy)
- Turns a light switch on and off

# Some Strategies for Caregivers:

- Provide a safe "child-proof" environment (e.g., cover electrical outlets, keep electronic appliances safely out of child's reach)
- Discourage use of television, videotapes, and computers
- Provide child with experiences and materials that demonstrate how objects can assist in accomplishing a task (e.g., place object on blanket, demonstrate to child how to pull blanket toward self to get the object)

### 18 TO 36 MONTHS

# Some Indicators for Children:

- Plays with battery-operated toys and learning objects, with assistance
- Operates a simple tape or CD player to listen to a recorded story, with assistance
- Makes mechanical toys work, if labeled safe for children under 3

- Demonstrate, explain, and provide opportunities for child to use phone skills (e.g., "Hello," "goodbye," words instead of gestures)
- Limit child's television/video time to no more than 1 to 2 hours per day of quality children's programming
- Engage child in listening to story tapes and music from own and other cultural backgrounds
- Ensure that all technology-based resources child is exposed to (e.g., television programming, computer software) reflect and affirm diverse cultures, languages, and ethnic heritages
- Eliminate all technology-based resources (e.g., television programming, computer software) that contain violence
- Demonstrate, explain, and provide opportunities for child to see how assistive technology helps people (e.g., motorized wheelchairs, communication devices)



# Some Indicators for Children:

- Communicates with family members or other familiar people using telephone or other communication device, with assistance
- Identifies some materials as natural or as human-made and explains how he/she knows the difference
- Describes stories, images, or sounds experienced with technology (e.g., music on CD player, program on television, story heard on tape)
- Uses accurate vocabulary to identify technology (e.g., camera, computer, printer, television)

# Some Strategies for Caregivers:

- Demonstrate, explain, and provide opportunities for child to feel and use a variety of natural materials (e.g., wood, cotton, fur, wool, stone, leather) and humanmade materials (e.g., plastic, Styrofoam, paper) to learn their characteristics and capabilities
- Invent and construct simple objects or structures that can be used to assist in a task, using common tools and materials in a safe manner (e.g., a stick of wood with play dough on the tip to use to pick up pieces of paper without stooping over)
- Actively participate with child when watching television or using the computer
- Monitor the quality and limit the quantity of child's computer use

# Some Indicators for Children:

 Identifies ways in which technology helps people accomplish specific tasks (e.g., "The wheelchair helps Alfonso get from one place to another." "E-mail lets you communicate with your friend Qavvik who lives far away.")

60 MONTHS TO KINDERGARTEN ENTRY

- Identifies alternate ways of doing things with and without technology (e.g., can use hands or dishwasher to clean dishes, can travel by foot or by car)
- Considers, with adult guidance, what it must have been like to live without technology in an earlier time
- Uses computer for simple 'point and click' operations on child-appropriate Web sites or software

- Engage child in activities and interactions that call for thinking about and discussing the use of technology in daily life
- Model using technology constructively and responsibly in daily living (e.g., use the computer to check the weather forecast)
- Talk about the values of Native technology as well as western technology (e.g., skin boats are lighter that boats made of aluminum or wood, dried fish does not have to be refrigerated)



GOAL 51

# CHILDREN DEMONSTRATE AWARENESS OF FAMILY CHARACTERISTICS AND FUNCTIONS

# **BIRTH TO 18 MONTHS**

# Some Indicators for Children:

- Kicks legs and squeals when familiar adult appears
- · Initiates contact with caregivers
- Shows affection (e.g., hugs and kisses) to familiar adults
- Develops and maintains trusting relationships with primary caregiver
- Addresses at least two family members by name
- Recognizes immediate family members in photographs

# Some Strategies for Caregivers:

- Involve child in family traditions, rituals, and activities
- Help child identify and name family members and their relationships and roles
- Spend warm, nurturing time with child
- Provide opportunities for child to spend time together with family
- Create a baby-proof family album that child can explore
- Bring child along to family subsistence activities as appropriate (e.g., carry child on back during berry picking, let child watch family cutting up fish from a safe place)

#### 18 TO 36 MONTHS

# Some Indicators for Children:

- · Recognizes family members by voice
- Knows own first and last name
- Recognizes roles within own home (e.g., "Daddy cooks supper and mommy washes the dishes.")
- Pretends to nurture a doll by feeding and talking to it
- Gives names to toys and dolls that reflect family and circle of friends
- · Identifies boys and girls
- Recognizes that family members hunting will provide food for family

- Provide opportunities for family members to talk with child about family history and culture
- Provide props and dress-up clothes for child to play different family roles (both male and female)
- Read aloud books that show people in a variety of roles
- Display photos of child and his/her family at child's eye level
- Encourage child to participate in subsistence activities (e.g., picking berries, setting up camp)



# Some Indicators for Children:

- Describes family members and begins to understand simple relationships to one another (e.g., "Marika is my sister.")
- Talks about grandparents or other family members and discusses how they look different from children
- Identifies self as a member of a specific family and cultural group
- Adopts the roles of different family members during dramatic play
- Tells stories about family routines
- Draws a family portrait
- Joins in singing family songs

# Some Strategies for Caregivers:

- Assist child in creating an All About Me book with pictures and captions
- Read stories about families and talk about child's own and others' families
- Help child distinguish people and relationships (e.g., grandparents, brother, aunt, cousin)
- Provide opportunities for child to spend time engaged with elderly relatives

Some Indicators for Children:

60 MONTHS TO KINDERGARTEN ENTRY

- Recognizes extended family members (e.g., cousins, aunts, uncles)
- Talks about how other children have different family compositions other than own

- Provide opportunities for child to participate in family functions
- Provide opportunities for child to make friends with children who have different family compositions (e.g., children whose grandparents live with them)
- Help child to understand relationship between family members and their roles
- Take child to visit his/her extended family

# Family, Community and Culture: Community

GOAL 52

CHILDREN DEMONSTRATE AWARENESS OF THEIR COMMUNITY, HUMAN INTERDEPENDENCE, AND SOCIAL ROLES

#### **BIRTH TO 18 MONTHS**

#### Some Indicators for Children:

- · Begins to watch other children
- Reaches out to touch other children or grabs their toys
- · Recognizes the names of other children
- Shows recognition of the family members of other children
- Begins to participate in simple parallel play with other children

# Some Strategies for Caregivers:

- Demonstrate, explain, and provide opportunities for child to interact with other children and adults who are in the room
- Provide opportunities for child to play in diverse environments with other children (e.g., play group, park, friend's home)
- Read aloud books about different types of occupations
- Read books with child about families in other communities, cultures, or countries

### 18 TO 36 MONTHS

# Some Indicators for Children:

- Identifies the possessions of other children
- Shows interest in peers by including them in play, referring to them by name
- Recognizes that different people have different roles and jobs in the community
- Functions as a member of various communities (e.g., classroom, neighborhood, faith-based community)
- Shows interest in community workers (e.g., garbage collector, Village Public Safety Officer, mail carrier, health aid)
- Participates in family routines

- Engage child in using clothing and props for dramatic play that represent different roles in society
- Take field trips in the community to increase awareness of roles people play (e.g., library for story hour, fire department, nursery where child can pot plants)
- Encourage child to participate in classroom duties and household chores
- Display pictures and read aloud books, which portray a variety of workers and community helpers reflective of women as well as people from child's own and other cultural backgrounds



# DOMAIN FOUR

# Cognition and General Knowledge

### Some Indicators for Children:

- Identifies people by characteristics other than name, when asked
- Names a parent's job (e.g., nurse, plumber, farmer), but may not know what parent actually does at the job
- Recognizes some community workers and increases awareness of their jobs
- Pretends to be different community workers during play (e.g., grocery store clerk, teacher, construction worker, doctor, fisherperson)
- Recognizes that people have different communities (e.g., family, neighborhood, school, faith-based community, job)

# Some Strategies for Caregivers:

- Take child on field trips to observe community workers
- List with child all of the people you see doing jobs that help others
- Use group time (e.g., family dinner, circle time) to discuss the idea of community and how we are all interconnected
- Engage child in activities and interactions that call for them to express knowledge of social roles through creative art and drama
- Play song games to explore community helper roles
- Demonstrate, explain, and provide opportunities for child to help others, appreciating others' needs and perspectives

#### 60 MONTHS TO KINDERGARTEN ENTRY

# Some Indicators for Children:

- Recognizes others' capabilities in specific areas (e.g., "That woman is good at fixing cars.")
- Identifies some types of jobs and some of the tools used to perform those jobs
- Demonstrates an understanding of social behavior and personal responsibility as a member of a group (e.g., "If you put away the toys, then I'll clean up the art table.")

- Take child on a neighborhood walk and have child draw a picture of his/her neighborhood
- Demonstrate, explain, and provide opportunities for child to observe how people in a community work together
- Engage child in play opportunities that take on different social roles (e.g., salesperson, captain, mail carrier, police/safety officer, health aid, hair stylist)
- Make a book, poster, or mural about people in the community and the jobs they perform
- Support in-depth projects for child to explore his/her immediate community (e.g., field trips, simple interviews with community helpers)

# Family, Community and Culture: Community

# GOAL 53 CHILDREN DEMONSTRATE CIVIC RESPONSIBILITY

#### **BIRTH TO 18 MONTHS**

# Some Indicators for Children:

- · Follows simple directions
- Tries out roles and relationships through imitation (e.g., smiles at self in mirror, plays peek-a-boo)
- Requests assistance when needed
- Looks to caregivers for assistance and guidance

# Some Strategies for Caregivers:

- · Be responsive and nurturing to child
- State rules in a manner that promotes positive thinking rather than negative thinking (e.g., "We use walking feet" instead of "No running")
- Offer child easy-to-follow directions, starting with one step at a time

# 18 TO 36 MONTHS

#### Some Indicators for Children:

- Tries out roles and relationships through dramatic and pretend play
- Recognizes that there may be different rules in different places (e.g., school rules may be different from those at home) and follows appropriate set of rules, with assistance
- Participates actively as a member of the family or classroom community (e.g., helping during clean-up time)
- Helps adult with simple chores

- Discuss how each person, including adults, can share in classroom responsibilities (e.g., cleaning up play areas together)
- Give child options rather than commands
- Engage child in making choices
- Engage child in developing rules for dramatic play
- Demonstrate, explain, and provide opportunities for child to experience interdependent behavior (e.g., attend civic events and community projects)
- Promote linguistic, cultural, and other forms of respect



# Some Indicators for Children:

- Shows awareness of group rules (e.g., waits before painting because the easels are full)
- Helps to make rules for free choice play (e.g., "Only four people at the sand table.")
- Follows rules while playing games and reminds others of the rules
- Responds to another child's needs by sometimes giving and sharing
- Notices if another child is missing an essential article to participate in the group (e.g., other child does not have crayons to draw with)
- Invites other children to join groups or other activities

# Some Strategies for Caregivers:

- Include child in the development of rules to promote interdependence and understanding of the rules
- Establish rules that address bias and prejudice that are understood by child (e.g., "We call other children names that make them feel good about themselves.")
- Take child with you when you go to vote during elections
- Demonstrate and discuss public manners (e.g., asking permission to touch things, saying thank you and goodbye)
- Create opportunities for cooperation (e.g., ask two children to do a task together)

# Some Indicators for Children:

 Exhibits positive citizenship behaviors by sharing, taking turns, following rules, and taking responsibility for classroom jobs

60 MONTHS TO KINDERGARTEN ENTRY

- Participates in democratic group processes as a way of making choices (e.g., voting or discussion)
- Demonstrates awareness of the reasons for rules and laws
- Exhibits personal responsibility, choice, and leadership in the context of self-help skills and duties/roles that benefit the family or class
- Participates in community events that promote interdependence, with assistance

# Some Strategies for Caregivers:

- Discuss with child how rules/standards protect everyone's rights and help to ensure that everybody is safe
- Provide opportunities for child to actively participate in interdependent events (e.g., community volunteer projects such as litter pick-up or serving food to people who are homeless)
- Have child help organize clothes or household items to donate to community organizations
- Demonstrate and explain what could happen when child is not considerate of others

of others		

# Cognition and General Knowledge

Family, Community and Culture: Culture

GOAL 54

# CHILDREN DEMONSTRATE AWARENESS AND APPRECIATION OF THEIR OWN AND OTHERS' CULTURES

#### **BIRTH TO 18 MONTHS**

# Some Indicators for Children:

- Recognizes simple differences between people (e.g., shows curiosity about someone who wears glasses or has skin color other than own)
- Interacts with other children who are of different ethnic and cultural backgrounds, of a different gender, who speak other languages, or have special needs

# Some Strategies for Caregivers:

- Clarify with child's family what is the child's cultural membership
- · Immerse child in his/her own culture
- Share stories, songs, and poems about child's own and other cultures
- Model caring and kindness for all people and treat others with respect and fairness
- Engage child in activities and interactions with many children
- Establish family traditions, rituals, and activities

# 18 TO 36 MONTHS

#### Some Indicators for Children:

- Enjoys poems, stories, and songs about a variety of people and cultures
- Displays knowledge of basic concepts of own heritage and background (e.g., shows pictures or objects from home)
- Asks simple questions about other children and adults (e.g., "Where is Simon?")

- Provide food, music, art materials, books, photos, and dramatic play props that reflect child's own family and culture
- Engage child in activities and interactions with children of other cultures
- Display images reflective of child's own cultural heritage and physical appearance
- Talk about child's unique qualities and those qualities that are similar to other children
- Provide accurate and compassionate answers to help child develop a sense of appreciation for the differences of others



# DOMAIN FOUR

# Cognition and General Knowledge

#### Some Indicators for Children:

- Asks questions about other children's appearance and behavior
- Asks questions about similarities and differences in other people (e.g., language, hair styles, clothing)
- Shows respect for similarities and differences (e.g., does not laugh at somebody who is different)
- Begins to develop awareness, knowledge, and appreciation of own culture

# Some Strategies for Caregivers:

- Create charts and pictures, with child's help, showing names of objects in child's home language and in home languages of other children in child's circle of contact
- Introduce and talk with child about other cultures within his/her community (e.g., visit ethnic restaurants or grocery stores, cultural festivals)
- Teach child words in other languages (e.g., "Hello" in Yup'ik is "Waqaa." "Hello" in Spanish is "Hola." in Chinese it is "Ni hao." "Good morning" in Tagalog is "Magandan umaga.")
- Choose books, music, activities, and children's shows that celebrate diverse cultures
- Demonstrate, explain, and provide opportunities for child to develop cross cultural skills

# Some Indicators for Children:

 Talks about, compares, and explores similarities and differences in daily practices across cultures

60 MONTHS TO KINDERGARTEN ENTRY

- Expresses understanding about other children's cultures through conversations, dramatic play, interactions, and items from home
- Recognizes and celebrates similarities and differences between people of different cultures
- Recognizes stereotypes and culturally or linguistically unfair or biased behavior

- Demonstrate and explain characteristics child has that represent his/her cultural background
- Broaden child's knowledge about children and families in other places and cultures through real-life experiences, books, stories, pictures, videos, food preparation, etc.
- Listen to music from other parts of the world and discuss its characteristics
- Reinforce the value of child's home language and culture
- Identify and discuss with child culturally or linguistically unfair or biased behaviors; demonstrate and explain anti-bias responses

# Creative Arts: Expression and Representation

GOAL 55

CHILDREN USE CREATIVE ARTS TO EXPRESS AND REPRESENT WHAT THEY KNOW, THINK, BELIEVE, OR FEEL

#### **BIRTH TO 18 MONTHS**

# Some Indicators for Children:

- Gazes at pictures, photographs, and mirror images
- · Enjoys repetition
- Experiments with a variety of sound sources (e.g., rattles, bells)
- Exhibits an increased variety of movements to express self using different body parts
- Imitates sounds, facial expressions, and gestures of another person
- Imitates sounds or actions of an animal or object
- Experiments with a variety of art materials (e.g., paint, markers, crayons, pencils)
- Shows preferences for certain colors

# Some Strategies for Caregivers:

- · Actively describe to child what you see
- Imitate and respond appropriately to child's sounds
- Engage child in experiments with safe art materials and create simple art projects
- Sing songs to and with child (e.g., while working around the house or waiting for the bus)
- Provide visual and tactile textures for child to see and touch

#### 18 TO 36 MONTHS

# Some Indicators for Children:

- Uses a variety of materials for tactile experience and exploration (e.g., paint, glue, 3-dimensional materials, musical instruments)
- Engages in the artistic process with enthusiasm
- Explores various ways of moving with or without music
- Explores simple songs using voice and/or instruments
- Engages in pretend play

- Express a sense of awe and appreciation of works of art, those that the child creates and those that others create
- Exhibit child's artwork in places it can be viewed and admired easily
- View art materials as meaningful and provide a space for their use
- Introduce child to a variety of art materials and allow open-ended exploration
- Engage child in the use of simple musical instruments (e.g., rhythm sticks, drums, tambourine)
- Display local and classic art forms from child's cultural background
- Expose child to a variety of live and recorded music



# Some Indicators for Children:

- Participates in group music experiences (e.g., singing, finger plays, chants, musical instruments)
- Remembers the words to an oft-repeated song
- Asks to sing a particular song
- Participates freely in dramatic play activities (e.g., pantomimes movement of familiar things, acts out stories, re-enacts events from his/her own life)
- Tries one type of art many times (e.g., painting at easel several days in a row, using different colors, or covering the whole paper with paint)
- Performs simple elements of drama (e.g., audience, actors, stage)
- Pretends to be on stage and uses a microphone to sing

# Some Strategies for Caregivers:

- Point out various types of art and materials found in books, photographs, and on the computer
- Engage child in daily creative art activities using a variety of materials (e.g., watercolors, collage materials, paints, paper, scissors, glue, crayons)
- Involve child in diverse musical activities (e.g., song, dance, rhythm, playing musical instruments) from his/her own and other cultural backgrounds

# Some Indicators for Children:

 Uses music to express thoughts, feelings, and energy

60 MONTHS TO KINDERGARTEN ENTRY

- Expresses his/her feelings and ideas through creative art, drama, and movement
- Uses simple instruments such as rhythm sticks, tambourines, or drums to create rhythm, beat, and patterns
- Shows interest in more complicated instruments (e.g., piano, guitar, marimba, drums)
- Enjoys singing, making up silly and rhyming verses, imitating rhythmic patterns, and using music to tell stories and express feelings
- Develops ability to plan, work both alone and with others, and demonstrate care and persistence in a variety of art projects

# Some Strategies for Caregivers:

- Display art projects completed by child as well as copies of classic art, if possible
- Take child on trips to museums and community centers to view what other people have created and to share ideas and feelings about art
- Take child to music, dance, and theatre performances
- Encourage child to draw, paint, sing, or move the way he/she feels
- Introduce child to more complex musical instruments (e.g., guitar, piano) and instruments from diverse cultures

# Cognition and General Knowledge

# Creative Arts: Understanding and Appreciation

# GOAL 56 CHILDREN DEMONSTRATE UNDERSTANDING AND APPRECIATION OF CREATIVE ARTS

#### **BIRTH TO 18 MONTHS**

# Some Indicators for Children:

- Shows interest in sounds, tones, voices, music, colors, and shapes
- Enjoys rhythms and songs
- Prefers repetition of familiar songs and rhythmic patterns
- Interacts with others through touch and motion
- Enjoys looking at children's books of dance, music, theatre, and visual arts

# Some Strategies for Caregivers:

- Expose child to a range of voice sounds (e.g., singing, speaking, humming)
- Expose child to music from a variety of cultures and styles (e.g., jazz, rock, world beat, Latin, classical)
- Show an enjoyment of music and participate in musical activities around child (e.g., sing aloud)
- Sing songs with child
- Take walks with child and explore shapes in the immediate environment
- Comment aloud when you see interesting colors, pictures, or a nice view

#### 18 TO 36 MONTHS

# Some Indicators for Children:

- Observes and responds to artwork produced by other individuals and/or cultures
- Imitates movement after participating in or watching others perform games or songs
- Exhibits interest when watching musical, dance, or theatre performances by other individuals
- Identifies favorite storybook characters

- Engage child in daily musical activities, games, instruments, singing, and books
- Display the work of artists through prints, posters, paintings, and books from child's own and other cultural backgrounds
- Provide multiple opportunities for child to listen to music of all cultures and styles



# Some Indicators for Children:

- Watches other children dance, then tries to mimic the dance steps
- Listens attentively at a children's concert, play, or puppet show
- Hums or moves to the rhythm of recorded music
- Shares various forms of art found in own environment
- Wonders about or asks questions about works of art, paintings, songs, dance, or theatre

# Some Strategies for Caregivers:

- Attend and view live musical performances with child
- Engage child in various forms of dramatic expression (e.g., puppetry, storytelling, dance, plays, pantomime, theater)
- Engage child in the observation and expression of what was seen when watching people from a variety of cultures creating art
- Involve child in musical experiences that reflect diverse cultures (e.g., singing, dancing, listening, acting)
- Arrange for long-term art projects (e.g., mural, beading, music, dance, weaving, tile, carving, mask-making) with guest artists from child's own and other cultural backgrounds

#### Some Indicators for Children:

Describes art work and considers potential intentions of the artist

60 MONTHS TO KINDERGARTEN ENTRY

- Appreciates the artistic creations of others, the skill of a dancer, or someone's ability to play a musical instrument, sing, or act
- Exhibits excitement when a picture or sculpture reminds him/her of people, objects, or events in own life
- Comments on the artwork of other children, asking simple questions about methods used and noticing details

- Take child on field trips to museums, or street fairs and encourage child to identify his/her favorite painting or object and discuss why
- Talk about feelings and opinions after seeing a performance or looking at a piece of art
- Provide child with experiences of art forms and performing groups from their own and other cultural backgrounds
- Take child on field trips to dance, musical and theatre events and performances (e.g., community programs, school performances, traditional cultural presentations)

# **Communication, Language and Literacy**

# I. Introduction

Communication, language, and literacy are essential for individuals to function in all societies. The acquisition of language and literacy is a complex process that begins when a child is born. In the first few years of life, children rapidly learn the meaning and structure of words, how to use words to convey meaning, and how to make meaning of printed materials. In acquiring language, children gain the ability to articulate ideas and feelings, share them with others, and respond to ideas and actions of other people. Language plays a central role in children's abilities to build relationships by sharing meaning with others.

with As the other domains. Communication, Language, and Literacy are closely interrelated with other domains of early development, such as cognitive, physical, and social and emotional. The complexity of this domain is amplified with the linguistic diversity found in Alaska where children come from a variety of backgrounds and cultures. Over twenty Native languages and over eighty other world languages in addition to English are spoken in Alaska. There is also a great wealth of diversity in how people make and share meaning with others, such as storytelling, dance, song, drama, carving, painting, and weaving. It is essential that children in Alaska be taught literacy in a way that honors their diverse heritage, language, and culture. In order to build on their strengths as literacy learners, parents and caregivers can create opportunities for children that build on their prior knowledge and so they can explore and strengthen their sense of cultural identity.

# **II. Rationale**

The process of acquiring language gives children command of an incredibly complex and powerful means of communication. Language plays a vital role in the development of cognition, logic, and reasoning by providing symbols that represent concepts. To participate in a broad range of daily activities, children need the ability to communicate effectively through oral language, the written word, creative expression, and a variety of other means. Listening skills include receiving, comprehending, and interpreting symbols in order to effectively communicate with other people. Effective communication includes developing an awareness of others, the current activity or concepts, and the social setting. Children are developing socially and emotionally as they learn to listen to others express their thoughts, feelings, and ideas, as well as learning to reciprocate by articulating their own thoughts, feelings, and ideas.

Communication, language, and literacy are essential for success in school and life. Therefore, children need a high priority placed on supporting these attributes, which are vital to their learning and development. Children acquire language in the



context of specific activities. In acquiring a language, whether it is Iñupiag, Yup'ik, Athabascan, Tlingit, Haida, Tsimshian, Unanagan, Spanish, English, Tagalog, or American Sign Language, the vital role of children's environments cannot be neglected. Language is fundamentally embedded in children's relationships and experiences. Parents and caregivers play a critical role in facilitating young children's language and literacy development by engaging them in language activities, creating print-rich environments, and participating in social interactions with them. It is especially important that these activities include the local environment and culture.

# III. General Definitions

The Alaska Early Learning Guidelines define communication, language, and literacy as separate components in order to highlight the essential aspects of each; however, these three components are highly interrelated. The development of oral language forms the foundation for early literacy development, just as the ability to communicate early in life impacts the development of vocabulary.

# Communication

Communication is both making meaning of what is being communicated by others and communicating meaning effectively to others. Communication is the process by which information is exchanged between individuals through a common system of symbols, signs, gestures, or behavior. Children communicate before mastering symbolic language. A child's ability to communicate is dependent upon a complex set of skills including, but not limited to: awareness of the appropriate social

practices of language usage, the ability to listen, to make meaning of, and to follow verbal conversation. As children develop communication skills, they begin to differentiate between the different social situations where the communication occurs. Children should be aware of the purpose of the interaction, as well as their own and others' emotions involved in the communication. Children learn a variety of styles of communication and ways of expressing emotions, which are determined by the specific social setting, whether it is in the home, at preschool, on the playground, a cultural event, or at a store.

# Language

Language is a systematic means of communicating ideas or feelings by the use of conventionalized signs, sounds, gestures, or marks having meaning that is comprehended in a similar manner by a group of people. Language development is the acquisition of communication skills, which include the social rules and customs for expressing and interpreting thoughts, feelings, and ideas. This knowledge of language has three key aspects:

- Content, which includes vocabulary and meaning
- Form, which is the grammatical structure or syntax of a language
- Use, or the function of language

As children learn the sound system, the meaning of words, and the rules of form and grammar, they begin to use language constructively in social situations. Through the use of language, children can build and enhance their relationships with others.

# Literacy

Literacy involves the ability to use language, symbols, and images in a variety of forms to read, write, listen, speak, represent, observe, and think critically about ideas. This process includes first and second languages and the cultural base of

those languages, which enables the person to communicate effectively using language appropriate to different social settings. Literacy encompasses creative expression, analytic skills, and comprehension of the environment. Emergent literacy, acquired during the early years of life, refers to skills and behaviors that children use to create meaning. These include visual expression, oral language, emergent reading, print awareness, and writing processes.

# IV. Supporting Individual Differences

Children learn words and forms of language to express their thoughts, feelings, and ideas; and also to meet personal and social objectives. Language, communication, and literacy are closely linked to social and cultural contexts. Parents, educators, and professionals need to be aware that the manner in which children use language to communicate varies widely.

Public education has made a dramatic change in its attitude toward inclusion of Alaska Native traditional knowledge and indigenous languages over the last 20 years. In the past, Alaska Native children were forced to speak English in schools. Today, however, education has progressed to include immersion and bilingual programs where the language of instruction is an Alaskan Native language.

It is essential that parents, educators, and other professionals value and support linguistic diversity in children. It is also crucial to understand the unique history that has influenced where we are today in education. Throughout Alaska, there is an ongoing need to increase efforts to reinvigorate the indigenous languages of

Alaska to promote healthy identities of Alaska Native peoples and increase the awareness of diversity of world languages. The Alaskan Native languages, as well as every language in the world, are of great value and educators should make efforts to preserve these languages so that each unique way of communicating meaning and looking at the world may be passed on to Alaskan children.

# **Home Language**

The home language is the first language learned and the primary language used at home. Research shows that children who are strong in their home language will be able to develop fluency in speaking and reading a second language such as English. Children benefit cognitively from learning two or more languages. Second language learners are more sophisticated learners in that they already have acquired some, if not most, of the components of one language. The ability to communicate in more than one language supports children's cognitive flexibility and an awareness of their own cognitive processes.

# **Bilingualism**

Bilingualism is the ability to communicate in two or more languages and includes a command of vocabulary, grammar, pronunciation, and the ability to communicate meaning. Mackey (1962) defines bilingualism as the alternate use of two languages by an individual. A bilingual child has almost equal competence in both languages. Baker (1996) explains that while the four basic language skills, listening, speaking, reading, and writing, are important in first language development, "a language taught without its attendant culture is like presenting a body without a heart. Language and culture are entwined in the healthy functioning of a body. Therefore, developing heritage cultural awareness and multiculturalism alongside first language teaching is an important element in language acquisition." There are many

dimensions of being able to communicate in a language and to define them would go beyond the scope of this document. It is important, however, to understand the concept of bilingualism and the process of acquiring languages when considering the language development of young children.

Children learn multiple languages in diverse ways. Some learn by acquiring two or more languages at the same time, while others learn by learning a second language after mastering the home language. Children who learn two languages from birth operate with two separate language systems and it is typical that they may mix words from the two languages in the same sentence for a short time. For children who follow the latter path to dual language learning (i.e., sequential learning of more than one language), it is essential that children continue to receive instruction in their home language while they are learning a second language. Some children go through a "silent period" when learning a second or third language. Parents, educators, and caregivers need to continue to talk to children and give them time to speak in the second language when they are ready. If their home language is actively supported and valued, children will learn a second language faster.

# **Bilingual Education**

In bilingual programs children receive instruction in their home language, as well as in English. Dual language instruction benefits children in several ways. The instruction in the home language is important for children to understand the instruction in English. According to Freeman and Freeman (2004), in bilingual education, children receive some instruction in their home language to preview a lesson, followed by instruction in the second language. The review is once again in the children's first language. This technique is called "Preview, View, Review," and is used by many teachers in bilingual settings. In addition, the instruction in the children's first language helps them build the necessary background knowledge to gain proficiency in the second language.

Approximately fifteen percent of young children in the state of Alaska speak a language other than English in the home. It is essential

that parents and caregivers recognize that children need to be strong in their home language first, before learning a second language. The home language of children largely governs how children progress from simple to more complex speech. The guidelines for the Communication, Language, and Literacy domain include indicators and strategies to support the development of children's home language while helping children acquire beginning proficiency in English.

Children's acquisition of communication, language, and literacy may be impacted by visual, hearing, neurological, or other disabilities. While it may take some children several months to acquire various aspects of language, it may take other children considerably longer. Delays in language development may indicate that a child has a hearing loss or developmental delay or disorder. Early diagnosis and intervention for language delays are critically important.

# V. Global Strategies

Fundamentally, every child needs nurturing and support in developing his or her communication, language, and literacy abilities. The following strategies should be used for all children from birth to school entry. These strategies will help to ensure that all children receive learning experiences that meet their needs:

- Actively support and value children's home language by encouraging children to use it at home and across early learning settings
- Build on children's strengths as literacy learners by including their family and culture in daily activities as much as possible
- Bring children to a variety of social and community activities and participate with them in the social and verbal interactions as much as possible
- Sing songs slowly so that children can hear the words and sing along

- Speak clearly and articulate individual words when speaking to children; this will help them develop their oral language
- Speak to children in a level that is at or slightly beyond their level of language ability, so that they are still able to understand you and learn more language at the same time
- Engage children in activities that combine oral language and creative expression, such as finger painting, pretend play, dramatizing stories, singing, etc.
- Write down children's stories as they draw pictures and/or dictate their stories
- Combine language activities with physical movement and music as much as possible; teach children finger plays, songs and poems that have hand motions, and games that involve movement and oral language
- Immerse children in language- and print-rich environments
- Build and expand on what children say
- Provide culturally and linguistically diverse models of communication, which could include voice, touch, gesture, and facial expression
- Provide special or assistive devices, when necessary, to increase children's level of communication and/or participation
- Encourage communication and/or participation by using culturally appropriate objects and activities from children's home environments

- Ensure that the home and learning environment is safe from cultural or other forms of bias
- Consistently and regularly encourage development in communication, language, and literacy while being sensitive to the cultural integrity of language and spoken communication

# Communication: Listening

# GOAL 57

# CHILDREN DEMONSTRATE THE MEANING OF LANGUAGE BY LISTENING

# **BIRTH TO 18 MONTHS**

# Some Indicators for Children:

- · Turns to locate source of a sound
- Shows preference for familiar human voices to other sounds (e.g., animal sounds)
- Orients to speaker in response to speaker's words
- Pays attention to what the speaker is looking at or pointing to
- Vocalizes or gestures in response to another person's voice or gesture

# Some Strategies for Caregivers:

- Interact with child during play with toys, books, and pictures familiar to the child
- Tell child stories, sing songs, and repeat rhymes from child's own culture and language
- Talk and interact with child during routine times (e.g., diaper changing, bath, meals, dressing)
- Read stories and nursery rhymes with child in home language
- Cradle child in arms when telling stories or reading books

# reading books

# 18 TO 36 MONTHS

# Some Indicators for Children:

- Enjoys finger plays (e.g., songs and games that use hands)
- Responds to action words by performing the action
- Responds by looking, when directed, toward a certain object
- Attempts to locate objects when others discuss them
- Listens to short and simple stories in the home language

- Use puppets and/or other props when reading or telling stories
- Provide opportunities for child to listen to recorded stories and nursery rhymes
- Include songs and stories from child's home language in group activities
- Assist child to speak on the telephone and encourage child to listen to the person on the other end
- Use hand motions that go along with stories and songs
- Hold child in arms while telling stories or reading books
- Model listening by paying attention when child communicates



# Communication, Language, and Literacy

# **36 TO 60 MONTHS**

# Some Indicators for Children:

- Selects specific details in a story and repeats them
- Listens to others in a group discussion for a short period
- Responds to questions with appropriate answers
- · Gains information through listening

# Some Strategies for Caregivers:

- Provide child with pictures or other materials including familial objects to stimulate talking and discussion
- Increase the length and complexity of books read and stories told to child
- Talk with child about pictures and accompanying stories in books, magazines, and catalogs
- Facilitate listening skills as children talk with each other (e.g., "Let's listen to Susie tell about her new cat.")
- Play games with child that require listening and understanding (e.g., Simon Says, Red Light Green Light)
- Provide English Language Learners (ELL)
  or any second language learner with
  many opportunities to participate in, and
  understand, a second language without
  translation (e.g., use gestures, props,
  demonstration so he/she can understand
  without translation)
- Provide tape-recorded stories from child's home culture and home language

# 60 MONTHS TO KINDERGARTEN ENTRY

# Some Indicators for Children:

- Attends to book reading/storytelling for at least five minutes
- Listens to others and responds in group conversations and discussions
- Notices different tones and cadences (e.g., recognizes the difference between humorous and serious voice inflection)
- Enjoys listening to stories from different sources (e.g., in person, on the radio)

- Provide opportunities for child to be heard, promote listening skills during group conversations (e.g., child must listen when other children speak)
- Create times when groups of children come together to listen to information (e.g., elder tells story during circle time, carver explains significance of totem pole characters)
- Listen to an audio story or a story on the radio or musical selection with child and help him/her to interpret the story (e.g., through words, art forms, dance, acting)

# Communication: Oral and Written Communication

### GOAL 58 CHILDREN COMMUNICATE EFFECTIVELY

# **BIRTH TO 18 MONTHS**

# Some Indicators for Children:

- Vocalizes/uses sounds, words and/or gestures to solicit attention
- Communicates needs through facial expression, words, or actions (e.g., points to desired object)
- Changes volume and pitch to convey meaning
- Imitates words and/or beginning sign (e.g., simple greetings, sign for more) and gestures.

# Some Strategies for Caregivers:

- Introduce "baby sign" along with spoken word
- Recognize and include oral styles of speaking that are familiar to child
- Interpret and give meaning to what child says (e.g., "You are saying 'baba.' Do you want some water?")
- Repeat child's sounds
- Use different types of voice with child
- "Tune in" to the different ways child attempts to communicate with appropriate response (e.g., facial expressions, verbal response, gesture)
- Assist child with communication difficulties to use nonverbal ways to express self so he/she feels that attempts to communicate

# are valued

# 18 TO 36 MONTHS

# Some Indicators for Children:

- Changes intonation and tone to communicate meaning
- Uses non-verbal gestures and body language to express needs and feelings (e.g., gives spontaneous hug)
- Addresses listener appropriately to get attention (e.g., when speaking to another child, uses child's name)
- Uses jargon with regular words in conversation
- Uses descriptors to describe a thing or event (e.g., "big toy," "fun ride," "beautiful sunset")
- Uses sound effects in play
- Dictates a story for adult to put in print
- Draws simple pictures or scribbles word-like marks to communicate a message or an idea

- Listen to child and give him/her time to respond
- Model effective communication skills (e.g., speaking clearly)
- Encourage child with communication difficulties to use nonverbal ways to express self so he/she feels that attempts to communicate are valued
- Provide opportunities for child to communicate with other children
- Provide play opportunities for child to engage in practicing emerging written/ picture communication with appropriate materials (e.g., paper, writing implements, envelopes, markers)
- Provide opportunities for child to observe adult writing lists or notes



# Communication, Language, and Literacy

# Some Indicators for Children:

- Speaks clearly enough to be understood by most listeners
- States point of view, likes/dislikes, and opinions using words, signs or picture boards
- Uses multiple word sentences to communicate needs, ideas, actions, and/or feelings
- Relays a simple message (e.g., from grandparent to parent)
- Repeats words or ideas to be sure information is communicated
- Uses pre-writing (also known as "print approximations") in play with other children when pretending to communicate
- Begins to draw representational figures

# Some Strategies for Caregivers:

- Ask open-ended questions that can be answered by child in his or her own way, eliminating the need for right or wrong answers
- Accept child's response to open-ended questions
- Invent creative games where child retells a message in a group (e.g., "message relay")
- Play mime games that use the body to tell a story or express an idea
- Provide play opportunities for child to "practice" pre-writing skills, sharing information, sending messages
- Encourage use of traditional communication during play such as dance, music, drumming, singing, and other art forms
- Allow child to watch adult make lists and notes for other people while explaining why they are being written
- Pair child with another child who speaks their home language
- Provide opportunities for child to hear a new word pronounced correctly (e.g., in conversations, books, poems, songs)

# 60 MONTHS TO KINDERGARTEN ENTRY

# Some Indicators for Children:

- Initiates conversation by making statements or asking questions
- Expresses an idea in more than one way
- Adjusts communication style to listener (e.g., when talking to a younger child uses simple words)
- Uses character voices when retelling a story or event
- Understands the concept of writing to communicate information or messages (e.g., attempts to write a short phrase or greeting)
- Draws pictures with objects and people to communicate an idea or event, with assistance
- Makes a simple story book using pictures, personal experience or culture and some words, with assistance

- Engage child in conversation about a child selected photograph or object
- Provide opportunities for child to speak publicly for a small group and acknowledge him/her in the effort
- Reduce a complicated story (e.g., Three Billy Goats Gruff, How Crane got Blue Eyes) to seven or eight action sentences and act out movements with child, especially in support of English Language Learner
- Provide play opportunities that include materials for child to practice oral and written communication skills (e.g., tape recorders, writing implements, paper, story props, telephone)
- Recognize and encourage alternate forms of communication (e.g., dance, drumming, sign, storytelling)
- Encourage child to write notes and lists. Child can use print approximations and/or pictures
- Have older child play and socialize in home language with a younger child

Communication: Conventions of Social Communication

GOAL 59

# CHILDREN COMPREHEND AND USE THE CONVENTIONS OF SOCIAL COMMUNICATION

# **BIRTH TO 18 MONTHS**

# Some Indicators for Children:

- Responds when name is called or signed, sometimes
- Uses non-verbal gestures for social conventions of greeting (e.g., waves "Bye.")
- Participates in turn-taking during one-onone communication by making sounds or using words, sometimes

# Some Strategies for Caregivers:

- Engage in turn-taking or circular communication with child, even before he/ she use real words
- Use everyday routines, such as meal times, to role-play social language conventions (e.g., not interrupting the other speaker)
- · Play games that involve turn-taking
- Provide play opportunities for child to "talk" to other children and adults, with guidance
- Demonstrate, explain, and provide play opportunities for child to practice talking and listening (e.g., use a play or make believe telephone, talking to dolls/animals)
- Use eye contact and expressions while talking to child

# 18 TO 36 MONTHS

# Some Indicators for Children:

- Pays attention to speaker for at least a portion of a conversation
- Begins to demonstrate turn-taking in play and conversation
- Makes a related comment (e.g., adult says, "Here is your water." child says "Cup." or "Water cup.")
- Makes a formal verbal or sign request or response (e.g., "May I?" "Please?" "Thank you.")
- Follows non-verbal directions (e.g., signal for "Come here.")

- Talk and interact with child throughout the day
- Pay full attention to child when listening to him/her
- Take time daily to have conversations with child that are fun and engaging
- · Value and celebrate child's home language
- · Use symbolic actions to convey meaning
- Provide play opportunities for child to practice turn-taking communication
- Demonstrate, explain, and encourage child (including during play activities) to practice culturally and socially appropriate courtesies



Commu-

nication,

Language,

and Literacy

# Some Indicators for Children:

- Pays attention to speaker during conversation
- Takes turns during group conversations/ discussions, usually
- Recognizes rising and falling intonations and what they mean (e.g., difference between a "wh" question and a statement)
- Begins to demonstrate understanding of nonverbal cues (e.g., facial expressions for pride, displeasure, encouragement)
- Bilingual child adjusts his/her language and communication form according to person with whom he/she is speaking

# Some Strategies for Caregivers:

- Use props and role-play to encourage child to participate in group conversations
- Make special time to sit down for leisurely conversations of interest to child
- Interact with child within his or her own social conventions including home language and cultural group
- Turn off a video or TV after 5-10 minutes and discuss the movie or show with child

# Some Indicators for Children:

 Uses language appropriately with different audiences (e.g., uses different words with peers and adults), most of the time

60 MONTHS TO KINDERGARTEN ENTRY

- Uses language appropriately depending upon the purpose (e.g., to tell stories, get information, ask for help), most of the time
- Adjusts intonation and volume in a variety of settings (e.g., whispers when a baby is sleeping)
- Engages appropriately in communication with peers during play (e.g., talking, listening, gesturing)

- Engage child in play and conversations that help him/her practice appropriate social conventions (e.g., pretend to go to the grocery store or post office)
- Provide opportunities for child to engage in conversations in a variety of situations (e.g., at the playground with peers, at the post office with the postal worker, with elders at family and community gatherings)

# Language: Vocabulary

GOAL 60 CHILDREN USE RECEPTIVE COMMUNICATION SKILLS

# **BIRTH TO 18 MONTHS**

# Some Indicators for Children:

- Responds to sounds in the environment (e.g., startles or cries if there is an unexpected sound)
- Recognizes familiar voice by turning towards speaker
- Responds appropriately to familiar words and songs (e.g., "Clap," child claps)
- Responds appropriately to familiar "signs" (e.g., "more," nursing/bottle, or "all done," "Mama/dada.")
- Points to familiar person/s when requested (e.g., "Where is mommy?")
- Points to objects when named (e.g., "Where is your blanket?")
- Has a receptive vocabulary of over fifty words in home language

# Some Strategies for Caregivers:

- Describe everyday objects found in the home using correct vocabulary (e.g., bed. door, drum, fish)
- Confirm child's intentions and extend topic, adding new vocabulary words when replying to child's attempts to communicate
- Introduce new words in the context of daily life activities by narrating what child sees, hears, smells, touches, and tastes
- Provide opportunities for child to point to familiar objects and actions for which he/ she knows the names
- Play labeling games with child (e.g., "Where is your nose?")
- Sing songs and play rhyming games with child
- Read picture books daily with child including poetry rich with a variety of sound and word patterns, nursery rhymes, and "baby books"

- Provide child with developmentally appropriate books (e.g., board and/or cloth books that he/she can touch and manipulate)
- Use a combination of "baby sign" and gestures from child's experience and words when talking with child
- Provide child with language-rich and culturally-rich environment, through conversation, books, family stories, music, and early inclusion in traditional community activities

# **18 TO 36 MONTHS**

# Some Indicators for Children:

- Demonstrates understanding of familiar words by responding appropriately
- Identifies at least three body parts, when requested
- Identifies some people, objects, and actions by name
- Responds to directions that include verbs (e.g., run, jump, reach, open)

- Continue to include child in family and community traditional activities and ceremonies; explain words, symbols, and meanings
- Use as diverse of a vocabulary as possible when talking with child
- Name new materials and objects when introducing them to child
- Make up games in a new environment like "What do you see?" and label aloud what you see around you (e.g., animals in the environment, name them aloud)
- Read daily with child and explain new vocabulary
- Provide child with wordbooks



# Communication, Language, and Literacy

# **36 TO 60 MONTHS**

# Some Indicators for Children:

- Recognizes and responds to some family and traditional stories and their meanings
- Responds appropriately to a request (e.g., "Bring me the green towel.")
- Understands a receptive vocabulary of several hundred words in home language
- Distinguishes between real and made-up words

# Some Strategies for Caregivers:

- Use increasingly complex words, in context, and explain their meaning when talking with child
- Provide opportunities for child to view art from their culture (and other cultures) and explain the related stories (e.g., totem poles and/or masks)
- Provide opportunities for child to listen for new words in the environment and identify them when heard
- Invite family members and community leaders to tell traditional stories rich with cultural language and images
- Include child in family and community activities that include traditional songs, stories, and dances
- Make photo "books" for child to identify people, places, animals, etc. of personal interest
- Play "placement games" with child to show understanding of prepositions (e.g., "Put the ball under/on top of/beside the table.")
- Engage in on-going conversations with child about what he/she is doing, listening to, and seeing
- Facilitate and encourage peer language interactions in activities, pretend play, and outings

# 60 MONTHS TO KINDERGARTEN ENTRY

# Some Indicators for Children:

- Demonstrates understanding of an increasing number of technical and specialized words (e.g., pediatrician is a child's doctor, elder is an honored person in the child's family or community)
- Understands words that mean the same thing (synonyms) and some words that mean the opposite thing (antonyms)

- Engage child in hands-on learning and play that builds upon conceptual meaning of words including art, music, and traditions of child's family and culture
- Positively acknowledge child when he/she demonstrates understanding of new words
- Build and expand on what child says by using more complex vocabulary
- View, with child, quality children's television programs that teach, extend the learning by reading books on the topics, and do activities that enhance the learning and meaning of the words and concepts (if watching TV is a choice)



# GOAL 61

# CHILDREN USE EXPRESSIVE COMMUNICATION SKILLS

# **BIRTH TO 18 MONTHS**

# Some Indicators for Children:

- Makes facial expressions, gestures and changes tones
- Coos, making the vowel sounds of the language and then progresses to babbling
- Babbles using two-lip sounds such as: "p,"
   "b," and, "m" followed by a vowel sound (e.g.,
   "Ba ba ba da da da...")
- Makes sounds or gestures that let others know that he/she is experiencing pleasure or pain or to express needs (e.g., coos and squeals when content)
- Uses consistent sound combinations to indicate specific object or person (e.g., "dada" for daddy)
- Combines words and gestures (e.g., waves when saying goodbye)
- Uses eight to ten understandable words (e.g., "Daddy," "bottle," "up") and/or "baby signs" ("more," "nursing/bottle," "all done")

# Some Strategies for Caregivers:

- Collaborate with parents/family to learn words, signs, gestures familiar to child
- Recognize and appreciate child's efforts to use new words or emergent sign language
- Assume child has something important to say and listen carefully when he/she is attempting to communicate
- Recognize that a child with certain learning disabilities might take longer to learn new words because he/she might find it harder to make sense of the meaning of sounds
- Expand upon child's attempts to use words (e.g., child says "Baba," you say, "Yes, here is the bottle." or "Your bottle is empty." and combine words with "signs")

- Respond to child's use of gestures and "signs" by using the word (e.g., "I see you want 'more.'")
- Expose child to language by talking and reading with him/her
- Try to understand the meaning of what child is trying to say before responding

# 18 TO 36 MONTHS

# Some Indicators for Children:

- Uses new vocabulary in everyday experiences
- Demonstrates use of an expressive vocabulary of more than one hundred words, or a combination of words and signs, or alternative communication, in home language
- Uses mostly two- and some three-syllable words
- Asks others to label unfamiliar objects
- Uses adjectives in speech (e.g., "red ball")
- Imitates simple two-word phrase/sentence

- Continue to involve family so that words representing child's personal experience are acknowledged and encouraged
- Assume child has something important to say and listen carefully and try to understand what the child is saying when he/she is attempting to communicate
- Engage in rich and meaningful conversation about life in child's home language
- Learn and use key words in English Language Learner's home language including "signs" if appropriate
- Confirm child's intentions, and extend the topic when replying to attempts to communicate; encourage child to do so as well



# DOMAIN FIVE

Communication, Language, and Literacy

- Provide opportunities for child to experiment with new words by providing a sentence starter and asking child to complete the sentence
- Explain meanings of words to child during conversations
- Provide opportunities for child to distinguish between real and nonsense words in home language (e.g., sing songs that play on words)
- Try to understand the meaning of what child is trying to say before responding
- Select and phrase your end of the conversation with a child so that your vocabulary and sentences are at the level of or a little bit beyond the level of child

# **36 TO 60 MONTHS**

# Some Indicators for Children:

- Uses new vocabulary in spontaneous speech
- Asks the meaning of unfamiliar words and then experiments with using them
- Uses words to further describe actions or adjectives (e.g., "running fast" or "playing well")
- Uses multiple words to explain ideas (e.g., when talking about primary caregiver says "mother/father" and/or "parent")
- Uses words to express emotions (e.g., happy, sad, tired, scared)

# Some Strategies for Caregivers:

- Model for child how to use and expand language (e.g., jokes, rhymes, songs)
- Encourage child to repeat rhymes, short poems, expressions of courtesy (e.g., "I like the dinner, thank you"), etc.
- Model use of appropriate words to describe objects and events in the environment
- Interact with child by talking about books, laughing at his/her jokes

- Support ELL or any second language learner in acquiring a second language by avoiding translating everything for child and by using props, gestures, role-plays, physical movements, and demonstrations
- Encourage traditional play and have child explain unfamiliar words and concepts.
- Engage child in play for using a varied vocabulary to describe emotions (e.g., frustrated, discouraged, thrilled, confused, etc.)
- Explain how household tools and objects are used when using them (e.g., explain "I am using a can opener to open a can of corn.")

# 60 MONTHS TO KINDERGARTEN ENTRY

# Some Indicators for Children:

- Expresses most feelings and emotions
- Names some non-present objects using appropriate words
- Correctly uses words to indicate understanding
- Defines words, with assistance (e.g., "Firefighters put out fires.")

- Play word games with child that encourage the use of new words
- Engage child in making up rhymes
- Ask questions that encourage child to use vocabulary to express complex or abstract ideas (e.g., "What would this look like if...?")
- Demonstrate, explain, and provide opportunities for child to understand how a word with the same sound can mean two different things (e.g., here and hear)
- Describe and explain the benefits of learning two or more languages and compare words and concepts between the languages with child
- Engage child in conversations that use culture-specific language in play and learning activities (e.g., "smoking fish," "regalia," "umiak," traditions from the home country, names, etc.)
- Model vocabulary in context (e.g., when pointing to object instead of saying "thing," name the object with specific words)

Language: Grammar and Syntax

GOAL 62

# CHILDREN DEMONSTRATE PROGRESSION IN GRAMMAR AND SYNTAX

# **BIRTH TO 18 MONTHS**

# Some Indicators for Children:

- Uses single word speech (e.g., one word to communicate message, child says "Up." when wanting to be carried by adult) or beginning sign language and symbols (e.g., "More," "Nurse/bottle, "All done.")
- Uses some pronouns (e.g., "Mine.")
- Says short telegraphic sentences (e.g., "Me go," or "There Mama.")

# Some Strategies for Caregivers:

- Communicate with family to learn words, gestures, "signs," and "baby games" familiar to child that reflect his/her personal experience
- Acknowledge child's efforts when he/she uses words and/or beginning "baby sign" to communicate
- Speak in simple sentences using a combination of words and "baby signs" during play and daily routines when communicating with child
- Use language in daily routines, talk with child, associate words with actions (e.g., "First, we wash our hands, and then we dry them. Next, we open the refrigerator, then we take out the milk. Next, we pour it in a glass.")
- Make conversations enjoyable and fun for child
- Use finger plays, lullabies, and songs from child's home and other languages

# 18 TO 36 MONTHS

# Some Indicators for Children:

- Uses three- to four-word sentences with noun and verb
- Describes a self-made drawing
- Uses simple questions in speech, but may not use correct grammar
- Uses plural forms for nouns, sometimes
- Uses negatives (e.g., "I don't want it.") in English or home language
- Uses adjectives in phrases (e.g., big bag, green bear)
- Begins to use complete sentences in conversation with peers during play

- Recognize and validate conversation styles that may be different and rooted in child's culture or personal experience
- Speak with child in complete sentences using correct grammar in home language
- Engage child in conversations that require more than a single word response
- Read books from child's home language and in other languages, if possible
- Make sure to wait long enough for child to answer, when asking a question, as some children need more time to understand questions and put words together
- Recognize that ELL may mix words from different languages in the same sentence; repeat what child said using all words in the same language
- Provide play opportunities that encourage children to engage in conversation with each other and to tell family stories
- Facilitate and model conversation using complete sentences while sitting with child during meals or snacks
- Engage child in a game using a small stuffed animal to demonstrate prepositions while saying, "The teddy bear is in the box." or "The teddy bear is next to the chair."



Commu-

nication,

Language,

and Literacy

# Some Indicators for Children:

- Talks in sentences with five to six words to describe people, places, and events
- Uses more complex grammar and parts of speech
- Describes a task, project, and/or event sequentially in three or more sentences
- · Asks questions for information/clarification
- Uses prepositions in everyday language, sometimes needing assistance (e.g., at, in, under)

# Some Strategies for Caregivers:

- Engage child in meaningful conversations during daily routines
- Ask child to tell his/her own story while reading a wordless picture book
- Set aside a regular time during daily routine to engage child in meaningful conversation (if child is bilingual, in both languages separately at different times of the day)
- Let child know that you recognize all languages as a valid means of communication
- Point to words, sentences and paragraphs to show text progression when reading to child.
- Encourage child to repeat phrases with prepositions in a story (e.g., "Over the mountains..." "Through the forest..." "Around the lake..." etc.)
- Ask open-ended questions (e.g., "Why do you think ....?" "What do you think will happen if...?" "What if...?" ) After child answers, repeat the answer in a complete sentence or sentences

# 60 MONTHS TO KINDERGARTEN ENTRY

# Some Indicators for Children:

- Demonstrates beginning skills in using sentences in a logical sequence
- Uses sentences in home language that show an emergence of grammatical correctness with subject/verb agreement
- Begins to use verb-tense appropriately with regular verbs, usually
- Begins to notice when simple sentences do not make sense, with assistance

- Use mealtimes as an occasion to encourage child to talk about the events of the day and things of interest
- Model correct grammar in responses when child experiments with grammar but do not correct their grammar
- Encourage child to respond to questions in complete sentences
- Provide opportunities for child to figure out and say correct phrase, through a game like, "Which is correct?" (e.g., "Which is correct: the bird blue big flew the nest around or, the big blue bird flew around the nest?")
- Respond to child's stories and descriptions of events
- Show value for regional variations of language; compare similarities and differences between languages, including academic school English
- Encourage child to use prepositional phrases in answer to questions. (e.g., "Where are your shoes? They are under the bed.")
- Engage child in motor activities in which they are demonstrating relationships to objects in the environment. Describe what they are doing (e.g., "crawl under the table, walk around the tree, crawl in the box, crawl out of the box, etc.)

Language: Comprehension

# GOAL 63 CHILDREN DEMONSTRATE COMPREHENSION AND MEANING IN LANGUAGE

# **BIRTH TO 18 MONTHS**

# Some Indicators for Children:

- Turns to look at familiar object when it is named
- Imitates adult actions that go along with simple songs, rhymes and traditional songs (e.g., "Row, row, row your boat," "Pinpon," "La Bo")
- Follows single-step directions (e.g., "Please bring me the ball.")

# Some Strategies for Caregivers:

- Explain what daily routines are being done so words are linked with the actions as they occur
- Indicate to child that you comprehend what he/she is saying, gesturing, and/or expressing
- Engage in conversations with child about things seen or experienced in familiar environments
- Repeat questions and instructions, if necessary

# 18 TO 36 MONTHS

# Some Indicators for Children:

- Follows two-step directions with complex sentence structures (noun + verb + adverb, e.g., "Put dishes away quickly." "Put dishes in the cupboard.")
- Answers simple questions
- Asks questions that demonstrate knowledge of events or phenomena (e.g., "Why did the boy run away?" "How did the water turn blue?")

- Provide opportunities for English Language Learner (to ask questions in his/her home language first as that might be more closely linked to the development of understanding
- Use a game or echo song where child repeats what you say (e.g., "I Met a Bear" and "Down by the Bay"
- Read same story many times, including stories from diverse cultures and then engage child in conversation about the story

neoccary	story



# DOMAIN EIVE

Communication, Language, and Literacy

# **36 TO 60 MONTHS**

# Some Indicators for Children:

- Follows directions that involve a two- or three-step sequence of actions which may not be related (e.g., "Please pick up your toys and then get your shoes.")
- Responds to questions with verbal answers or gestures
- Extends/expands the thought or idea expressed by another
- Engages in conversation that develops a thought or idea (e.g., tells about a past event)

# Some Strategies for Caregivers:

- Play games with child that involve following directions in sequence (e.g., "Simon Says," "Follow the Leader," "Hokey Pokey")
- Provide opportunities for child to talk about a recent event by asking simple questions
- Provide opportunities for child to retell a story or event in his/her own words
- Model traditional activities and dances for child to copy

# 60 MONTHS TO KINDERGARTEN ENTRY

# Some Indicators for Children:

- Follows two- and three-part directions unfamiliar to the daily routine
- Uses and understands complex sentences in home language
- Plays with language (e.g., jokes, riddles, words that sound fun together)
- Begins to represent a storyline through drawing, acting, or singing, with assistance
- Retells simple stories in sequence in home language

- Demonstrate, explain, and provide opportunities for child to play word games (e.g., making puns, asking riddles)
- Ask child to categorize by naming things that are alike or different, such as types of clothing, holidays, things we use for transportation (e.g., bicycles, cars, fourwheelers, trucks, buses, snow machines)
- Engage child in activities where they listen to stories, allowing time for discussion and interaction with storyteller or person reading the book
- Turn off a video after 5-10 minutes of viewing to discuss. Encourage child to respond with questions, opinions, or observations
- Tell traditional and family stories and encourage child's response and questions
- Use a game or song in home language to help child learn to repeat multi-step directions by acting out the directions
- Engage child in acting out or role play a story or legend to show comprehension; "interview" child afterward from his/her character's perspective

Language: Expressive/Oral Language

GOAL 64 CHILDREN USE LANGUAGE FOR A VARIETY OF PURPOSES

# BIRTH TO 18 MONTHS

# Some Indicators for Children:

- Vocalizes to get attention
- Uses a variety of inflections and sounds to express intent (e.g., coos to express happiness)
- Enjoys listening to oral stories in home language
- Says single words to express thoughts and ideas (e.g., when child sees the sun, he/she says "sun")

# Some Strategies for Caregivers:

- · Respond to child's vocalizations
- · Tell stories to child
- Describe events to child or comment about what is happening
- Provide opportunities for child to contribute with single words as you make up a story
- Talk and interact with child throughout the day
- Ask "wh" questions (e.g., why, who, what, where, when)
- Immerse child in a language-rich environment

# 18 TO 36 MONTHS

# Some Indicators for Children:

- · Recounts an event, with assistance
- Begins to recall parts of a previously heard story
- Requests to hear familiar stories, songs and rhymes
- Begins to follow the sequence of events in a narrated story
- Uses a tape player or CD player to listen to a recorded story, with assistance

- Tell child stories about his/her family, community and culture
- Incorporate songs, rhymes into stories you tell, so child can participate in storytelling
- Ask five "wh" and one "h" question (e.g., why, who, what, where, when and how) to encourage child to describe an event or occurrence
- Set aside time daily to engage in storytelling, singing, and talking with child
- Discuss and explain importance of child's home language





# Some Indicators for Children:

- Recounts some details of a recent event
- Tells a short make-believe story, with assistance
- Uses oral language to communicate a message
- Participates in conversations about a variety of topics
- · Mimics animal sounds

Commu-

nication,

Language,

and Literacy

 Uses terms like auntie, grandpa, or terms in home language when talking to or about family members

# Some Strategies for Caregivers:

- Tell child stories from diverse cultures
- Engage child in conversations that lend themselves to expressing different ideas (e.g., explanatory talk, conversations about science)
- Talk with child about daily events
- Create opportunities for child to act out or tell make-believe stories and write them down as child tells the story out loud
- Provide opportunities for child to hear stories from traditional storytellers
- Model conversations with other adults and children
- Encourage child to express feelings verbally
- Ask open-ended questions (e.g., "Why do you think grandma needs it to be quiet when she is not feeling well?" "What do you think will happen if we do not brush our teeth?" "What if...?")

# 60 MONTHS TO KINDERGARTEN ENTRY

# Some Indicators for Children:

- Describes the details of a recent event or occurrence
- Tells stories with descriptions of characters and events
- Uses oral language to express emotions and thoughts
- Enjoys listening to stories from diverse cultures
- Enjoys making up stories
- Tells jokes to elicit others' laughter
- Creates made-up words

# Some Strategies for Caregivers:

- Make time daily to engage child in different types of conversation (e.g., talking about daily events, re-telling or constructing multi sequence stories)
- Respond when child indicates interest when telling stories from different cultures
- Provide opportunities for child to observe (or talk with person who facilitates) meetings or gatherings where translation equipment is used

Provide child with opportunities to talk

abou	t use of	techn	ology	in daily	life	

Literacy: Reading

GOAL 65 CHILDREN DEMONSTRATE PHONOLOGICAL AWARENESS

# **BIRTH TO 18 MONTHS**

# Some Indicators for Children:

- Shows beginning sound awareness by reacting differently to different sounds
- · Imitates vocalizations and sounds
- Vocalizes familiar words when read to
- Recites last word of familiar rhymes, with assistance

# Some Strategies for Caregivers:

- Engage in familiar sound play with child (e.g., tap drums at different tempos)
- · Practice and play with words with child
- Read books with rhymes, songs, and repetitive language with child
- Clap, stomp, dance, or finger tap to songs familiar to child as they are sung
- Provide play materials that include toys and objects that make different sounds (e.g., bells, drums, pots and pans, wooden spoons, simple musical instruments)
- Read books with alliteration and rhyme (e.g., books with words that have many words beginning with the same letter such as *Jamberry* by Bruce Degen)

# 18 TO 36 MONTHS

# Some Indicators for Children:

- Recites phrases from familiar rhymes
- Completes a familiar rhyme by providing the last word
- Participates in rhyming games and songs with other children
- Imitates tempo and speed of sound (e.g., clapping hands fast and clapping hands slowly, speaking fast and speaking slowly)

- Make up rhyming songs with varied tempos using familiar names
- Talk during everyday activities about words and sounds (e.g., at the grocery store, identify fruits with the same beginning sound, peach and pear)
- Use books that focus on sounds to interact with child



# Some Indicators for Children:

- Participates in and creates songs, rhymes, and games that play with sounds of language (e.g., claps out sounds or rhythms of language)
- Identifies initial sound of words, with assistance (e.g., book begins with the /b/ sound)
- Makes three or more letter-sound correspondences (e.g., identifies that "David," "day," and "dog" all begin with "d")
- Finds objects in a picture with the same beginning sound, with assistance
- Differentiates between similar-sounding words (e.g., "three" and "tree")

# Some Strategies for Caregivers:

- While listening to rhyming songs, pick out the rhyming words
- · Make up silly songs and chants with child
- Play rhyming games, (e.g., "Berry, hairy, scary." or "Rain, pain, lane.")
- Sing word songs, leaving out parts as you sing along (e.g., a dog BINGO, and in each consecutive paragraph leave out a letter but mark the spot with silence or clap)
- When reading to child or children involve them in the storytelling (e.g., omit a word that they fill in, encourage them to make appropriate sounds and hand motions, ask them to answer open-ended questions)

# Some Indicators for Children:

 Matches picture with articulated initial letter sound (e.g., matches the picture of a dog with the sound /d/)

60 MONTHS TO KINDERGARTEN ENTRY

- Begins to recognize vowel sounds, with assistance
- Begins to blend individual letter sounds to make a new word, with assistance (e.g., "/b//a//l/... what's the word? Ball")
- Recognizes which segment of a word is left off when spoken aloud, with assistance, (e.g., "picture," and can recognize the /p/ is left off when "icture" is said)
- Creates a familiar word when given a word and a new beginning sound (e.g., "man" and new beginning sound /f/ creates "fan")
- · Divides words into syllables with assistance
- Begins to create and invent words by substituting one sound for another (e.g., "Bandaid/dambaid")

# Some Strategies for Caregivers:

- Speak clearly to child
- Demonstrate, explain, and provide opportunities for child to pronounce words correctly, enunciating each part of word clearly
- Focus on parts of the word when presenting new words to child
- Play listening games with child where he/ she blends the onset (the first part of a syllable) and the rime (the ending part) into one word (e.g., "r....an," "m...an." Then change it to "r...ice," "r...oad.")

Communication, Language, and Literacy Literacy: Reading (Alphabetic principle)

GOAL 66

# CHILDREN DEMONSTRATE AWARENESS OF LETTERS AND SYMBOLS

# BIRTH TO 18 MONTHS

# Some Indicators for Children:

- Shows increasing awareness of sounds of spoken words by focusing on the speaker
- Imitates sounds when looking at words in a book
- Points to words in a book

# Some Strategies for Caregivers:

- Write out child's name sounding out each letter
- Sing alphabet songs with child
- · Point to words while reading with child
- Read alphabet books with child

# 18 TO 36 MONTHS

# Some Indicators for Children:

- Uses symbols or pictures to represent oral language
- Recites a song with the letters of the alphabet, with assistance (e.g., an alphabet song or recitation)
- Begins to understand that print represents words (e.g., pretends to read text)

- Encourage child's attempts to identify letters
- Engage child in pointing out letters and words in the environment (e.g., street names, billboards, signs, printed material in home or center)
- Sing a variety of alphabet songs together, providing opportunities for child to participate
- Engage child in activities where he/she can manipulate and copy letters using different textures, tools, and mediums (e.g., let child play with large sponge letters)
- Provide physical/motor activities to practice letter shapes (e.g., make letters with body parts, make letter on floor with yarn, chalk huge letters on pavement and walk around them)



# Communication, Language, and Literacy

# **36 TO 60 MONTHS**

# Some Indicators for Children:

- Recites letters of the alphabet in home language
- Knows that alphabet letters are a special category of symbols/pictures that can be individually named
- Associates the names of letters with their shapes
- Correctly identifies ten or more letters of the alphabet

# Some Strategies for Caregivers:

- Play letter games with child (e.g., start with the beginning letter in child's name, their siblings, mom, dad, etc.; then point to objects in the environment that begin with the same letter as their name)
- · Read alphabet books with child
- Solve alphabet puzzles with child
- Immerse child in age-appropriate songs that focus on letter-sound recognition

# 60 MONTHS TO KINDERGARTEN ENTRY

# Some Indicators for Children:

- Demonstrates understanding that letters have a name and a sound
- Makes many letter/sound matches
- Identifies a letter for a given letter name, for most letters

- · Play simple word games
- Point out the letters in the environment and ask child to identify them during daily routines (e.g., trip to the grocery store)
- Identify frequently used words in print and have child point to words and repeat (e.g., "to," "I," "me")
- Fill a cookie tray or shallow box with ½ an inch of sand and help child draw letters in the sand while saying the letters out loud

# Literacy: Reading

# GOAL 67

# CHILDREN DEMONSTRATE AWARENESS OF PRINT CONCEPTS

# **BIRTH TO 18 MONTHS**

# Some Indicators for Children:

- Explores physical features of books (e.g., chews on cloth books)
- · Pays attention to pictures in books
- Shows increasing ability to handle books, without assistance
- Knows how to turn pages
- Uses interactive books, with assistance
- Attempts to position pictures in book right side up

# Some Strategies for Caregivers:


- · Read and tell stories with child daily
- Model holding a book correctly and turning pages
- Read with child one-on-one, so that child observes and handles books often
- Engage child in playing with board books, cloth and plastic books that can be manipulated and explored with assistance
- Explore a variety of printed materials with child (e.g., photo albums, magazines, song books)
- Acknowledge when child is using printed matter appropriately

# 18 TO 36 MONTHS

# Some Indicators for Children:

- Knows the right side up of a book
- · Turns pages, usually a single page at a time

- Incorporate looking at the cover, reading the title and author's name, when reading with child
- Provide child with a variety of books from home culture and in home language
- Run finger along text while reading with child to demonstrate text progression, occasionally
- Read big books at story time so child can see the printed word on the page and encourage child to follow the printed words on the page
- Encourage child to point to the title of a book





Commu-

nication,

Language,

and Literacy

# Some Indicators for Children:

- Knows first and last page of a book
- Identifies some individual letters in text
- Shows understanding that letters make up words
- Identifies words that look similar and different, with assistance
- Begins to understand that print progresses from left to right (Exceptions are Arabic, Chinese, and Japanese text, etc.)
- Recognizes some signs and symbols in environment (e.g., stop signs)

# Some Strategies for Caregivers:

- Create word games using familiar objects (e.g., I like to eat apples and bananas, I like fishing)
- Provide opportunities for child to make picture books
- Assist child in creating books and other printed materials in home language
- Point to period when reading, tell the child that a period shows the end of the sentence
- Keep a variety of fiction and non-fiction books, poetry, etc., where child can reach and look through them. Place books near couch, chairs, pillows and or bed
- Add books and print-rich material to all play areas (e.g., cookbooks and shopping lists in play kitchen, mechanic manuals with play cars, etc.)

# 60 MONTHS TO KINDERGARTEN ENTRY

# Some Indicators for Children:

- Demonstrates how to follow text in proper order on a written page while reading or following along (e.g., for English, left to right and top to bottom)
- Recognizes difference between letters and numerals
- Identifies letters in first name
- · Points to title of book when asked
- Reads familiar sight words (e.g., names on cereal boxes)
- Reads own first name and those of some peers
- Reads some environmental print (e.g., bus)
- Recognizes when something is written in his/her home language, sometimes

- Demonstrate, explain, and provide opportunities for child to use books, introducing the parts of a book (e.g., title page, front and back covers)
- Use punctuation to create natural breaks when reading with child (e.g., say to child, "Let me finish this sentence before I answer your question.") When sentence is completed, point to period to indicate the end of the sentence
- Use child-made books to identify parts of the book
- Acknowledge child when he/she uses printed matter appropriately (e.g., looks at picture on the cover page to find what book is about)
- Provide a variety of printed materials including books in play areas (e.g., cookbooks, catalogues, junk mail, magazines, etc.)
- Include clipboards with graph paper in the block area

Literacy: Reading

### CHILDREN DEMONSTRATE COMPREHENSION GOAL 68 OF PRINTED MATERIAL AND ORAL STORIES

# **BIRTH TO 18 MONTHS** 18 TO 36 MONTHS

# Some Indicators for Children:

- · Points or makes sounds when looking at picture books
- Points to familiar pictures, characters, and objects in books
- Identifies familiar people and objects in photographs
- Focuses attention on simple picture books

# Some Strategies for Caregivers:

- Introduce books from diverse cultures
- Read books with a predictable story line and sequence of events with child
- Point to pictures while reading and encourage child to do so as well
- Make books with pictures from child's life, cultural background, and home language
- Label environment in two or more languages differentiated by color (e.g., Labels in Yup'ik or Spanish are blue and in English are red)

# Some Indicators for Children: Uses words for pictures

- Uses pictures to describe actions (e.g., picture of person running, child says "run")
- Recites familiar words in a book when read
- Recalls specific characters or actions from familiar stories
- Produces a multiple-word response to printed materials
- Anticipates what comes next in known stories, with assistance (e.g., anticipates the next animal in an animal concept book)

- Make a name block for child with his/her name on one side and child's picture on the other
- Use cards with pictures and corresponding words in activities with child
- Have child help decorate labels for objects in child's environment (e.g., bookshelf, clothes closet, and shelf)
- Pead books with child from child's own and

	other cultural backgrounds



Commu-

nication,

Language,

and Literacy

# Some Indicators for Children:

- Uses pictures to predict a story
- Matches pictures with spoken word in home language
- Recognizes own name when spelled out in letters
- Recites some words in familiar books from memory
- Fills in missing information in a familiar story
- Identifies major characters in story
- Begins to understand the sequence of a story (e.g., beginning, middle, and end)
- Makes up an ending for a story
- · Pretends to read a familiar book

# Some Strategies for Caregivers:

- Show the cover of a book and ask child to predict what happens in the story
- Provide opportunities after reading for child to act out a story like a play
- Change roles when reading or telling stories with child; have child become the storyteller and "read" to you
- Pause before an often repeated word and give child the opportunity to say the word when reading a favorite story
- Have child draw his/her favorite part of a story
- Engage child in retelling a recently read or listened to story
- Assist child in illustrating verses from popular children's songs
- Engage child in looking at wordless picture books, tell the story in your own words, and then encourage child to tell his/her version of the story based on the pictures
- Read books by Alaskan authors or that represent Alaskan cultures (e.g., Mama, Do You Love Me?, On Mother's Lap, Alaskan ABC's, Runaway Mittens, etc.)

# 60 MONTHS TO KINDERGARTEN ENTRY

# Some Indicators for Children:

- · Knows that print conveys meaning
- Compares stories with real life
- Uses pictures to infer or predict meaning in text read aloud and/or shared with others
- Uses strategies such as questioning or predicting to comprehend printed material
- Recalls a story with some level of detail pertaining to characters and setting

# Some Strategies for Caregivers:

- Read part of a story in a book and ask child to predict how it will end
- Use simple stories to help child understand cause and effect (e.g., "Why did Humpty-Dumpty break into pieces?")
- Discuss the theme of a book or the "heart of the author's message"
- Allow time for child to discuss ideas, feelings, and opinions about a book after reading
- Try to read/look up answers to questions (e.g., for question "What should you wear today?" read the weather forecast in a printed form to find an answer)

Read books that represent Alaskan

House, Berry IVI	agic, Da	ing, Kumak Sealskin, etc
	<b>.</b>	,



GOAL 69

# CHILDREN DEMONSTRATE AWARENESS THAT WRITTEN MATERIALS CAN BE USED FOR A VARIETY OF PURPOSES

# **BIRTH TO 18 MONTHS** 18 TO 36 MONTHS Some Indicators for Children: Some Indicators for Children: Enjoys books about different things Enjoys books about daily routines (e.g., (e.g., books about animals, occupations) eating, toileting) Purposefully uses pop-up and interactive Responds to emotional expressions in a book (e.g., points to a happy face) books Recognizes print in the neighborhood, community, and environment (e.g., Some Strategies for Caregivers: stop signs, store signs) Demonstrate and explain when using a variety of printed materials for everyday Some Strategies for Caregivers: purposes (e.g., phone books, recipe books, how-to manuals, flyers from cultural events) Expose child to different forms of printed Share pictures that might be of interest matter so he/she understands differing to child, when reading a magazine or functions of print (e.g., invitations, flyers, bills, take-out menus) newspaper Read a variety of materials in child's Point out common signs to child when walking in neighborhood presence Incorporate print found in child's everyday life into dramatic play and small-scale block play materials (e.g., murals with words on side of blocks)



# DOMAIN FIVE

Communication, Language, and Literacy

# **36 TO 60 MONTHS**

# Some Indicators for Children:

- Identifies a variety of printed materials (e.g., books, newspapers, cereal boxes)
- Imitates common reading activities appropriately in play (e.g., pretends to use directions while putting something together)
- Uses signs in the environment for information (e.g., in a tall building, points to the elevator button)

# Some Strategies for Caregivers:

- Engage child in a project that involves following directions from a manual or cookbook
- Model using a variety of printed materials for more complex activities (e.g., cookbook while cooking, newspapers to find out about local events)
- Share written instructions with child and let him/her assist in putting something together

# 60 MONTHS TO KINDERGARTEN ENTRY

# Some Indicators for Children:

- Uses picture clues for information (e.g., attempts to predict weather by looking at picture of clouds and rain in newspaper or on television news)
- Recognizes function of common labels in the environment (e.g., restroom sign)
- Uses a simple cookbook, map, or similar printed material, with assistance

# Some Strategies for Caregivers:

- Engage child in writing letters and cards to friends or family
- · Talk about weather-related icons with child
- Identify and talk about different cultures and traditions represented in stories and books from different regions of the world
- Follow a family recipe and cook a dish, demonstrating how written materials can be useful and fun
- Promote family participation in literacyrelated activities in both English and child's home language (e.g., ask parents to read their favorite book in their home language to child)
- Refer to gardening books when planting seeds with child
- play area

Place auto repair manuals in car and truck

# Literacy: Reading

### CHILDREN DEMONSTRATE APPRECIATION GOAL 70 AND ENJOYMENT OF READING

# **BIRTH TO 18 MONTHS**

# Some Indicators for Children:

- Enjoys being held and being read to by caregiver
- Explores books (e.g., fingers through pages)
- Enjoys touching and carrying books
- Brings book to adult to read
- Shows preference for certain books
- Focuses attention for short periods of time when looking at books
- Shows pleasure when read to (e.g., smiles, vocalizes)

# Some Strategies for Caregivers:

- Read with child daily in a relaxed and fun manner (e.g., sitting on your lap)
- Let child observe you reading daily
- Display interesting books where child can reach them
- Provide a variety of multicultural books from home culture and other cultures
- Create a book about child's daily life with photos of his/her significant people

# 18 TO 36 MONTHS

# Some Indicators for Children:

- Asks to be read to
- Requests favorite book to be read repeatedly
- Looks at books, magazines, and other printed matter without assistance
- Looks through books and other printed matter as though reading
- Memorizes phrases from favorite books
- Makes comments on book
- Uses books during play
- Selects books and magazines when asked to select favorite objects/toys

- Read with child informally (e.g., during child initiated play)
- Read books that reflect diversity and child's own and other cultural backgrounds
- Take child to library, bookstore, or places where child will have exposure to books
- Select books that are connected to child's life and help child make those connections (e.g., when reading a book about gifts for grandmother ask child what gift he/she would like to give his/her grandmother)
- Model reading for pleasure





# Some Indicators for Children:

- Expresses the title of a favorite book
- Gives opinion on books in terms of sections liked and enjoyed
- Enjoys a variety of genres (e.g., poetry, folk/ fairy tales, concept books, magazines)

# Some Strategies for Caregivers:

- Demonstrate that books provide information (e.g., look at phone book before dialing a phone)
- Ask child his/her opinion of books, parts of stories, and characters
- Use books to enhance other activities (e.g., if child is making a castle, find books about castles; find books about children doing a favorite activity such as fishing, sledding, or bike riding)
- Provide opportunities for child to have "quiet time" daily to spend with books
- Make attractive books available that represent child's lived experiences, cultural background, and home language
- Facilitate the ability of English Language Learner or other Second Language Learners to understand a book without translation by acting it out, re-telling the story in action sentences with movements, and using props
- Talk about your favorite book with children and tell them why it is your favorite

# 60 MONTHS TO KINDERGARTEN ENTRY

# Some Indicators for Children:

- Enjoys "how-to" books, non-fiction, and reference books
- Shares and talks about books with peers
- Looks for books of interest
- Shows interest in learning to read and makes attempts at 'reading' favorite books aloud
- Sits through entire picture book read aloud without disrupting
- Has a favorite author/illustrator or series of books by same author
- "Reads" books by repeating the story he/she has heard an adult tell or by "reading" the pictures

# Some Strategies for Caregivers:

- Take child to the local library and ask him/ her to select books to check out
- Provide opportunities for child to listen to books on tape (for bilingual children in both languages)
- Provide child with books that build upon his/her interests
- Demonstrate to child how to extend knowledge, learn more, and enjoy the same information from a book that he/ she obtains from a favorite educational television program
- · Tell children about favorite stories
- Tell child what is meaningful about a special story and why
- Tell family and cultural stories at a special time (e.g., bedtime, during a certain season)
- Encourage child to share his/her favorite books with younger siblings and playmates; encourage child to tell stories using the pictures



Commu-

nication,

Language,

and Literacy

Literacy: Writing

GOAL 71

CHILDREN DEMONSTRATE KNOWLEDGE OF LETTERS AND SYMBOLS (ALPHABET KNOWLEDGE)

# **BIRTH TO 18 MONTHS**

# Some Indicators for Children:

- · Focuses on marks on paper
- Makes marks on paper
- Points to words in a book
- Imitates other person's words, drawings, or scribbles by making own marks or scribbles

# Some Strategies for Caregivers:

- Provide writing and drawing tools (e.g., crayons, chalk, finger paint) that can be used both indoors and outdoors
- Write child's name saying each letter out loud
- Display pictures and posters with word labels in home language
- Engage child in writing, scribbling, and drawing; acknowledge their work and comment without trying to interpret

# 18 TO 36 MONTHS

# Some Indicators for Children:

- Notices both words and pictures on a page
- Labels pictures using scribble writing
- Uses symbols or pictures as representation of oral language
- Demonstrates an understanding by pointing randomly to text while it is being read out loud that we hear and see words (e.g., a spoken word is also represented in print)

- Draw attention to signs and symbols in the environment, (e.g., stop sign, Chinese writing on a Chinese restaurant sign)
- Provide a variety of writing materials and time for child to experiment with them
- Read a variety of alphabet books with child, including books from different cultures
- Engage child in manipulating and experimenting with crayons, paint, and markers to express him/herself
- Use magnetic letters and name the letters or use them to spell out simple words
- Positively acknowledge child's attempts at writing (e.g., display writing in visible locations)
- Point to words and letters, especially when it is the first letter of child's name, when reading with child

Commu-

nication,

Language,

and Literacy

# Some Indicators for Children:

- Knows the difference between printed letters and drawings
- Attempts to copy one or more letters of the alphabet
- · Labels pictures using letter-like marks
- Knows that alphabet letters are a special category of graphics that can be individually named
- Identifies letters to match the said-aloud letter name
- Works at writing own name
- Shows awareness of the difference between own writing and conventional print
- Shows awareness of two different writing systems (especially appropriate for English Language Learner)

# Some Strategies for Caregivers:

- Continue to provide a variety of writing materials for child to experiment with
- Use the letters of the alphabet as they come up in real-life situations
- Call attention to names of children that begin with the same alphabet letter
- Print an uppercase letter on one shape and matching lowercase letter on another of the same shape. Show child how to match the shapes, thereby matching the letters
- · Guide child in writing his/her own name
- Create games for child to pretend to be letters of the alphabet and call out alphabet names

# Some Indicators for Children:

Recognizes several upper case and lower case letters

60 MONTHS TO KINDERGARTEN ENTRY

- Prints some alphabet letters for given letter names
- Writes some upper case and lower case letters, without assistance
- Writes first names of others or some simple words
- Writes some simple words on paper after adult segments words into individual sounds out loud (e.g., /c/ /l/ /a/ /p/ = clap)
- Recognizes initial letters in their names and titles of books

- Model appropriate upper case and lower case letters while writing
- Adapt the game "I spy" to help child locate upper case and lower case letters
- Provide opportunities for child to practice writing letters of the alphabet (e.g., ask child to help in making signs, or addressing an envelope)
- · Write letters with child
- Help child make his/her own letter books with pictures

•	Point to the initial letters of words when
	reading a book and make the corresponding
	letter sound

# Literacy: Writing

# GOAL 72

# CHILDREN USE WRITING SKILLS AND DEMONSTRATE KNOWLEDGE OF WRITING CONVENTIONS

# **BIRTH TO 18 MONTHS**

# Some Indicators for Children:

- Makes imprints on paper using finger paints
- Experiments with grasp when using a variety of writing tools (e.g., crayon, paint brush)
- Grasps marker or crayon with his/her fist and makes marks on paper without regard to location
- · Scribbles on paper spontaneously
- Makes strokes on paper with paint brush
- Picks up small writing tools (e.g., thin crayons) using finger and thumb (pincer) grasp but possibly without control or pressure on paper

# Some Strategies for Caregivers:

- · Provide opportunities for child to write
- Provide child with writing tools (e.g., thick crayons, paint brushes) and writing surfaces (e.g., large paper, easels) to experiment and imitate writing

# 18 TO 36 MONTHS

# Some Indicators for Children:

- Scribbles and makes marks on paper purposefully
- Names scribbles (e.g., tells others what scribbles mean)
- Draws horizontal and vertical lines
- Uses a variety of writing tools (e.g., pencil, marker, paint brush)
- Paints using whole arm to make strokes
- Adjusts body position to enable writing/ drawing on paper
- Pretends to write on paper without regard to location or direction

- Provide opportunities for child to draw, write down what child says he/she has drawn
- Write child's comments at the bottom of drawings, collages, or photos
- Provide opportunities for child to draw and paint in a variety of positions (e.g., while standing, outdoors on a hard surface)
- Engage child in writing in a variety of play settings

PAGE			
19	2		
DOMA	IN	FI\	/ E

Commu-

nication,

Language,

and Literacy

# Some Indicators for Children:

- · Writes some letters or numerals
- Prints or copies first name
- Attempts to copy words from print
- Draws basic geometric shapes (e.g., circle, triangle)
- Uses pretend writing activities during play to show print conventions in home language
- Adjusts paper position when writing

# Some Strategies for Caregivers:

- Provide paper and writing tools (and/or if you choose to use one, access to a computer) for child to use for specific purposes (e.g., create greeting cards)
- Praise child's attempts to write. Create a safe place for child to test out his or her own theories about how print works
- Ask child to "sign" artwork, cards, and letters
- Point out the shapes of individual letters to help child learn letters
- Write down child's dictations and read back exactly what he/she said (in both languages for English Language Learner)
- Provide opportunities to talk about what child notices about two different writing systems (especially appropriate for ELL)
- Provide a variety of writing materials in dramatic play areas, art area, with blocks, cars, etc. Engage child in using materials (e.g., take orders for pizza using a notepad in the play kitchen, make tickets to see the art museum, write speeding tickets when playing with cars, draw and label a block structure when child is finished building it)
- Explain to child the reason we are writing something down (e.g., "We will write a list so that we know what to buy at the grocery store." "Let's write a thank you note to our friends for inviting us for tea and cookies.")

# 60 MONTHS TO KINDERGARTEN ENTRY

# Some Indicators for Children:

- Uses multiple writing tools (e.g., paint, crayons, pencils, pens) to create a picture
- Adjusts grasp to size of writing tool
- Shows beginning knowledge of punctuation marks (e.g., period at the end of a sentence)
- May use an initial letter to represent an entire word

- Provide opportunities for child to develop projects that involve writing (e.g., producing a newspaper, recording events on a family/ field trip)
- Create an accessible writing area for child with a smooth writing surface, writing tools, and paper
- Engage child in dictation projects so he/she learns that spoken words can be written (e.g., child dictates a simple story and 'scribe' writes it down)

•	Hang up child's writing in prominent places
	in the home or center, talk about writing
	and praise the child for his/her
	good work

Literacy: Writing

# GOAL 73 CHILDREN USE WRITING FOR A VARIETY OF PURPOSES

# **BIRTH TO 18 MONTHS**

# Some Indicators for Children:

- Makes marks on paper and shows to others
- Makes marks with fingers (e.g., in food, dirt, or sand)

# Some Strategies for Caregivers:

- Draw and label pictures while talking with child about an activity or idea
- Model uses of writing to child (e.g., making grocery lists, writing letters)
- Provide different materials for child to explore sensory use of materials and development of motor skills and writing (e.g., finger paints, shaving cream)
- Make greeting cards with child's handprints

# 18 TO 36 MONTHS

# Some Indicators for Children:

- Uses scribbles and pictures to make lists, letters, and stories
- Recognizes some environmental print/ symbols (e.g., stop sign)
- Asks adult to label pictures that he/she has drawn
- Makes cards to give peers and significant adults, with assistance

- Create joint projects with child that involve writing (e.g., make a pretend grocery store and label all of the products)
- Leave fun notes for child in his/her bed or with his/her toys and when child finds the notes, read them out loud together
- Provide opportunities for child to tell stories out loud, write down what child says and read it back with child
- Provide opportunities for child to observe adult writing for meaningful purposes





# DOMAIN FIVE

Communication, Language, and Literacy

# **36 TO 60 MONTHS**

# Some Indicators for Children:

- Uses letter-like symbols to make lists, letters, and stories
- Copies some environmental print/symbols
- · Uses letter-like symbols to express an idea
- Talks out loud about creative ideas and stories and asks adult to write them out
- Asks adult to write out rhymes to make a simple poem

# Some Strategies for Caregivers:

- Provide opportunities for child to draw a story or idea and write out the dictation for that idea
- Model making lists for child (e.g., grocery list)
- Describe the different items received when going through the mail (e.g., flyers, letters, bills, magazines)

# 60 MONTHS TO KINDERGARTEN ENTRY

# Some Indicators for Children:

- Imitates common writing activities in play (e.g., letters, cards, newspaper)
- Writes simple expressions in greeting cards and letters (e.g., Hi, Hola, Waqaa)
- Demonstrates beginning of creative writing by using inventive spelling and/or pictures to express an idea or story

- Provide opportunities for child to write letters and make greeting cards for relatives and friends
- Make a storybook with child that includes pictures and words
- Assist child in making labels for different sets of objects (e.g., cooking utensils, shoes)

# English Language Learners: Dual Language Acquisition

# GOAL 74 CHILDREN DEMONSTRATE COMPETENCY IN HOME LANGUAGE WHILE ACQUIRING BEGINNING PROFICIENCY IN ENGLISH

# **BIRTH TO 18 MONTHS**

# Some Indicators for Children:

- Responds to familiar words in home language (e.g., "clap" - the child claps) and attends to sounds in English (e.g., "clap" looks towards speaker)
- Uses eight to ten understandable words in home language and may not possess any words in English
- Communicates needs through single-word speech in home language and through facial expression, gestures, or actions (e.g., points to object desired) if attempting to communicate in English

# Some Strategies for Caregivers:

- Support child's use of home language by talking to, reading, and singing in the home language
- Present child with English words in groups (e.g., animal names), and within a context
- Help child link English vocabulary to real-life experiences by using pictures, objects, and events
- Provide opportunities for parents to continue to use home language with child to build a strong home language base
- Play music from child's home culture and in home language

and in home lang	guage		

# 18 TO 36 MONTHS

# Some Indicators for Children:

- Follows simple verbal direction in home language and attempts to make sense of direction given in English when accompanied by a non-verbal gesture (e.g., signal for come here)
- Uses sounds from home language when speaking in English (e.g., Spanish "v" may be pronounced like "b" so Spanish speaking child might say "bery" for "very")
- Has a larger vocabulary in home language and is beginning to acquire an English vocabulary
- Recalls words from simple songs in home language and recognizes words from songs in English
- Asks simple questions in home language; uses gestures or single words to ask questions in English
- Inserts words from home language while speaking in English, sometimes

- Read books with child in home language with supplemental reading in English
- Create a supportive environment for learning home language while exposing child to English
- Speak English in ways that help ELL students understand (e.g., simple sentences, repetition, use of gestures)
- Provide an environment of acceptance that supports and respects the home language by bringing the home language to settings (other than home) where child may spend part of the day
- Have print materials available in both the home language and English
- Substitute a couple of words into child's home language when telling a story from a book or an oral story (e.g., use the Tagalog word for alligator, buwaya, when telling a folktale from the Philippines)
- · Rephrase or expand child's speech



# DOMAIN FIVE

Communication, Language, and Literacy

Some Indicators for Children:

- Demonstrates understanding that there are languages other than his/her home language (e.g., identifies sentence spoken in home language in comparison to one spoken in English)
- Relies on non-verbal cues to communicate in English, but does not rely on non-verbal cues to communicate in home language
- Focuses on the meaning of words rather than grammar in acquiring spoken English language competency
- Follows linguistic rules of home language and constructs own rules for English
- Uses sentences in home language and begins to use single word or telegraphic speech in English to communicate
- Bilingual child adjusts language and communication form used according to person with whom he/she is speaking

# Some Strategies for Caregivers:

- Help child develop reasoning skills through use of home language
- Devise strategies that build a home-school collaboration to reinforce home language competency and promote learning English
- Sing songs that incorporate words from two languages (e.g., Pollito-Chicken, Galina-Hen)
- Identify and explain patterns in errors of spoken English to help child acquire language competency (Note: do not correct child but guide child by example)
- Model positive vocabulary learning strategies (e.g., reading cues from the context)
- Help English speaking children understand the second language learner's speech and vocabulary
- Establish a consistent daily routine that promotes sense of security

# 60 MONTHS TO KINDERGARTEN ENTRY

# Some Indicators for Children:

- Follows multi-step directions in home language and single-step directions in English
- Demonstrates understanding of words used in home language that are different from English
- Makes consistent grammatical errors in English (e.g., mans for men)
- Re-tells a simple story told in home language but may only be able to re-tell a few words from a story told in English
- Begins to understand that non-family adults and peers may not understand home language
- Chooses language (home or English) and/or non-verbal gestures to communicate according to audience, purpose, and setting

- Provide opportunities for child to acquire competency in home language and English
- Provide opportunities for child to practice communicating in English through natural and meaningful conversation
- Use books that have a lot of repetition or that are predictable
- Provide opportunities for child to share words from home language with other children
- Be supportive in situations of stress, exhaustion, or emotional strain when child uses "interlanguage" (i.e., neither home language nor English but 3rd language system based on both languages)
- Use home language alongside English in activities such as counting to ten, talking about the weather, reciting the alphabet, and saying names of colors
- Develop a plan for child's continued use of home language and acquisition of English



# References


- Alaska State Department of Education and Early Development (1995) Alaska content standards.
- Alaska State Department of Education and Early Development (2006) Alaska performance standards / Grade level expectations. Kindergarten – Grade 2.
- American Academy of Pediatrics, Committee on Public Education. DOI: 10.1542/peds.107.2.423 Children, Adolescents, and Television. Pediatrics 2001; 107; 423-426.
- American Academy of Pediatrics, Committee on Public Education. Media Violence. DOI: 10.1542/peds.108.5.1222 Children, Adolescents, and Television. Pediatrics 2001; 108; 1222-1226
- American Academy of Pediatrics. Developmental milestones. Excerpted from "Caring for Your Baby and Young Child: Birth to Age 5" (Bantam Books, 1999). Retrieved 6/10/04, from www. aap.org/.
- Bandura, A. (1977) Social learning theory. Englewood Cliffs, N.J.: Prentice Hall.
- Baydar, N., Brooks-Gunn, J., & Furstenberg, F. F. (1993). Early warning signs of functional illiteracy: Predictors in childhood and adolescence. Child Development, 64, 815-829.
- Ben-Hur, M. (Ed.) (1994) On Feuerstein's instrumental enrichment. Chicago: IRI.
- Berk, L. (2003) Child development. Boston, MA: Allyn & Bacon.
- Bloom, L. (1991) Language development from two to three. Cambridge, U.K.: Cambridge University Press.
- Brazelton, T. B. (1992) Touchpoints: Your child's emotional and behavioral development. A Merloyd Lawrence Book, Addison-Wesley Publishing Company.
- Brown, R. (1982) The role of peer groups in adolescents' adjustment to secondary school. In T.J. Berndt & G.W. Ladd (Eds.), Peer relationships in child development (pp. 188-216). New York: Wiley.
- Center on the Social and Emotional Foundations for Early Learning, A project funded by the Child Care and Head Start Bureaus in the U.S. Department of Health and Human Services. http://csefel.uiuc.edu/whatworks.html.
- Child Trends and the AAP Center for Child Health Research (2004) Early child development in social context. Pub #778.
- Costantino, M. (with St. Charles, J., Tepper, S., & Baird, E.) (1999) Reading and second language learners: Research report. Olympia, WA: Evergreen State College, Evergreen Center for Education Improvement.
- Council of Chief State School Officers, Early Childhood Education and Assessment, SCASS (CCSSO) (2003) Retrieved 8/27/04, from http://www.ccsso.org/projects/SCASS/projects/.
- David, J., (Ed.) (2005) Head Start Bulletin, English Language Learners Issue, No. 78.
- de Villiers & de Villiers, (1992) Language development. In. M.E. Lamb & M. H. Bornstein (Eds.) Developmental psychology: An advanced textbook. (3rd ed.) Hillsdale, NJ: Erlbaum.

- Ferreiro, E. (1990) Literacy development: Psychogenesis. In Y. Goodman (Ed.) How children construct literacy (pp. 12-25). Newark. DE: International Reading Association.
- Feuerstein, R., Klein, P. & Tannenbaum, A. (Eds.) (1991) Mediated learning experience. London: Freund.
- Feuerstein, Reuven, et al. (2003) Feuerstein's theory and applied systems: A reader.
- Fields, M., Groth, L., & Spangler, K. (2004) Let's begin reading right: A developmental approach to emergent literacy. Upper Saddle River N.J.: Prentice Hall.
- Fillmore, L.W., & Snow, C.E. (2000) What teachers need to know about language. Washington, DC: Center for Applied Linguistics (Opinion Paper).
- Folse, K. S. (2004) Vocabulary myths: Applying second language research to classroom teaching. Ann Arbor: The University of Michigan Press.
- Fraiberg, S. (1968) Parallel and divergent patterns in blind and sighted infants, Psychoanalytic study of the Child, 23, 264-300.
- Francis, D.J., Shaywitz, S.E., Stuebing, K.K., Fletcher, J.M., & Shaywitz, B.A. (1996) Developmental lag vs. deficit models of reading disability: A longitudinal individual growth curves analysis. Journal of Educational Psychology, 1, 3-17.
- Freeman, D.E., Freeman, Y.S., (2004) Essential linguistics, what you need to know to teach reading, ESL, spelling, phonics, and grammar. Heinemann, Portsmouth, NH.
- Hainer, E.V., Fagan, F., Bratt, T., Baker, R., & Arnold, N. (1999) Learning styles and skills in the ESL classroom: An approach to lesson planning.
- Harter, S. (1982) Developmental perspectives on the self-system. In P. Mussen (Ed.), Handbook of child psychology: Social and personality development. (Vol. 4, pp. 275-385).
- Hetherington, M. & Parke, R. (1999) Child psychology: A contemporary viewpoint. Boston, MA: McGraw-Hill College.
- Holdaway, D. (1979) The foundations of literacy. New York: Ashton Scholastic.
- Hymes, D. (1972) Models of interaction of language and social life. In J. Gumper & D. Hymes (Eds.), Directions in sociolinguistics. New York: Holt, Rinehart and Winston.
- Izard, C.E. (2002) "Emotion knowledge and emotion utilization facilitate school readiness." Social policy report: Giving child and youth development knowledge away. Volume XVI, Number 3, Society for Research in Child Development.
- Kamii, C., Yasuhiko, K., Ozaki., & Nagahiro, M. (2002) Young children's representation of group objects: The relationship between abstraction and representation. The Journal for Research in Mathematics Education.
- Kagan, S.L., Moore, E., & Bradekamp, S. (Eds.) (1995) Reconsidering children's early development and learning: Toward common views and vocabulary. Report of National Education Goals Panel, Goal 1 Technical Planning Group. Washington D.C.: U.S. Government Printing Office.

# References

- Kansas State Department of Education (2004) Kansas curricular standards for English to speakers of other languages. Retrieved 4/10/05 from www.greenbush.org/Title3/Kansas-ESOL-standards.pdf.
- Kopp, C. B. (2002) "School readiness and regulatory processes." Social policy report: Giving child and youth development knowledge away. Volume XVI, Number 3, Society for Research in Child Development.
- Kozulin, A. (Ed.) (1997) The Ontogeny of cognitive modifiability - Applied aspects of mediated learning experience and instrumental enrichment.
- Kozulin, A. & Rand, Y. (Eds.) (2000) Experience of mediated learning: An impact of Feuerstein's theory in psychology and education. Elsevier Science.
- Kozulin, A. (2001) Psychological tools: A sociocultural approach to education. Harvard University Press.
- Ladd, G.W., & Price, J.M. (1986) Predicting children's social and school adjustment following the transition from preschool to kindergarten. Child Development, 58 1168-1189.
- Lebeer, J. (Ed.) (2003) Project INSIDE. How to activate cognitive development of children at risk of developmental or learning problems inside the educational system. (M.Roth, I.Szamoskozi, A.Hansen, S.Buckley et al). Southsea (UK): Down Syndrome Educational Trust.
- Mallory, B. L., & New, R. S. (Eds.) (1994) Diversity and developmentally appropriate practices: Challenges for early childhood education. New York: Teachers College Press.
- Meisels, S.J, Marsden, D.B., & Stetson, C. (2000) Winning ways to learn: Ages 3, 4 & 5: 600 great ideas. New York, NY: Goddard
- Meisels, S.J, Marsden, D.B., & Stetson, C. (2000) Winning ways to learn: Ages 6, 7 & 8: 600 great ideas. New York, NY: Goddard Press Inc.
- Meisels, S.J. (1999) Assessing readiness. In R.C. Pianta & M.J. Cox (Eds.), The transition to kindergarten. Baltimore, MD: Paul H. Brooks.
- National Association for the Education of Young Children (1997) Developmentally appropriate practice in early childhood programs. Washington, D.C. NAEYC.
- National Research Council and Institute of Medicine (2000) From neurons to neighborhoods: The science of early childhood development. Committee on Integrating the Science of Early Childhood Development. JP Shonkoff and DH Phillips, eds. Board on Children, Youth, and Families, Commission on Behavioral and Social Sciences and Education. Washington, DC: National Academy Press.
- Poest, C.A., Williams, J.R., Witt, D.D., & Atwood, M.E. (1990, July) Challenge me to move: Large muscle development in young children. Young Children, 45, 4-10.
- Raver, C. C. (2002) "Emotions matter: Making the case for the role of young children's emotional development for early school readiness." Social policy report: Giving child and youth development knowledge away. Volume XVI, Number 3, Society for Research in Child Development.

- Sattler, J.M. (1992) Assessment of children (3rd edition). San Diego, CA: Jerome M. Sattler, Inc.
- Scollon, R. (1976) Conversations with a one-year-old, A case study for the developmental foundation of syntax. University of Hawaii Press, Honolulu, HI.
- Seefeldt, V. (1980) Physical fitness guidelines for preschool children. In Proceedings of the National Conference on Physical Fitness and Sports for All (pp.5-19). Washington, DC: President's Council on Physical Fitness and Sports.
- Seok-Hoon Seng, A., Kwee-Hoon Pou, L., Oon-Seng Tan (Eds.) (2003) Mediated learning experience with children: Applications across contexts. Singapore: McGraw-Hill Education Asia.
- Shonkoff, J.P. (1992) Physical health and the concept of school readiness. Manuscript prepared for Goal 1 Resources Group on School Readiness for the National Education Goals Panel.
- Snow, C.E., Burns, M.S., & Griffin, P. (Eds.) (1998) Preventing reading difficulties in young children. Washington, DC: National Academy Press.
- Tabors, P. (1997) One child, two languages: A guide for preschool educators of children learning English as a second language. Baltimore, MD: Paul H. Brookes Publishing Co.
- Tabors, P.O., & Snow, C.E. (2001) Young bilingual children and early literacy development. In S.B. Neuman & D.K. Dickinson (eds.) Handbook of early literacy.
- Thomas, A. & Chess, S. (1986) The New York longitudinal study: From infancy to early adult life. In R. Plomin and J. Dunn (Eds.), The study of temperament: Changes, continuities and challenges (pp. 39-52). Hillsdale, NY: Lawrence Erlbaum.
- Trawick-Smith, J. (2000) Early childhood development: A multicultural perspective. 3rd Ed., Pearson Education, Inc., Upper Saddle River, New Jersey.
- Washington State Early Learning and Development Benchmarks (2005) A Guide to young children's learning and development: From birth to kindergarten entry.
- Washington State Office of Superintendent of Public Instruction (2000) A Framework for achieving the essential academic learning requirements in reading writing communication (Birth to 5 years). Retrieved 12/10/05, from http://earlyliteracy. psesd.org/frameworks/pdfs/birth-to-5.pdf.
- Washington State Office of Superintendent of Public Instruction. Reading: K-10 grade level expectations: A new level of specificity; Washington State's essential academic learning requirements.
- Washington State Office of Superintendent of Public Instruction. Mathematics: K-10 grade level expectations: A new level of specificity; Washington State's essential academic learning requirements.
- Whitehurst, G. J., & Lonigan, C. J. (1998) Child development and emergent literacy. Child Development, 69, 848-872.







For copies of this publication, contact the Department of Education and Early Development

801 W. Tenth Street, Suite 200 • P0 Box 110500 Juneau, AK 99811-0500

907-465-2800

For more information on the topics covered in this publication, please contact the

Head Start Collaboration Director

Department of Education and Early Development

801 West Tenth Street, Suite 200 • P0 Box 11050500 Juneau, AK 99811-0500

907-465-4862

This publication was released by the Department of Education & Early Development and the Department of Health & Social Services. This publication was printed in Juneau, Alaska at a cost of \$10.97 per copy. It was supported by a federal grant in order to provide a resource for those who guide the development and learning of young children. It is also available online at www.eed.state.ak.us/pubnstats.html and hss.state.ak.us/dpa/programs/ccare. Alaska Statute 44.99.210